SET LIVING CITY BY LAUFEN

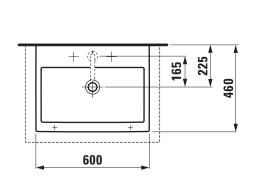
Washbasin undersurface ground with and without electronic faucet control 81743.4

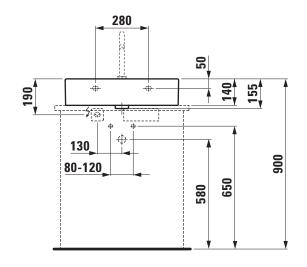


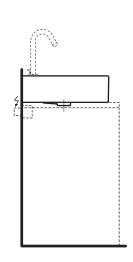
TECHNICAL DATA	
Order no.	81743.4
Certified to	EN 32
Dimensions	600 x 460 mm
Inside dimensions	
of the basin	550 x 295 mm
Specification	Always to be fixed to the wall.
	Undersurface ground
	Charge 104 – 1 centre tap hole
Special specification	Charge 108 – 3 tap holes
	Charge 109 – without tap hole
	Charge 111 - 1 tap hole, without overflow
	Charge 112 - without tap holes, without overflow
	Charge 136 – 3 tap holes, distance 8 inches
	Charge 160 - 1 centre tap hole, with electronic
	faucet control, mains 230V
	Charge 166 - 1 centre tap hole, with electronic
	faucet control, concealed power supply 230V
	Charge 161 - 1 centre tap hole, with electronic
	faucet control, battery (4x 1.5 V)

Weight	18,6 kg
Accessories incl.	Charge 160/166, 161 - Sensor, faucet,
	electronic box with all mounting accessories
Mounting acc. incl.	Template, order no. 89787.5
Mounting acc. excl.	Mounting set M10 x 140 mm, order no. 89988.2
Colours	see colour table

TECHNICAL DRAWINGS / S 1 : 20







LAUFEN