



M19A/M19A-FIL/M19A-I White finish

Black finish

HAND DRYERS

M19AC/M19AC-FIL/M19AC-I **Bright finish**

M19ACS/M19ACS-FIL/M19ACS-I Satin finish

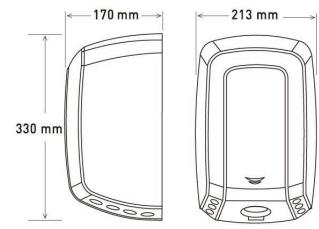
General description

- Sensor operated high-speed hand dryer with freemaintenance brushless motor, ensuring long lifespan, being ideal for an intensive usage.
- With a compact and very robust design, this hand dryer is energetically very efficient and sustainable, providing great energy savings and ultra-fast hand drying. Strongly recommended for high traffic places.
- Universal voltage accepts 100-120 / 220-240 VAC input.
- It has an adjustable power motor that regulates energy consumption (between 250 and 1,100W) and provides a maximum air output speed of 340 km/h that dries your hands between 8 and 15 seconds.
- Machflow Plus can incorporate, optionally, a HEPA filter media that filters the solid particles in suspension (pollen, dust mites, tobacco smoke, etc.) significantly improving air quality.
- As a complement to the HEPA filter medium, and also optionally, the Machflow Plus can incorporate an ionizer ("Ion Hygienic" technology) that cleans and purifies the air through the emission of anions, eliminating most of the germs and particles transported through the air, helping it to be purer and healthier.
- Optionally, it is also possible to incorporate a quick assembly / disassembly kit for the machine ("Plug-in" kit code KTP009) that allows you to install and uninstall the hand dryer easily, quickly and safely, making maintenance much more efficient and reducing your costs at the same time.
- New air concentrator nozzle which helps to channel better the airflow on the hands. Instead of blowing air all over the hands, it focuses the airflow for a more targeted drying. The narrower opening of the concentrator gives the airflow greater pressure on exit, boosting its speed and thus, making the hand drying process much more efficient. Only available in models with ionizer "Ion Hygienic".
- It has an odor neutralizer, code RCPOM14 that aromatizes and deodorizes the environment thanks to its soft fragrance (optional).
- Machflow Plus is equipped with an automatic safety disconnection system that switches it off automatically after 30 seconds of continuous use.
- It is supplied as standard with all the elements to fix it to a brick wall.

Frequency 50/60Hz **Electrical Isolation** Class I **Total power** 250 - 1,100W Consumption 1.3 – 4.8A Motor power 900W 17,600 - 27,600 Rpm Heating element power 200W or 0W (ON/OFF switch) Dimensions 330x213x170 mm Weight 5.5Kg **Cover thickness** 1.5mm **Drying time** 8-15sec **Effective airflow** 101 - 177 m3/h (1,680 - 2,950 l/min) 220 - 340Km/h Air velocity Air temperature (10 cm 42°C

distance/23ºC) Sound pressure (*) (at 2m) 67 – 74dBA IP23 Protection rating

Dimensions

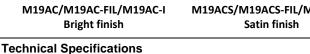


Dimensions: ± 4%



M19AB/M19AB-FIL/M19AB-I

Voltage



100 - 120V/220 - 240V

Components and materials

- COVER: made of one piece without welding of steel (M19A... and M19AB...) or AISI 304 stainless steel (M19AC... and M19ACS...), 1.5 mm thick.
- BASE PLATE: made of PA6V0 fire resistant plastic. It incorporates 4 silent-blocks to cushion mechanical vibrations.
- **INTERIOR SET:** made of PA6V0 fire resistant plastic.
- **MOTOR:** extremely durable high-speed Class F brushless motor, maintenance free, with adjustable power, allowing electricity consumption and sound pressure to be regulated.
- HEATING ELEMENT: minimum waved wire NiCr heating element of 400W, mounted on a mica frame that incorporates a self-resetable thermal cut-off which disconnects the whole appliance. The heating element can be disconnected by means of a ON/OFF switch.
- HANDS DETECTION SYSTEM: contactless self-adjusting infrared hand detection sensor, which assures the ideal sensor range for the
 specific location will be set automatically. After to power the source connection, it must wait 10 seconds in order to allow the system to
 set the ideal sensor distance range. It has an automatic disconnection system after 30" of continuous use.
- HEPA FILTER MEDIUM: which filters the solid particles in suspension (pollen, dust mites, tobacco smoke, etc.) significantly improving air quality (optional).
- IONIZER: cleans and purifies the air through negative ions (anions) that remove microscopic particles from the air and make it healthier (optional).
- ODOR NEUTRALIZER: aromatizes and deodorizes the environment through its soft fragrance (optional).

Codes

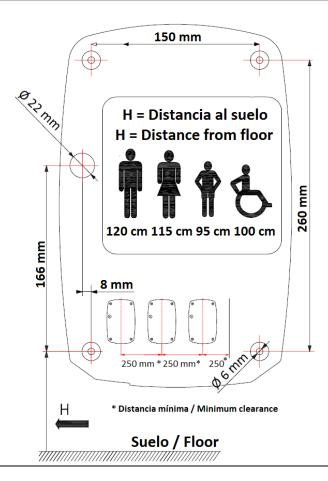
| | | HAND DRYER CODES | | |
|-----------------|--------------|--|-----------------------|------------------------------------|
| Cover material | Cover finish | Neither HEPA filter medium nor lonizer | HEPA filter medium | HEPA filter medium + Ionizer |
| Steel | White | M19A | M19A-FIL | M19A-I |
| Steel | Black | M19AB | M19AB-FIL | M19AB-I |
| Stainless steel | Bright | M19AC | M19AC-FIL | M19AC-I |
| Stainless steel | Satin | M19ACS | M19ACS-FIL | M19ACS-I |

OPERATION

Place the hands under the air outflow valve. The dryer will start automatically, and go on with no interruption as long as the hands are kept in the detection range of the sensor. The appliance will stop 2 seconds after the hands are removed from the airflow or 30 seconds after continuous working.

MOUNTING

RECOMMENDED HEIGHTS DISTANCE FROM THE FLOOR



PLUG-IN SYSTEM

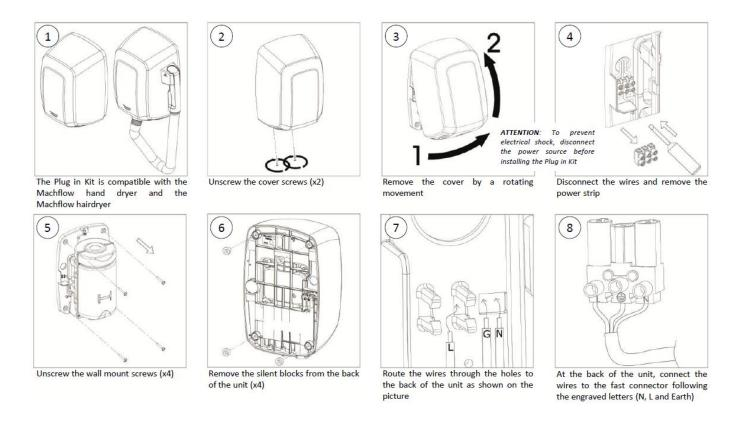
The Machflow® Plug-in technology is an easy, practical, fast and secure system to install and uninstall a hand dryer, making maintenance much more efficient and reducing at the same time its costs.

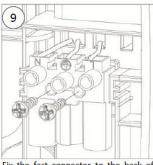


With the Machflow® Plug-in technology a hand dryer can be installed in a few steps and it can be replaced in less than 10 seconds thanks to its SMED (Single-Minute Exchange of Die) system. Furthermore its maintenance can be carried out better at the maintenance workshop and it is totally secure against electric shocks. All of these benefits allow you to reduce the maintenance costs.

This fast install/uninstall technology to the wall is optional and it is carried out by means of a special kit code: KTP009.

Installation of the dryer with this system is as follows:

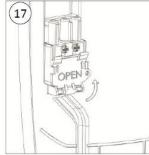




Fix the fast connector to the back of the unit using 2 screws



Route the wires through the Plug-in base as shown on the picture



Close the security cover

Your Plug-in base is now ready to be used with a Plug-in dryer



Close the dryer cover



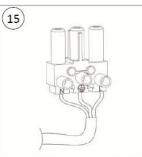
Screw the Plug-in base to the wall(x4)



Mount the dryer over the Plug-in base with a from top to down movement



Screw the cover fixing screws (x2) Your dryer is now ready to be used on a Plug-in base




Connect the wires to the fast connector following the engraved



Screw the safety screw

Your dryer is ready to be used



Same wall holes may be used for the Plug-in installation



Fix the fast connector to the Plug-in base using 2 screws



Mediclinics, S.A., reserves the right to make changes and/or modifications to the products and their specifications without prior notice. Review: 12-20 © mediclinics S.A.

