

Iron Plains® Round

Drop-In/Under-Mount Bathroom Sink K-20211

Features

- Small round basin.
- Overflow drain.

Material

• KOHLER[®] enameled cast iron.

Installation

- No faucet holes; requires wall-or counter-mount faucet.
- Drop-in or undermount.

Recommended Products/Accessories

K-23726 Drain treatment K-23725 Cast iron cleaner

Included Components

Additional Components: 1193643 Basin clamps





Codes/Standards ASME A112.19.1/CSA B45.2 ADA ICC/ANSI A117.1 CSA B651 OBC

Lifetime Limited Warranty for KOHLER[®] Cast Iron Components

See website for detailed warranty information.

Available Colors/Finishes

Color tiles intended for reference only.

Color	Code	Description
	0	White
	FF	Sea Salt™
	96	Biscuit
	NY	Dune
	K4	Cashmere
	FT	Basalt
	KA	Black 'n Tan
	7	Black Black™
	GRL	Grey Lavender
	DGB	Indigo Blue
	PLM	Black Plum

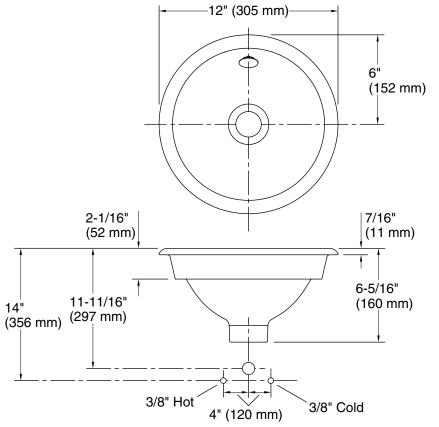


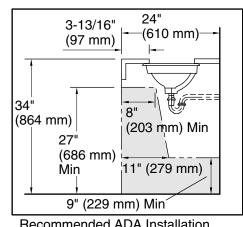
KOHLER

Iron Plains[®] Round

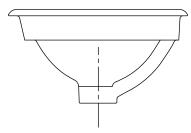
Drop-In/Under-Mount Bathroom Sink

K-20211





Recommended ADA Installation



Technical Information

All product dimensions are nominal.

Installation:	Drop-in, Under-mount
Bowl area:	Length: 10-13/16" (275 mm)
	Width: 10-13/16" (275 mm)
	Bowl depth: 4-1/2" (115 mm)
	Water depth: 3-1/16" (77 mm)
Drain hole:	1-3/4" (44 mm)
Template:	1319047-7, required, included

Notes

Install this product according to the installation instructions.

Countertop manufacturer or cutter must use the cut-out template provided with the product, or a current one provided by Kohler Co. (call 1-800-43-FOCUS). Kohler Co. is not responsible for cut-out errors when the incorrect cut-out template is used.

ADA, OBC, CSA B651 compliant when installed to the specific requirements of these regulations.

