

# Components™

12" grab bar **K-25159** 

### **Features**

- 12" (305 mm) bar.
- Provides minimum 300 lb. load capacity.
- Coordinates with other products in the Components collection.

### Material

- Premium metal construction for durability and reliability.
- KOHLER finishes resist corrosion and tarnishing.

### Installation

Installation hardware and template included.

### **Recommended Products/Accessories**

K-23729 Stainless steel cleaner



ADA

### Codes/Standards

ADA

ICC/ANSI A117.1

# KOHLER® Faucet Lifetime Limited Warranty

See website for detailed warranty information.

### **Available Colors/Finishes**

Color tiles intended for reference only.

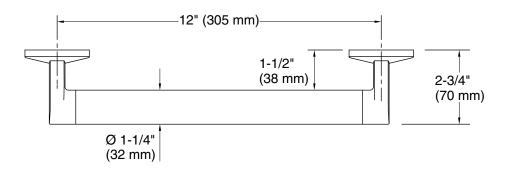
Color	Code	Description
	CP	Polished Chrome
	BN	Vibrant® Brushed Nicke
	BL	Matte Black




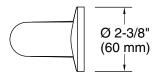


## **Components**<sup>™</sup>

12" grab bar **K-25159** 







## **Technical Information**

All product dimensions are nominal. Installation Type: Wall-mount

Material: Zinc, Stainless Steel

#### **Notes**

Install this product according to the installation instructions.

WARNING: Risk of personal injury. The wall plates on the grab bar must be mounted to a brace between the wall studs. This will ensure that the weight of the user is adequately supported.

ADA compliant when installed to the specific requirements of these regulations.

