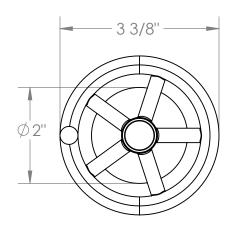
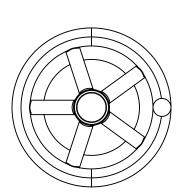
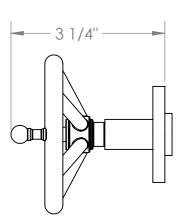
## 31-WTR2-BKA.1

Wall Mounted 2-Valve Shower Trim Requires SS-506 Valve Includes Alignment Kit









Meets the applicable requirements of ASME A112.18.1-2005/CSA B125.1-05, entitled "Plumbing Supply Fittings"

## WATERMYRK DESIGNS 8/16/2019