

Mariposa® 5' Bath K-1242-W1

Features

- Bask® heated surface creates spa-like relaxation with soothing warmth on your back, shoulders, and neck.
- Three heat settings allow you to customize the surface temperature.
- Hourglass shape adds style and elegance to your bathroom.
- Textured bottom surface.

Material

Acrylic.

Installation

- Reversible drain.
- Drop-in.

Recommended Products/Accessories

K-1278 Removable Apron

K-1491 Bath/Whirlpool Pillow

K-7161-AF 1-1/2" adjustable pop-up drain above- or through-floor

K-24916 Wireless Music Kit

K-37380 30" Rough-in Cable Bath Drain

K-37383 Rough-in cable bath drain, PVC, 30" cable with tubing

K-37386 rough-in cable drain, PVC, 30" cable

K-23726 Drain treatment

K-23732 Tub & shower cleaner



Codes/Standards

CSA B45.5/IAPMO Z124 ASTM E162 ASTM E662 UL 1795 CSA C22.2 No. 218.2

KOHLER® Plastic Baths and Receptors Lifetime Limited Warranty KOHLER® Hydrotherapy Components Five-Year Limited Warranty

See website for detailed warranty information.

Available Colors/Finishes

Color tiles intended for reference only.

Color	Code	Description
	0	White
	96	Biscuit
	47	Almond
	NY	Dune
	G9	Sandbar



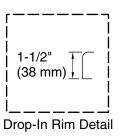


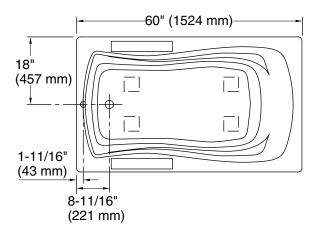
Mariposa®

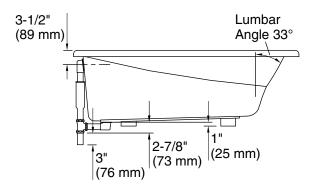
5' Bath **K-1242-W1**

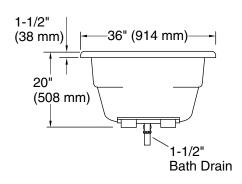
No change in measurements if connected with drain illustrated. (K-7161-AF)

Recommended Faucet Location









Required Electrical Service

One circuit required, protected with Class A Ground-Fault Circuit-Interrupter (GFCI). Outside North America, this device may be known as a Residual Current Device (RCD).

Heated Surface: 120 V, 15 A

Technical Information

All product dimensions are nominal.

Installation: Drop-in Drain location: End

Basin area, bottom: 46" x 24" (1168 mm x 610 mm) Basin area, top: 54" x 27" (1372 mm x 686 mm)

Weight: 62 lbs (28.1 kg)

Minimum floor load: 41 lbs/ft² (200.2 kg/m²)

Water depth: 14" (356 mm)
Water capacity: 63 gal (238.5 L)

Cutout: Drop-in, 58" x 34" (1473 mm x 864 mm)
Electrical component Heated Surface: 120 V, 0.5 A, 50/60 Hz,

rating: 65 W Minimum flat for door: 2" (50 mm)

Notes

Measure your actual product for rough-in details. Install this product according to the installation instructions.

The hot water supply should be 70% of the capacity of the bath or greater. Installations will vary.

If installing a rim-mount faucet, make sure there is no interference above or below the deck before drilling any holes.



For the most current Specification Sheet, go to www.kohler.com. 5-6-2020 08:12 - US/CA

