

# **STR500**

02-00107-01-en

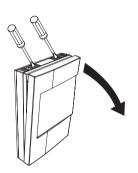
Wall Module

Installation Instruction

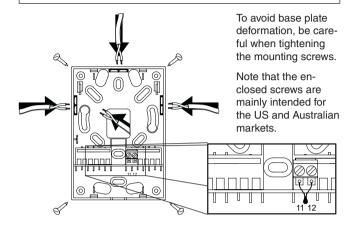
### ATTACHING/REMOVING THE FRONT

The front is attached to the base-plate using four clamps, two at the top of the front panel and two at the bottom.

When removing the front-panel use a screwdriver (or similar) and push gently to unhook the clamps at the top and bottom of the front panel.

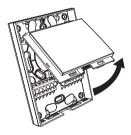


## **MOUNTING, CABLES**

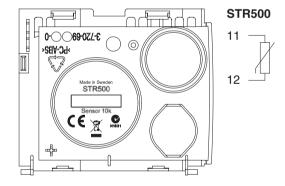


### REMOVING THE CORE

The core panel is attached to the base-plate using two hinges. Remove the core panel by pushing the bottom of the core panel upwards, then unhinging the core panel from the base-plate.



### CONNECTING



02-00107-01-en, Sep 2010 1 (2)