

# Stargaze® Freestanding Bath K-6366-W1

#### **Features**

- Bask® heated surface creates spa-like relaxation with soothing warmth on your back, shoulders, and neck.
- Three heat settings allow you to customize the surface temperature.
- Freestanding design creates a striking focal point in your bathing area
- 17-inch depth offers a deep soaking experience.
- Sloped lumbar support on both ends.
- Textured bottom surface.
- Wide deck along one side simplifies installation and provides support for getting in and out of bath.
- Center drain.
- Straight shroud.

#### Material

Acrylic.

#### Installation

Freestanding.

#### **Recommended Products/Accessories**

K-7265 Brass toe tap bath drain K-24916 Wireless Music Kit K-37385 rough-in cable drain, PVC, 45" cable K-37382 45" Rough-in Cable Bath Drain K-23726 Drain treatment K-23732 Tub & shower cleaner



#### Codes/Standards

CSA B45.5/IAPMO Z124 ASTM E162 ASTM E662 UL 1795 CSA C22.2 No. 218.2

KOHLER® Plastic Baths and Receptors Lifetime Limited Warranty KOHLER® Hydrotherapy Components Five-Year Limited Warranty

See website for detailed warranty information.

#### Available Colors/Finishes

Color tiles intended for reference only.

Color	Code	Description
	0	White
	96	Biscuit

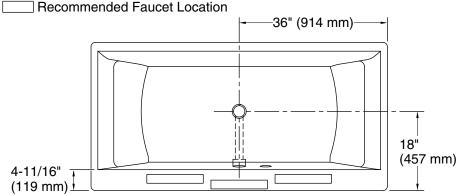


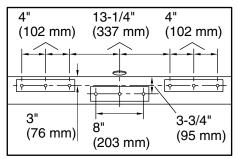


### **Stargaze®**

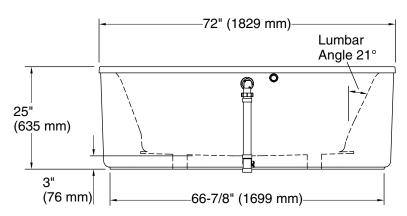
## Freestanding Bath K-6366-W1

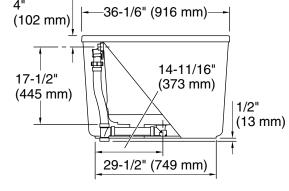
No change in measurements if connected with drain illustrated. (K-37386)





Recommended Faucet Hole Location





#### **Required Electrical Service**

One circuit required, protected with Class A Ground-Fault Circuit-Interrupter (GFCI). Outside North America, this device may be known as a Residual Current Device (RCD).

Heated Surface: 120 V, 15 A, 60 Hz

#### **Technical Information**

All product dimensions are nominal. Installation: Freestanding

Drain location: Center

Basin area, bottom: 50-11/16" x 24-7/8" (1288 mm x 631 mm)
Basin area, top: 69" x 28-7/8" (1753 mm x 734 mm)

Weight: 165 lbs (74.8 kg)

Minimum floor load: 48.8 lbs/ft<sup>2</sup> (238.3 kg/m<sup>2</sup>)

Water depth: 17" (432 mm)
Water capacity: 90 gal (340.7 L)

Template: Footprint, 1245664, required, included Electrical component Heated Surface: 120 V, 1.1 A, 50/60 Hz,

rating: 65 W

#### **Notes**

Measure your actual product for rough-in details. Install this product according to the installation instructions.

The hot water supply should be 70% of the capacity of the bath or greater. Installations will vary.

If installing a rim-mount faucet, make sure there is no interference above or below the deck before drilling any holes.

