

Sunward®

5.5' Bath K-6346

Features

- Oval shape creates a graceful and spacious bathing experience.
- Molded lumbar support and armrests offer extra comfort while bathing.
- Textured bottom surface.
- End drain.

Material

Acrylic.

Installation

- Drop-in.
- Smooth backside for easy handling and mounting of drain and



K-24916 Wireless Music Kit K-738 Under-Mount Install Kit - K-6346/K-6347 K-23726 Drain treatment K-23732 Tub & shower cleaner



Codes/Standards CSA B45.5/IAPMO Z124

KOHLER® Plastic Baths and Receptors Lifetime Limited Warranty

See website for detailed warranty information.

Available Colors/Finishes

Color tiles intended for reference only.

Color	Code	Description
	0	White
	96	Biscuit
	47	Almond



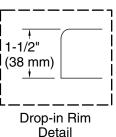


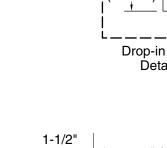
Sunward®

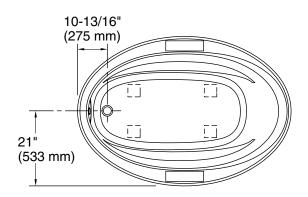
5.5' Bath **K-6346**

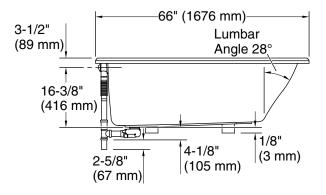
No change in measurements if connected with drain illustrated. (K-37382)

Recommended Faucet Location









Technical Information

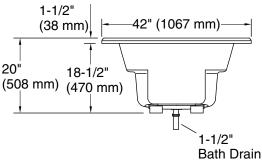
All product dimensions are nominal.

Installation: Drop-in Drain location: End

Basin area, bottom: 48-5/8" x 24-1/2" (1235 mm x 622 mm)
Basin area, top: 60" x 32-3/16" (1523 mm x 818 mm)

Minimum floor load: 34 lbs/ft² (166 kg/m²) Water depth: 14-5/16" (364 mm) Water capacity: 70 gal (265 L)

Template: Drop-in, 1233384-7, not required, included



Notes

Measure your actual product for rough-in details. Install this product according to the installation instructions.

The hot water supply should be 70% of the capacity of the bath or greater. Installations will vary.

Kit is required for under-mount installations (sold separately).

If installing a rim-mount faucet, make sure there is no interference above or below the deck before drilling any holes.

