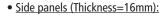


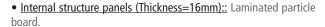
NOJA 1 drawer + 1 space - 600 / 800 / 1000 / 1200 (2x600)

MATERIALS

- Front panels (Thickness=16mm):
- Gloss White: Laminated particle board lacquered with UV high gloss polyester paint.
- Matte gray, Eternity oak, Caledonia oak: Laminated particle board.



- Gloss White:: Laminated particle board lacquered with UV high gloss polyester paint.
- Matte gray, Eternity oak, Caledonia oak: Laminated particle board.



- <u>Drawer:</u> Wooden drawer with concealed partial extraction runner with soft closing and height adjustment. Maximum load capacity.
 Kg.
- * All the panels used in the manufacture of this unit are classed as E-1 grade with low level of formaldehyde content.



Exterior finishes







0.11

Interior finishes



Nude

METAL FITTINGS

• <u>Cabinet hangers:</u> Highly resistant hanger with two separate adjustments certified under DIN 68840 (equivalent to 130 Kg end loading capacity per piece).

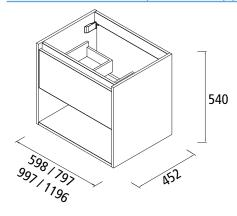
Vanity dimensions and package weight

	600	800	1000
Length (mm)	645	845	1045
Depth (mm)	500		
Height (mm)	620		
Net weight Kg.	16,9	20,2	23,5
Gross mass Kg.	18,9	22,4	26,2

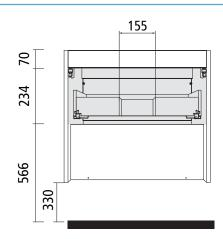
Wash basins available

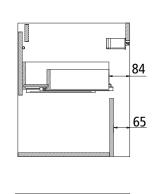
- 600 / 800 / 1000: Iberia - 1200: Iberia double

Unit dimensions and Free space for water pipe



The 1196 model is made of 2 units of 598





^{*}Trim varies according to design: PVC, ABS. (edged with PUR glue)