



Sink Big Bowl 1511 00x

Sinks

Code: 1511 00x

Code: 1511 001 DX (Waste fitting on the left) Code: 1511 002 SX (Waste fitting on the right)



DETAILS

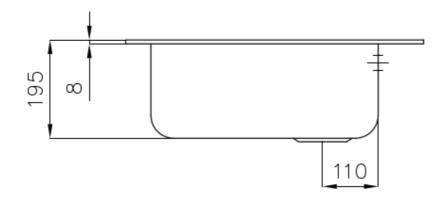
Finish	Foster brushed
Material	AISI 304 stainless steel
Texture	Foster brushed
Base	60 cm
Edge/Installation Type	Standard (8 mm Edge)
Dimensions	590x500 mm
Standard fittings	Fixing hooks, gasket, drain, overflow and siphon, boxed packing
Mixer holes	1 standard hole - 2nd hole on request
Built-in hole	570x480 mm

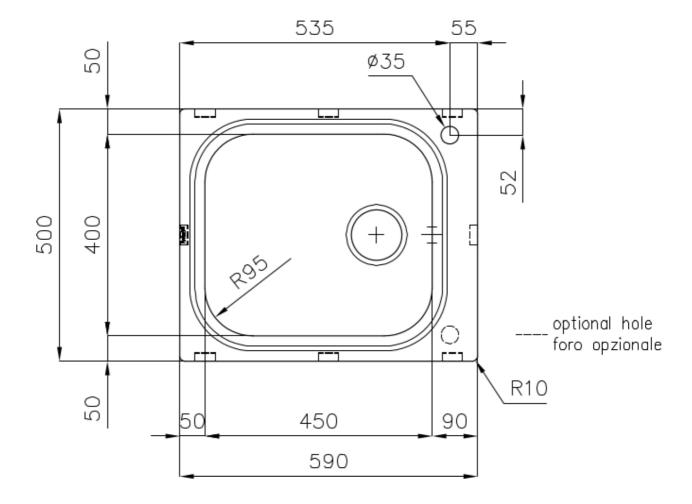


Drainer	No
Width	59 cm
Bowl dimension	450x400mm
Number of bowls	1 bowl
Waste fitting	3,5" drain
FEATURES	
2nd/3rd hole availaible	The sink can be customized with the execution on request of additional holes, usable for double-hole mixers, for remote controlled drains or for the installation of soap dispensers. The positions are marked on the drawings with dotted line holes.
Added value	Foster uses steel thicknesses higher than those used on average by other manufacturers. This is how, thanks to our long experience, we know how to make sinks of superior quality and with a better resistance to aging.
Basket 3,5" waste fitting	The drain is equipped with a large 3.5" drain, with the practical basket cap that prevents the discharge of solid parts. The 3.5 "drain allows the use of the Foster waste-disposer, compatible with all models.



TECHNICAL DATA







OPTIONAL ACCESSORIES



Cestello inox 8612 000



Glass chopping board 8631 300



HPDE Chopping board 8657 001



Iroko-wood chopping board 8655 000



Stainless steel plate rack 8100 301

RECOMMENDED PAIRINGS



Mixer Tap Delta 8441 000

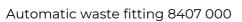


Mixer Tap Luisa 8482 000



OPTIONAL AUTOMATIC WASTE FITTINGS







Automatic waste fitting 8407 100



LIRA automatic waste fitting 8407 102



LIRA automatic waste fitting 8407 103