



# 60" x 32" Heated BubbleMassage™ air bath, alcove K-1357-GHRA

### **Features**

- 120 airjets release thousands of heated bubbles that surround and support the body in a warm massage.
- Variable-speed blower lets you adjust massage intensity to 18 levels.
- Built-in heater.
- Automatic and manual purge cycles remove residual water from air channels after use.
- 60-minute automatic shutoff timer.
- Integral apron with removable access panel.
- Molded lumbar support and armrests offer extra comfort while bathing.
- Keypad control.
- Textured bottom surface.

### Material

Acrylic.

## Technology

Heated BubbleMassage™ technology warms and humidifies air before it enters the bath.

### Installation

- Alcove.
- Integral flange.
- Right drain.

## **Recommended Products/Accessories**

K-1446 Remote Installation Kit

K-7161-AF 1-1/2" adjustable pop-up drain above- or through-floor

K-24916 Wireless Music Kit

K-37380 30" Rough-in Cable Bath Drain

K-37383 Rough-in cable bath drain, PVC, 30" cable with tubing

K-1491 Bath/Whirlpool Pillow

K-1601 Bath/Whirlpool Footstop

K-7213 27" Cable Bath Drain

K-7214 27" Cable Bath Drain

K-7259 Clearflo Bath Drain

K-9497 2-1/2" Keypad Trim

K-702200-G54 Frameless Sliding Bath Door

K-702200-L Frameless Sliding Bath Door

K-702204-G54 Frameless Sliding Bath Door

K-702204-L Frameless Sliding Bath Door

K-702205-L Frameless Sliding Bath Door



### Codes/Standards

ASME A112.19.7/CSA B45.10 CSA B45.5/IAPMO Z124 ASTM E162 ASTM E662 UL 1795 CSA C22.2 No. 218.2

# KOHLER® Hydrotherapy Components Five-Year Limited Warranty KOHLER® Plastic Baths and Receptors Lifetime Limited Warranty

See website for detailed warranty information.

### **Available Colors/Finishes**

Color tiles intended for reference only.

Color	Code	Description
	0	White
	96	Biscuit
	NY	Dune

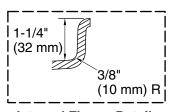


# **Devonshire®**

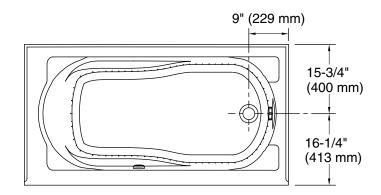


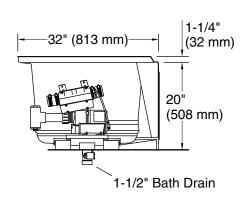
# 60" x 32" Heated BubbleMassage™ air bath, alcove K-1357-GHRA

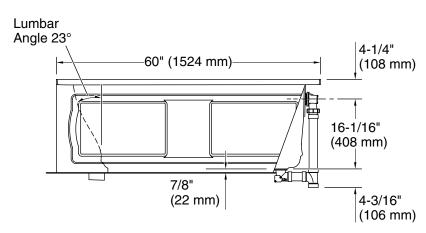
No change in measurements if connected with drain illustrated. (K-7213)



**Integral Flange Detail** 







## **Required Electrical Service**

Two dedicated circuits required, protected with Class A Ground-Fault Circuit-Interrupter (GFCI). Outside North America. this device may be known as a Residual Current Device (RCD).

120 V, 15 A, 60 Hz Blower: Air bath: 120 V, 15 A, 60 Hz

### **Technical Information**

All product dimensions are nominal.

Installation: Three-wall alcove

Right Drain location:

42" x 20" (1067 mm x 508 mm) Basin area, bottom: Basin area, top: 51" x 24" (1295 mm x 610 mm)

Weight: 139.5 lbs (63.3 kg) Minimum floor load: 47 lbs/ft2 (229.5 kg/m2) 14-1/2" (368 mm) Water depth: Water capacity: 60 gal (227.1 L)

Electrical component Blower: 120 V, 10 A, 60 Hz Air bath: 120 V, 5 A, 60 Hz

Minimum flat for door: 2-1/2" (64 mm)

#### **Notes**

Measure your actual product for rough-in details. Install this product according to the installation instructions.

The hot water supply should be 70% of the capacity of the bath or greater. Installations will vary.

