### Sink Serie 35 - 3137 850

Sinks

Code: 3137 850





### DETAILS

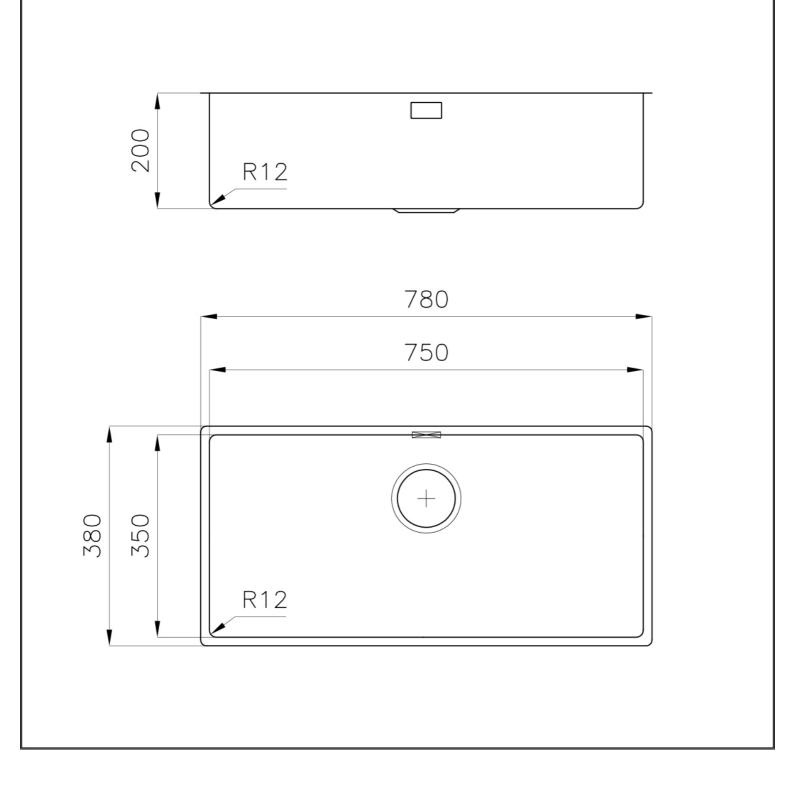
Material	AISI 304 stainless steel
Texture	Foster brushed
Base	80 cm
Edge/Installation Type	Undermount
Dimensions	780x380 mm
Standard fittings	Fixing hooks, gasket, drain, overflow and siphon, boxed packing
Mixer holes	No standard holes
Built-in hole	View technical data sheet (for all Flush-mount / Top-mount models and Under-mount models)
Drainer	No

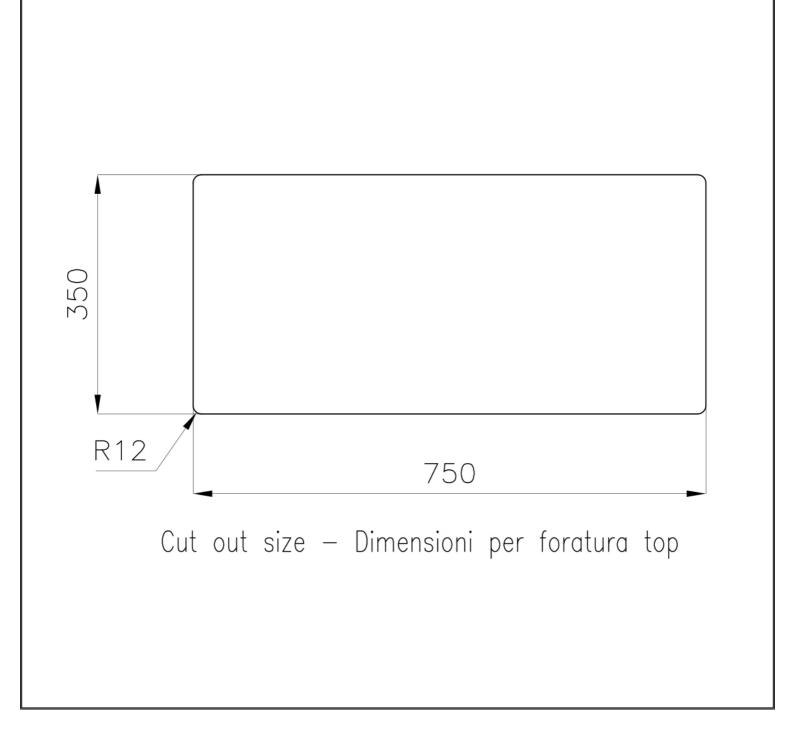
Width	75 cm
Bowl dimension	750x350mm
Number of bowls	1 bowl
Waste fitting	3,5" drain

### FEATURES

Basket 3,5" waste fitting	The drain is equipped with a large 3.5" drain, with the practical basket cap that prevents the discharge of solid parts. The 3.5 "drain allows the use of the Foster waste-disposer, compatible with all models.
Deep bowls	This bowls reach an important depth, over 20 cm, thanks to the advanced production technology, that can be offer great capiency and practicity in all the washing operations.
High thickness	1mm thick steel. A significant thickness, which guarantees the maximum sturdiness and durability.
Perimetral overflow	The overflow is always a security on the Foster sinks that prevents the overflow of water in case of oversights. The perimeter drain solution improves aesthetics thanks to its square and essential shape.
Small radius	Bowls with squared shapes with a modern design and an increased capacity, for a minimal aesthetics connected with an extreme practicity.

### **TECHNICAL DATA**







#### **OPTIONAL ACCESSORIES**







Chopping board 8643 117

Stainless steel plate rack 8100 305

White bowl 8153 100

#### **RECOMMENDED PAIRINGS**



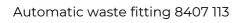
Mixer Tap Drop 8523 000



Mixer Tap NYC 8486 000

### **OPTIONAL AUTOMATIC WASTE FITTINGS**







Space automatic waste fitting 8407 108



Space automatic waste fitting 8407 109







Space Light automatic waste fitting 8407 117

Space Milano automatic waste fitting 8407 115

Space Push automatic waste fitting 8407 116