

4-088



PRODUCT FEATURES

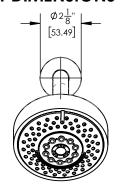
- Style: Transitional
- Collection: Transition
- Temperature Controlled By Pressure Balance
- Lever Handles

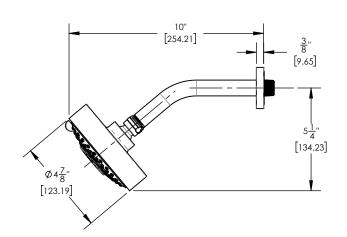
.

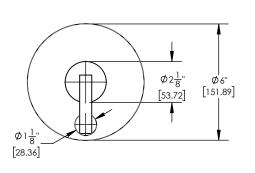
■ TECHNICAL DETAILS

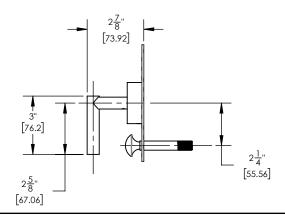
ADA Compliance: Yes
Access Hole Diameter: 5"
Handle Turn Angle: 115°
Installation Type: Wall Mounted
Primary Material: Brass
Valve Material: Ceramic
Flow Restriction: 1.8 gpm
Water Pressure Maximum: 85 PSI
Water Pressure Minimum: 20 PSI
Water Pressure Recommended: 60 PSI

PRODUCT DIMENSIONS









www. phylrich.com

CODES & STANDARDS