

#### Features

- 60"L x 36"W x 20"H.
- A builder favorite designed for quick and easy installation.
- Designed for one-person bathing.
- Includes integral apron and flange to simplify installation.
- Textured bottom surface.

### Material

Acrylic.

## Installation

Alcove.

## **Recommended Products/Accessories**

K-7161-AF 1-1/2" adjustable pop-up drain above- or through-floor K-37380 30" Rough-in Cable Bath Drain K-37383 Rough-in cable bath drain, PVC, 30" cable with tubing K-37386 rough-in cable drain, PVC, 30" cable K-23726 Drain treatment K-23732 Tub & shower cleaner



## **Codes/Standards**

CSA B45.5/IAPMO Z124 ASTM E162 ASTM E662

## KOHLER<sup>®</sup> Plastic Baths and Receptors Lifetime Limited Warranty

See website for detailed warranty information.

## **Available Colors/Finishes**

Color tiles intended for reference only.

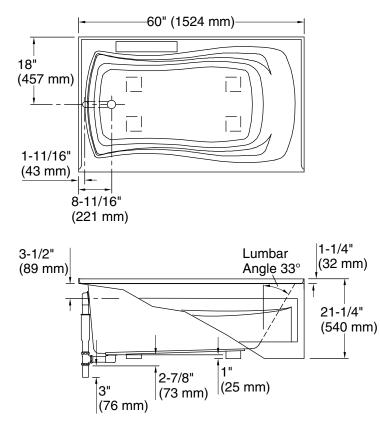
Color	Code	Description
	0	White
	96	Biscuit
	47	Almond
	NY	Dune
	G9	Sandbar



# Mariposa® 5' Bath K-1242-LA

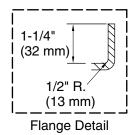


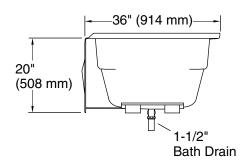
## Mariposa® 5' Bath K-1242-LA



No changes in measurements if connected with drain illustrated. (K-7161-AF)

Recommended Faucet Location





### **Technical Information**

All product dimensions are nominal.			
Installation:	Three-wall alcove		
Drain location:	Left		
Basin area, bottom:	46" x 24" (1168 mm x 610 mm)		
Basin area, top:	54" x 27" (1372 mm x 686 mm)		
Weight:	62 lbs (28.1 kg)		
Minimum floor load:	41 lbs/ft² (200.2 kg/m²)		
Water depth:	14" (356 mm)		
Water capacity:	63 gal (238.5 L)		
Minimum flat for door:	2" (50 mm)		

### Notes

Measure your actual product for rough-in details. Install this product according to the installation instructions.

The hot water supply should be 70% of the capacity of the bath or greater. Installations will vary.

If installing a rim-mount faucet, make sure there is no interference above or below the deck before drilling any holes.

