

INTRODUCTION schneider-electric.com | 3

### Overview

### Schneider Electric - the single source for all your sensor and input device needs

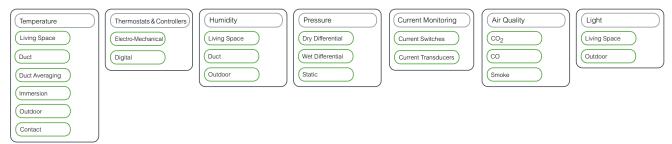
This catalog presents the comprehensive sensor and input device portfolio from Schneider Electric. By dealing with one trusted supplier, our customers save time and money, fully confident of the quality, performance and value of the Schneider Electric offer.

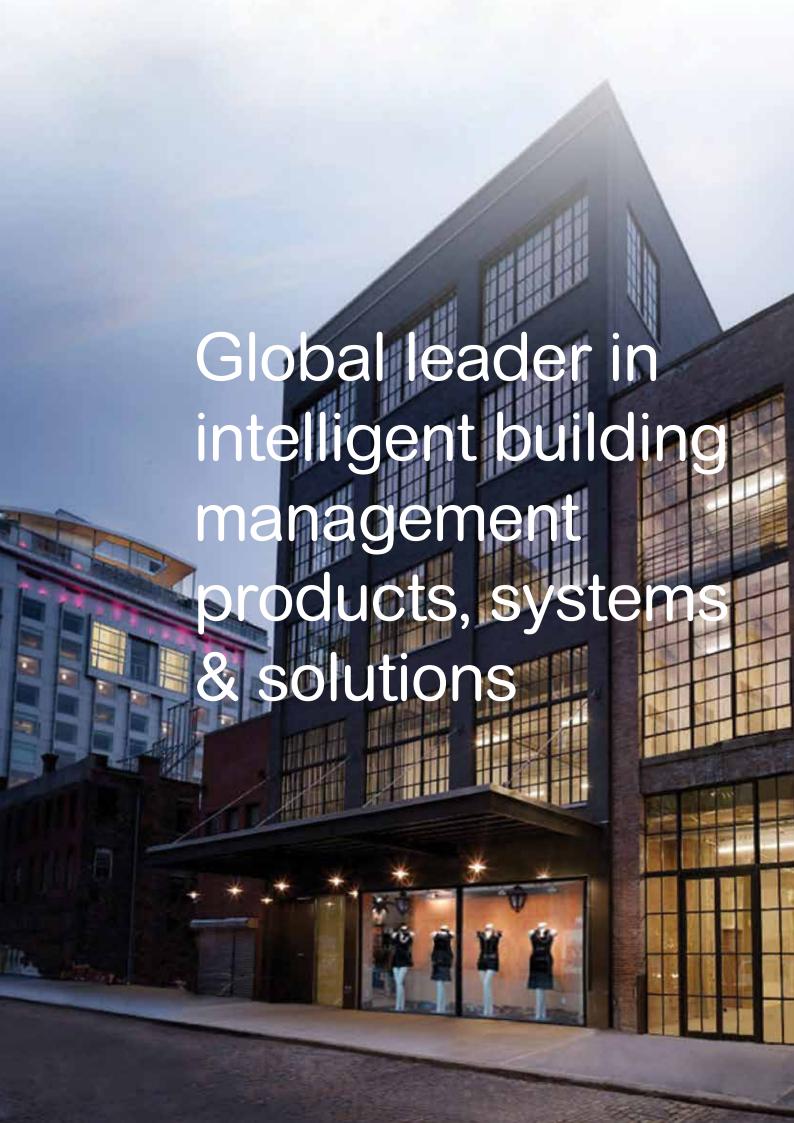
For further information on sensor and input device products visit the EcoBuilding Exchange Extranet at: https://ecobuilding.schneider-electric.com (registration requirement applies) or contact your local Schneider Electric sales office

### A global leader in intelligent building management products, systems and solutions

As a global specialist in energy management with operations in more than 100 countries, Schneider Electric offers integrated solutions across multiple market segments, including leadership positions in Utilities & Infrastructure, Industries & Machines Manufacturers, Non-residential Building, Data Centres & Networks and in Residential. Focused on making energy safe, reliable, efficient, productive and green, the Group's 160,000 plus employees achieved sales of 26 billion Euros in 2015, through an active commitment to help individuals and organizations make the most of their energy.

#### Sensors





### **Table of Contents**

Communicating Sensors for SpaceLogic IP Controllers Temperature, Humidity, Air Quality & Occupancy	6
Temperature Sensors	12
Air Quality Transmitters	26
Humidity Transmitters	32
Thermostats & Room Controllers	38
Flow Monitoring	42
Pressure Transmitters	54
Current Monitoring	64
Smoke Detectors	70
Light Transmitters	74
Legacy Products	78
Appendices A, B, C	88



Communicating Sensors for SpaceLogic IP Controllers Temperature, Humidity, Air Quality & Occupancy



### SpaceLogic Sensors

#### SXWS Sensors for MP and RP IP Controllers



Note: A subset of models shown

SXWS sensors are a family of living space sensors for use with MP and RP IP controllers that use the EcoStruxure Building Operation user interface. These sensors use an RJ-45 sensor bus that provides communication and power from the IP controller. For quick installation, up to four SXWS sensors may be connected to each IP controller through the RJ-45 sensor bus using Cat 5/6 cable (22 to 26 AWG). A Bluetooth® adapter is available for commissioning and service. It is temporarily connected to installed communicating sensors and allows for quick setup and configuration. The Bluetooth adapter communicates to upload devices (smart phone, laptop, table, etc.) with the Living Space Sensor EcoStruxure Building Operation app installed via USB or Bluetooth communications

SXWS living space sensors are modular and are ordered in two parts: the sensor base and the cover. Four SXWS communicating sensor base models are available that can be paired with any SXWS cover model. CO2, Relative Humidity, and Temperature sensor base options provide an efficient, cost effective solution for living space air quality and comfort needs. Covers are available with a 61 mm (2.4") backlit color touchscreen and a three button non-display version for override and setpoint. Blank covers with no user interface are also available. All modular cover variants are available with and without passive infrared occupancy sensors.

Two complete sensor/cover combination model types are available:

- Temperature-only with LCD display. Communicating with three button cover. This is a low cost temperature sensor with a basic display.
- A two-wire, resistive-only, non-communicating temperature sensor is offered for a low cost conformance part. This uses an I/O port on the controller.

Combination models come with a sensor base and cover and are available in medium matte white, optimum glass white and optimum glass black. Combination units have the same form factor as the modular sensor bases and covers of the same housing type. Combination units will not work with other covers.

SXWS living space sensors measure the levels of CO2 (if equipped), RH (if equipped), and temperature of air in a living space application. The CO2 sensor operates within accuracy specifications for an interval of two years and can be field calibrated.

#### Specifications

Non-dispersive infrared (NDIR), diffusion sampling
0 2000 ppm
±30 ppm ±2% of measured value
±20 ppm ±1% of measured value
<60 seconds for 90% step change
Thin-film capacitive
±2% from 10 80% RH @ 25°C (77 °F)
1.5% typical
Included in accuracy specification
±1% @ 20°C (68 °F) annually for 2 years
0 to 100% RH
±0.1% RH/°C above or below 25 °C (77 °F) typical

### SpaceLogic Sensors

#### SXWS Sensors for MP and RP IP Controllers (cont.)

#### Specifications (cont.)

Temperature sensor (non-co	mmunicating models)			
Sensor type	10K Type 3 thermistor			
Accuracy	±0.2 °C (±0.4 °F) typical			
Resolution	0.1 °C (0.2 °F)			
Output range	0 50 °C (32 122 °F)			
Temperature sensor (commu	nicating models)			
Accuracy	±0.2 °C (±0.4 °F) typical			
Occupancy sensor				
Sensor type	Passive infrared (PIR)			
Light and blind control				
Number of light control zones	1 manually controlled 4 configurable in scenes			
Number of blind control zones	1 manually controlled 4 configurable in scenes			
User interface	Any SXWS cover with touchscreen			
Communication	Sensor Bus on RP-x models with light/blind modules			
Preconfigured scenes	Configurable via EcoStruxure Building Operation software			
Light control	On/off/dimming			
Blind control	Blind open /close/adjust Louver open/close/adjust			
Operating environment				
Operating temperature	0 50 °C (32 122 °F)			
Operating humidity range	0 to 95% RH, non-condensing			
Housing material	High impact ABS plastic Flammability rating UL 94 V-0			
Input power	2 watts, 24 Vdc over sensor bus			
Wiring terminals				
Non-communicating models	Screw, 2-wire, 18-24 AWG			
Communicating models	RJ-45 female sensor bus			





#### Multiple Housing Finishes Available

#### Optimum Housing

- Higher-end aesthetic suitable for new construction and remodels
- Available for all SXWS cover types
- · Glass touch panel
- Available in white or black

#### Medium Housing

- · Standard aesthetic suitable for schools, hospitals, municipal facilities
- Available for all SXWS cover types (except off-screen light/blind control buttons)
- · Matte white finish

### SpaceLogic Sensors

#### SXWS Sensors for MP and RP IP Controllers (cont.)



#### SXWS Sensor Bases

					IP Controller	
Part number	Temp	RH	CO <sub>2</sub>	Cover	System Bus	only (10K T3)
SXWSBTXXXSXX	Χ			Not Included	Χ	
SXWSBTHXXSXX	Χ	Χ		Not Included	Χ	
SXWSBTXCXSXX	Χ		Χ	Not Included	Χ	
SXWSBTHCXSXX	X	Χ	X	Not Included	X	







### Cover Variants - Communicating Sensors Blank, No User Interface

- Configurable through the eCommission Bluetooth Adapter or EcoStruxure Building Operation software
- · Occupancy sensor version available

Model Number	Occupancy Sensor (PIR)	Housing Finish
SXWSCBXSELXX		Medium, White
SXWSCBPSELXX	X	Medium, White
SXWSCBXSELXW		Optimum, White
SXWSCBPSELXW	X	Optimum, White
SXWSCBXSELXB		Optimum, Black
SXWSCBPSELXB	X	Optimum, Black







#### 3-Button User Interface, Setpoint and Override

- Configurable through the eCommission Bluetooth Adapter or EcoStruxure Building Operation software
- Setpoint and override buttons
- Halo indicates heating and cooling status
- Occupancy sensor version available

Model Number	Override	Setpoint	Occupancy Sensor (PIR)	Housing Finish
SXWSC3XSELXX	Χ	X		Medium, White
SXWSC3PSELXX	Χ	X	X	Medium, White
SXWSC3XSELXW	Х	X		Optimum, White
SXWSC3PSELXW	Х	X	X	Optimum, White
SXWSC3XSELXB	Х	X		Optimum, Black
SXWSC3PSELXB	Х	X	Х	Optimum, Black

### SpaceLogic Sensors

#### SXWS Sensors for MP and RP IP Controllers (cont.)







Cover Variants - Communicating Sensors (cont.)

#### Touch Screen User Interface

- Configurable through the eCommission Bluetooth Adapter or EcoStruxure Building Operation software
- 61 mm (2.4") color touchscreen
- CO<sub>2</sub>, RH, temperature, setpont and override displayed
- Heating, cooling, ecomode status
- Light and blind control for use with RP-x with light and blind modules
- Occupancy sensor version available

Model Number	61mm (2.4") Color Touchscreen with Light & Blind Control	Override	Setpoint	Occupancy Sensor (PIR)	Housing Finish
SXWSCDXSELXX	Χ	Χ	Χ		Medium, White
SXWSCDPSELXX	Χ	X	Х	Χ	Medium, White
SXWSCDXSELXW	Χ	Χ	Х		Optimum, White
SXWSCDPSELXW	Χ	X	Х	X	Optimum, White
SXWSCDXSELXB	Χ	Χ	Х		Optimum, Black
SXWSCDPSELXB	Χ	Х	Х	X	Optimum, Black









#### Touch Screen User Interface with Off-screen Light and Blind Control

- Configurable through the eCommission Bluetooth Adapter or EcoStruxure Building Operation software
- 61 mm (2.4") color touchscreen
- CO<sub>2</sub>, RH, temperature, setpont and override displayed
- Heating, cooling, ecomode status
- Light and blind control for use with RP-x with light and blind modules
- Occupancy sensor version available
- Two glass touch capacitive button version for lights
- Four glass touch capacitive button version for lights and blinds

Model Number	61mm (2.4") Color Touchscreen with Light & Blind Control	Override	Setpoint	Off-Touchscreen Light & Blind Control Buttons	Off-Touchscreen Light Control Buttons	Occupancy Sensor (PIR)	Housing Finish
SXWSC2XSELXW	Χ	X	X		Χ	, ,	Optimum, White
SXWSC4XSELXW	X	X	X	X			Optimum, White
SXWSC2PSELXW	X	X	X		X	Χ	Optimum, White
SXWSC4PSELXW	X	X	X	X		X	Optimum, White
SXWSC2XSELXB	X	X	X		X		Optimum, Black
SXWSC4XSELXB	X	X	X	X			Optimum, Black
SXWSC2PSELXB	X	X	X		X	Х	Optimum, Black
SXWSC4PSELXB	Χ	Χ	X	X		Χ	Optimum, Black

### SpaceLogic Sensors

#### SXWS Sensors for MP and RP IP Controllers (cont.)











Communicating Temperature Only User Interface with LCD

- Configurable through the eCommission Bluetooth Adapter or EcoStruxure Building Operation software
- LCD displays temperature, heating, cooling status
- Setpoint and override

Part number	Temp	RH	CO <sub>2</sub>	Cover	IP Controller System Bus	Resistive only (10K T3)
SXWSATXXXSLX*	Χ			Included - Med. White	Х	
SXWSATXXXSLW*	Χ			Included - Opt. White	Х	
SXWSATXXXSLB*	X			Included - Opt. Black	Х	

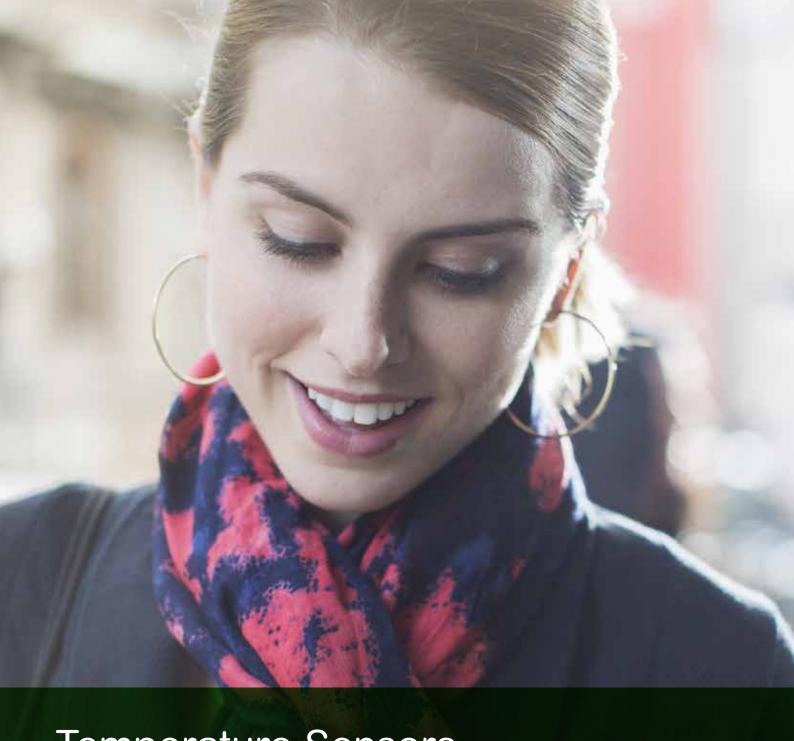
<sup>\*</sup>Combination models include base and cover.

#### Non-communicating Temperature Only, No User Interface

- 2-wire resistive output
- 10K Type 3 thermistor
- Uses I/O port on controller

Part number	Temp	RH	CO2	Cover	IP Controller System Bus	Resistive only (10K T3)
SLASXXX*	Χ			Included - Med. White		X
SLAWXXX*	Χ			Included - Opt. White		X
SLABXXX*	Χ			Included - Opt. Black		X

<sup>\*</sup>Combination models include base and cover.



# Temperature Sensors



### SpaceLogic Sensors

#### Temperature Sensors - Analog

#### Housing Finishes







Optimum White

White Optimum Black

Medium White

The SpaceLogic SLA Series of temperature sensors for living space is for use with BAS controllers which use 4 to 20mA, 0 to 5Vdc, 0 to 10Vdc or 10K Type 3 thermistors. Housings are available in Medium matte white and Optimum faces in black and white. All housing types are available with three user interface options: touchscreen, LCD with three buttons and blank. Touchscreen and LCD models provide 4 to 20mA, 0 to 5Vdc and 0 to 10Vdc outputs. Blank models provide a low-cost resistive output with a 10K Type 3 thermistor.

The SpaceLogic SLA Series replaces the STR Series which retires in December 2021 (key STR models available for service parts through 2026). The SLA is compatible with key legacy SE controllers. Reference the Living Space Sensor Selection Guide (F-28170) for specific application notes.

#### **User Interface Types**







Touchooroon

LCD with Buttons

Blank

#### **Features**

- Medium matte white housing or optimum glass panel housing available in white or black
- 61 mm (2.4") backlit color touchscreen and LCD, three button display options available:
- Digital temperature indication (0.1° display resolution of °F or °C)
- Selectable temp or fan speed setpoint (0-10V)
- Configurable screen/button lock and display timeout
- Override
- · Selectable 4 to 20mA, 0 to 5V and 0 to 10V analog outputs
- 18-24 AWG screw terminals

#### **Specifications**

Input power	Class 2; 20 to 30 Vdc, 24 Vac, 50 to 60 Hz
Analog output	Selectable 4 to 20 mA, 0 to 5 V, 0 to 10 V
Accuracy	±0.2 °C (±0.4 °F) typical
Resolution	0.1 °C (0.1 °F)
Range	0 to 50 °C (32 to 122 °F)

#### **Available Products**

Model	Housing	User Interface	Temperature Sensor
SLAWTXX	Optimum White	Touchscreen	Temperature Transmitter
SLAWLXX	Optimum White	LCD / 3 Buttons	Temperature Transmitter
SLAWXXX	Optimum White	Blank	10K Type 3 Thermistor
SLABTXX	Optimum Black	Touchscreen	Temperature Transmitter
SLABLXX*	Optimum Black	LCD / 3 Buttons	Temperature Transmitter
SLABXXX	Optimum Black	Blank	10K Type 3 Thermistor
SLASTXX	Medium White	Touchscreen	Temperature Transmitter
SLASLXX	Medium White	LCD / 3 Buttons	Temperature Transmitter
SLASXXX	Medium White	Blank	10K Type 3 Thermistor

### SpaceLogic Sensors

#### Temperature Sensors - BACnet and Modbus

#### **Housing Finishes**







Optimum White

e Optimum Black

Medium White

#### **User Interface Types**







Touchscreen

I

Blank

The SpaceLogic SLP Series of temperature sensors for living space is for use with BAS controllers which use BACnet MSTP or Modbus outputs. Housings are available in Medium matte white and Optimum faces in black and white. All housing types are available with three user interface options: touchscreen, LCD with three buttons and blank.

#### **Features**

- Medium matte white housing or optimum glass panel housing available in white or black
- 61 mm (2.4") backlit color touchscreen and LCD, three button display options available
- Digital temperature indication (0.1° display resolution of °F or °C)
- Selectable temp or fan speed setpoint
- Configurable screen/button lock and display timeout
- Override
- Selectable BACnet and Modbus outputs via RS-485
- 18-24 AWG screw terminals

#### Specifications

Input power	Class 2; 20 to 30 Vdc, 24 Vac, 50 to 60 Hz
Protocol output	BACnet or Modbus via RS-485, selectable
Accuracy	±0.2 °C (±0.4 °F) typical
Resolution	0.1 °C (0.1 °F)
Range	0 to 50 °C (32 to 122 °F)

#### **Available Products**

Model	Housing	User Interface	Temperature Sensor
SLPWTXX	Optimum White	Touchscreen	Temperature Transmitter
SLPWLXX	Optimum White	LCD / 3 Buttons	Temperature Transmitter
SLPWXXX	Optimum White	Blank	Temperature Transmitter
SLPBTXX	Optimum Black	Touchscreen	Temperature Transmitter
SLPBLXX	Optimum Black	LCD / 3 Buttons	Temperature Transmitter
SLPBXXX	Optimum Black	Blank	Temperature Transmitter
SLPSTXX	Medium White	Touchscreen	Temperature Transmitter
SLPSLXX	Medium White	LCD / 3 Buttons	Temperature Transmitter
SLPSXXX	Medium White	Blank	Temperature Transmitter
SLPBTXX SLPBLXX SLPBXXX SLPSTXX SLPSLXX	Optimum Black Optimum Black Optimum Black Medium White Medium White	Touchscreen LCD / 3 Buttons Blank Touchscreen LCD / 3 Buttons	Temperature Transmitte Temperature Transmitte Temperature Transmitte Temperature Transmitte Temperature Transmitte

### SpaceLogic Sensors

# Duct Temperature Sensors STD500



#### STD500

STD500 temperature sensors are intended for air duct mounting. The STD housing is equipped with a  $\varnothing$  20 mm (0.79 in.) cut-out for the cable, a 20 mm (0.79 in.) conduit gland nut and a mounting flange.

Accuracy: See Appendix A, table C Calibration certificates: See Appendix B Thermistor table: See Appendix C, table A

Part number	Model number	Description	Probe length	System
5123074010	STD500-150	Duct Temperature Sensor	150 mm (5.91 in.)	SpaceLogic, Andover Continuum
5123076010	STD500-200	Duct Temperature Sensor	213 mm (7.87 in.)	SpaceLogic, Andover Continuum
5123078010	STD500-250	Duct Temperature Sensor	250 mm (9.84 in.)	SpaceLogic, Andover Continuum
5123080010	STD500-300	Duct Temperature Sensor	313 mm (11.81 in.)	SpaceLogic, Andover Continuum
5123082010	STD500-400	Duct Temperature Sensor	400 mm (15.75 in.)	SpaceLogic, Andover Continuum

### SpaceLogic Sensors

# Duct Temperature Sensors STD300, 550



#### STD300

STD300 is an electronic temperature transmitter that converts the temperature measured into an electric current signal of 4 ... 20 mA. The transmitter is delivered as a complete unit, comprising a stainless steel immersion well, the sensing element and an amplifier, mounted in a housing.

The transmitter is intended for immersion installation and is used for temperature measurement in air ducts. The transmitter connects via a 2-wire cable, which serves both as power supply and for signal transmission.

Calibration certificates: See Appendix B Thermistor table: See Appendix C, table A

#### Specifications

Output	2-wire, 4 20 mA
Range	-50 50 °C; 0 100 °C (-58 122 °F; 32 212 °F)
Accuracy	±0.4% of range
Supply	15 36 Vdc

Part number	Model number	Description	Probe length	System
006920141	STD300-300 0/100	Duct Temperature Sensor	300 mm (11.81 in.)	All
006920121	STD300-300 -50/50	Duct Temperature Sensor	300 mm (11.81 in.)	All



#### STD550

The STD550 is intended for measuring air temperature in fan coil applications or exhaust ducts.

The sensors, which are made of stainless steel, are delivered with a 2 m  $(6.5 \, \text{ft.})$  cable, PVC sheathed overall. Mounting details such as screw and clamp are included with the product.

Accuracy: See Appendix A, table C Calibration certificates: See Appendix B Thermistor table: See Appendix C, table A

Part number	Model number	Description	System
5123084000	STD550	Duct Temperature Sensor	SpaceLogic, Andover Continuum

### SpaceLogic Sensors

## Duct Averaging Temperature Transmitters STD400, 410, 592



#### STD400/410

The STD400 and STD410 are electronic averaging transmitters that convert the average measured temperature into an electric signal, either 4 ... 20 mA (STD400) or 0 ... 10 Vdc (STD410). They are used for temperature measurement in air ducts.

The transmitter is available in lengths of 0.4 m (1.3 ft.), 3 m (9.8 ft.) and 6 m (19.7 ft.), with the temperature measurements taken over the entire length of the sensor. The 0.4 m (1.3 ft.) sensor has a solid copper element, whilst the 3 m (9.8 ft.) and 6 m (19.7 ft.) sensors have a flexible PVC insulated element, which can be bent to a minimum radius of 50 mm (2 in.), allowing the sensor to be shaped across larger ducts.

Connection is with either 2-wire (4 ... 20 mA) or 3-wire (0 ... 10 Vdc) cable.

Calibration certificates: See Appendix B Thermistor table: See Appendix C, table A

#### **Specifications**

Range	-50 50 °C; 0 100 °C (-58 122 °F; 32 212 °F)		
Accuracy	±0.4% of range		
Supply	24 Vac (±10%) or 15 36 Vdc		

Part number	Model number	Description	Probe length	Output	System
006920681	STD400-04 0/100	Average Duct Temperature Transmitter	0.4 m (1.31 ft.)	4 20 mA	All
006920701	STD400-04 -50/50	Average Duct Temperature Transmitter	0.4 m (1.31 ft.)	4 20 mA	All
006920721	STD400-30 0/100	Average Duct Temperature Transmitter	3 m (9.84 ft.)	4 20 mA	All
006920741	STD400-30 -50/50	Average Duct Temperature Transmitter	3 m (9.84 ft.)	4 20 mA	All
006920761	STD400-60 0/100	Average Duct Temperature Transmitter	6 m (19.69 ft.)	4 20 mA	All
006920781	STD400-60 -50/50	Average Duct Temperature Transmitter	6 m (19.69 ft.)	4 20 mA	All
006920841	STD410-04 0/100	Average Duct Temperature Transmitter	0.4 m (1.31 ft.)	0 10 Vdc	All
006920861	STD410-04 -50/50	Average Duct Temperature Transmitter	0.4 m (1.31 ft.)	0 10 Vdc	All
006920881	STD410-30 0/100	Average Duct Temperature Transmitter	3 m (9.84 ft.)	0 10 Vdc	All
006920901	STD410-30 -50/50	Average Duct Temperature Transmitter	3 m (9.84 ft.)	0 10 Vdc	All
006920921	STD410-60 0/100	Average Duct Temperature Transmitter	6 m (19.69 ft.)	0 10 Vdc	All
006920941	STD410-60 -50/50	Average Duct Temperature Transmitter	6 m (19.69 ft.)	0 10 Vdc	All



#### STD591

The STD591 sensors are delivered as complete units that consist of a housing and a cable with four sensors located at 0.5 m (1.6 ft.) intervals. The distance from the first sensor to the housing is 2.5 m (8.2 ft.).

This mean-value temperature sensor contains four thermistors. It is is used for temperature measurement in air ducts and is mounted onto a grid or on wires suspended across a duct.

Accuracy: See Appendix A, table E Calibration certificates: See Appendix B Thermistor table: See Appendix C, table A

Part number	Model number	Description	System
5123086010	STD591	Average Duct Temperature Sensor	SpaceLogic, Andover Continuum

### SpaceLogic Sensors

# Immersion Temperature Sensors STX122, 520



#### STX122

The STX122 is primarily intended for pipe mounting without a separate pocket in heating coils. The insert pipe is stainless steel. The sensor is delivered with a 2 m (6.56 ft.) connecting cable, and has a R1/4 in. (DN 8) male thread fixing. As standard the sensor is delivered with a separate R1/2 in. (DN 15) male thread reducing bush.

Accuracy: See Appendix A, table A
Calibration certificates: See Appendix B
Thermistor table: See Appendix C, table A

Part number	Model number	Description	Probe length	System
5123306000	STX122-250	Coil Temperature Sensor	250 mm (9.84 in.)	TAC Vista, TAC Xenta
5123308000	STX122-400	Coil Temperature Sensor	400 mm (15.75 in.)	TAC Vista, TAC Xenta



#### STX520

The sensor, which is made of stainless steel, is delivered with a 2 m (6.56 ft.) or 4 m (13.12 ft.) cable PVC sheathed overall. STX520 is intended for measuring water temperature in heating applications, mounted in a well/pocket.

Accuracy: See Appendix A, table E Calibration certificates: See Appendix B Thermistor table: See Appendix C, table A

Part number	Model number	Description	System
5123320000	STX520-200	Immersion Temperature Sensor	SpaceLogic, Andover Continuum
5123322000	STX520-400	Immersion Temperature Sensor	SpaceLogic, Andover Continuum

### SpaceLogic Sensors

# Immersion Temperature Sensors STP500



#### STP500

STP500 sensors are designed for immersion mounting in pipe systems with a separate pocket/well. The pocket/well is sealed, making it easy to replace the sensor if necessary. The STP housing is equipped with a  $\emptyset$  20 mm (0.79 in.) cable fitting. A 20 mm (0.79 in.) cable gland is supplied. The pocket/well must be ordered separately (see page 18 for ordering information).

Accuracy: See Appendix A, table C Calibration certificates: See Appendix B Thermistor table: See Appendix C, table A

Part number	Model number	Description	Probe length	System
5123170010	STP500-50	Pipe Temperature Sensor	50 mm (1.97 in.)	SpaceLogic, Andover Continuum
5123172000	STP500-100	Pipe Temperature Sensor	100 mm (3.94 in.)	SpaceLogic, Andover Continuum
5123174010	STP500-150	Pipe Temperature Sensor	150 mm (5.91 in.)	SpaceLogic, Andover Continuum
5123176010	STP500-200	Pipe Temperature Sensor	200 mm (7.87 in.)	SpaceLogic, Andover Continuum
5123178010	STP500-250	Pipe Temperature Sensor	250 mm (9.84 in.)	SpaceLogic, Andover Continuum
5123180010	STP500-300	Pipe Temperature Sensor	300 mm (11.81 in.)	SpaceLogic, Andover Continuum
5123182000	STP500-400	Pipe Temperature Sensor	400 mm (15.75 in.)	SpaceLogic, Andover Continuum

### SpaceLogic Sensors

# Immersion Temperature Sensors STP300



#### STP300

The STP300 is an electronic immersion temperature transmitter that converts a measured temperature into an electronic current signal of 4 ... 20 mA. The STP300 is designed for immersion mounting in pipe systems with a separate pocket/well (see pages 21 and 85 for ordering information). The pocket/well is sealed, making it easy to replace the transmitter if necessary.

The transmitter is intended for measurement of high and low temperatures. The transmitter is connected with a 2-wire cable, which serves both as power supply and for signal transmission. The reading of the measured signal is done over an external load resistance.

Calibration certificates: See Appendix B Thermistor table: See Appendix C, table A

#### Specifications

Output	2-wire, 4 20 mA
Range	0 100 °C, 0 160 °C or -50 50 °C (32 212 °F, 32 320 °F or -58 122 °F)
Accuracy	±0.4% of range
Supply	15 36 Vdc

Part number	Model number	Description	
006920241	STP300-100 0/100	Pipe Temperature Sensor 0 100 °C (32 212 °F)	100 mm (3.94 in.)
006920261	STP300-100 0/160	Pipe Temperature Sensor 0 160 °C (32 320 °F)	100 mm (3.94 in.)
006920221	STP300-100 -50/50	Pipe Temperature Sensor -50 50 °C (-58 122 °F)	100 mm (3.94 in.)
006920301	STP300-200 0/100	Pipe Temperature Sensor 0 100 °C (32 212 °F)	200 mm (7.87 in.)
006920321	STP300-200 0/160	Pipe Temperature Sensor 0 160 °C (32 320 °F)	200 mm (7.87 in.)
006920281	STP300-200 -50/50	Pipe Temperature Sensor -50 50 °C (-58 122 °F)	200 mm (7.87 in.)
006920361	STP300-300 0/100	Pipe Temperature Sensor 0 100 °C (32 212 °F)	300 mm (11.81 in.)
006920381	STP300-300 0/160	Pipe Temperature Sensor 0 160 °C (32 320 °F)	300 mm (11.81 in.)
006920341	STP300-300 -50/50	Pipe Temperature Sensor -50 50 °C (-58 122 °F)	300 mm (11.81 in.)
006920421	STP300-400 0/100	Pipe Temperature Sensor 0 100 °C (32 212 °F)	400 mm (15.75 in.)
006920441	STP300-400 0/160	Pipe Temperature Sensor 0 160 °C (32 320 °F)	400 mm (15.75 in.)
006920401	STP300-400 -50/50	Pipe Temperature Sensor -50 50 °C (-58 122 °F)	400 mm (15.75 in.)

### Pockets/Wells



#### Pockets/Wells

The table below provides a list of pockets/wells suitable for use with most pipe sensors and transmitters.

Part number	Description	Probe length
9121040000	Pocket STP 50 mm Brass	50 mm (1.97 in.)
9121050000	Pocket STP 50 mm Stainless steel	50 mm (1.97 in.)
9121041000	Pocket STP 100 mm Brass	100 mm (3.94 in.)
9121051000	Pocket STP 100 mm Stainless steel	100 mm (3.94 in.)
9121042000	Pocket STP 150 mm Brass	150 mm (5.91 in.)
9121052000	Pocket STP 150 mm Stainless steel	150 mm (5.91 in.)
9121043000	Pocket STP 200 mm Brass	200 mm (7.87 in.)
9121053000	Pocket STP 200 mm Stainless steel	200 mm (7.87 in.)
9121044000	Pocket STP 250 mm Brass	250 mm (9.84 in.)
9121054000	Pocket STP 250 mm Stainless steel	250 mm (9.84 in.)
9121045000	Pocket STP 300 mm Brass	300 mm (11.81 in.)
9121055000	Pocket STP 300 mm Stainless steel	300 mm (11.81 in.)
9121046000	Pocket STP 400 mm Brass	400 mm (15.75 in.)
9121056000	Pocket STP 400 mm Stainless steel	400 mm (15.75 in.)

### STC500, 510

#### Strap-on/Contact



#### STC500

STC500 strap-on temperature sensors are designed for surface pipe mounting. The STC housing is equipped with a  $\emptyset$  20 mm (0.79 in.) cable fitting.

Accuracy: See Appendix A, table C Calibration certificates: See Appendix B Thermistor table: See Appendix C, table A

Part number	Model number	Description	System
5123218010	STC500	Contact Temperature Sensor	SpaceLogic, Andover Continuum



#### STC510

The STC510 temperature sensors are designed for mounting on pipe systems of max.  $\varnothing$  90 mm (3.54 in.). The temperature sensor is supplied with a connection cable of 2 m (6.56 ft.).

Accuracy: See Appendix A, table C Calibration certificates: See Appendix B Thermistor table: See Appendix C, table A

Part number	Model number	Description	System
5123220000	STC510-200	Contact Temperature Sensor (2 m cable)	SpaceLogic, Andover Continuum

### **STC300**

#### Strap-on/Contact



#### STC300

STC300 is an electronic pipe contact temperature transmitter that converts the temperature measured into an electronic current signal  $4\dots20$  mA. The transmitter is delivered as a complete unit, comprising a pipe clamp, the sensing element and an amplifier, mounted in a housing. The sensor and amplifier are encapsulated in separate units, to protect the electronics from excessive heat. A 2 m (6.56 ft.) cable connects the two units.

The transmitter element is intended for external mounting directly on pipes, [max diameter 100 mm (3.94 in.)] e.g., for flow and return water pipes. The transmitter is connected with a 2-wire cable, which serves both as power supply and for signal transmission.

Calibration certificates: See Appendix B Thermistor table: See Appendix C, table A

#### Specifications

Output	2-wire, 4 20 mA
Range	0 100 °C, 0 160 °C or -50 50 °C (32 212 °F, 32 320 °F or -58 122 °F)
Accuracy	±0.3 °C at 25 °C
Supply	15 36 Vdc

Part number	Model number	Description	System
006920041	STC300 0/100	Contact Temperature Sensor 0 100 °C (32 212 °F)	All
006920061	STC300 0/160	Contact Temperature Sensor 0 160 °C (32 320 °F)	All
006920021	STC300 -50/50	Contact Temperature Sensor -50 50 °C (-58 122 °F)	All

### SpaceLogic Sensors

#### **Outdoor Temperature Sensors** STO300, 500



#### STO300

The STO300 transmitter is supplied as a complete unit, comprising a sensing element and an amplifier mounted in a housing which is resistant to ultraviolet light. The transmitter is intended for mounting on an outside wall, on the north side where possible. The transmitter is connected over a 2-wire cable, which serves both as power supply and signal transmission. The reading of the measured signal is made over an external load resistance.

Accuracy: See Appendix A, table C Calibration certificates: See Appendix B Thermistor table: See Appendix C, table A

#### Specifications

Output	2-wire, 4 20 mA
Range	-50 50 °C (-58 122 °F)
Accuracy	±0.4% of range
Supply	15 36 Vdc

Part number	Model number	Description	System
006920501	STO300 -50/50	Outdoor Temperature Sensor	All





These outdoor sensors are intended for outdoor wall mounting. The body has a Ø 20 mm (0.79 in.) conduit entry and the product is supplied with a conduit

Accuracy: See Appendix A, tables A, B, C, F Calibration certificates: See Appendix B Thermistor table: See Appendix C, table A

Part number	Model number	Description	System
5141104010	STO500	Outdoor Temperature Sensor	SpaceLogic, Andover Continuum



### **STT900**

#### **Frost Thermostats**





#### STT900

The frost protection thermostats are used for air, or water-side temperature monitoring of heat exchangers, hot water circulation systems, water/air heaters, e.g. in ventilation and air conditioning systems and to avoid frost damage. The product features a small operating differential and high reproducibility. Resetting of the STT900 to STT904 occurs automatically and the STT910 to STT914 are designed to be reset manually by a reset button.

The output would typically switch off ventilators, close outside air flaps, open up air heating valves, switch on air heat pumps, switch off refrigeration compressors, switch off air humidifiers, or initiate a visual and/or acoustic frost alarm

Location of these items is not critical, even in harsh environments as they are all rated to IP65.

Part number	Model number	Description	Capillary length	Reset type	Permissible medium
5127040000	STT900	Frost Thermostat	0.6 m (2 ft.)	Automatic	Air
5127010000	STT901	Frost Thermostat	1.8 m (5.9 ft.)	Automatic	Water
5127020000	STT902	Frost Thermostat	3 m (9.8 ft.)	Automatic	Air
5127000000	STT903	Frost Thermostat	6 m (19.7 ft.)	Automatic	Air
5127030000	STT904	Frost Thermostat	12 m (39 ft.)	Automatic	Air
5127090000	STT910	Frost Thermostat	0.6 m (2 ft.)	Manual	Air
5127060000	STT911	Frost Thermostat	1.8 m (5.9 ft.)	Manual	Water
5127070000	STT912	Frost Thermostat	3 m (9.8 ft.)	Manual	Air
5127050000	STT913	Frost Thermostat	6 m (19.7 ft.)	Manual	Air
5127080000	STT914	Frost Thermostat	12 m (39 ft.)	Manual	Air



AIR QUALITY TRANSMITTERS schneider-electric.com | 27

### SpaceLogic Sensors

#### Air Quality Sensors - Analog

#### **Housing Finishes**







Optimum White

te Optimum Black

Medium White

#### **User Interface Types**







Touchscreen

LCD with Buttons

Blank

# The SpaceLogic SLA Series of air quality sensors for living space is a flexible multisensor platform for use with BAS controllers designed to accept 4 to 20mA, 0 to 5Vdc or 0 to 10Vdc outputs. Housings are available in Medium matte white and Optimum faces available in black and white. All housing types are available with three user interface options: touchscreen, LCD with three buttons and blank. CO2 and temperature sensors are included with all SLA Series air quality sensors. Models with VOC sensors and relative humidity sensors are also available.

#### **Features**

- Medium matte white housing or optimum glass panel housing available in white or black
- Field calibratable non-dispersive infrared CO2 sensor
- Replaceable RH element available in 1% & 2% with NIST certificate
- VOC sensor available
- Temperature output on all models
- 61 mm (2.4") backlit color touchscreen and LCD, three button display options available
- Digital temperature indication (0.1° display resolution of °F or °C)
- Digital humidity indication (0.1% RH display resolution)
- Digital CO2 indication (0 to 2000 ppm display resolution)
- Selectable temp, RH and fan speed setpoint (0-10V)
- Configurable screen/button lock and display timeout
- Override
- Selectable 4 to 20mA, 0 to 5V and 0 to 10V analog outputs
- 18-24 AWG screw terminals

#### Specifications

Input power	Class 2; 20 to 30 Vdc, 24 Vac, 50 to 60 Hz
Analog output	Selectable 4 to 20 mA, 0 to 5 V, 0 to 10 V
HS sensor	Thin-film capacitive, replaceable
Accuracy	±15% of measured value
Output range	0 to 2000/5000 ppm (selectable)

#### **Available Products**

Model Number	Description	User Interface	CO2 / VOC	Humidity	Housing Finish
SLABLC2	SLA Prem HSG CO2 LCD/3 Button	LCD / 3 Buttons	NDIR CO2	2% RH Sensor	Optimum, Black
SLABLCV2	SLA Prem HSG CO2 LCD/3 Button	LCD / 3 Buttons	NDIR CO2 / VOC	2% RH Sensor	Optimum, Black
SLABLCVX	SLA Prem HSG CO2 LCD/3 Button	LCD / 3 Buttons	NDIR CO2 / VOC	None	Optimum, Black
SLABLCX	SLA Prem HSG CO2 LCD/3 Button	LCD / 3 Buttons	NDIR CO2	None	Optimum, Black
SLABTC2	SLA Prem HSG CO2 Touchscreen	Touchscreen	NDIR CO2	2% RH Sensor	Optimum, Black
SLABTCV2	SLA Prem HSG CO2 Touchscreen	Touchscreen	NDIR CO2 / VOC	2% RH Sensor	Optimum, Black
SLABTCVX	SLA Prem HSG CO2 Touchscreen	Touchscreen	NDIR CO2 / VOC	None	Optimum, Black
SLABTCX	SLA Prem HSG CO2 Touchscreen	Touchscreen	NDIR CO2	None	Optimum, Black
SLABXC2	SLA Prem HSG CO2 Blank	None	NDIR CO2	2% RH Sensor	Optimum, Black
SLABXCV2	SLA Prem HSG CO2 Blank	None	NDIR CO2 / VOC	2% RH Sensor	Optimum, Black
SLABXCVX	SLA Prem HSG CO2 Blank	None	NDIR CO2 / VOC	None	Optimum, Black
SLABXCX	SLA Prem HSG CO2 Blank	None	NDIR CO2	None	Optimum, Black
SLASLC2	SLA CO2 LCD/3 Button	LCD / 3 Buttons	NDIR CO2	2% RH Sensor	Medium, White
SLASLCV2	SLA CO2 LCD/3 Button	LCD / 3 Buttons	NDIR CO2 / VOC	2% RH Sensor	Medium, White

AIR QUALITY TRANSMITTERS schneider-electric.com | 28

### SpaceLogic Sensors

#### Air Quality Sensors - Analog (cont.)

#### Available Products (cont.)

Model Number	Description	User Interface	CO2 / VOC	Humidity	Housing Finish
SLASLCVX	SLA CO2 LCD/3 Button	LCD / 3 Buttons	NDIR CO2 / VOC	None	Medium, White
SLASLCX	SLA CO2 LCD/3 Button	LCD / 3 Buttons	NDIR CO2	None	Medium, White
SLASTC2	SLA CO2 Touchscreen	Touchscreen	NDIR CO2	2% RH Sensor	Medium, White
SLASTCV2	SLA CO2 Touchscreen	Touchscreen	NDIR CO2 / VOC	2% RH Sensor	Medium, White
SLASTCVX	SLA CO2 Touchscreen	Touchscreen	NDIR CO2 / VOC	None	Medium, White
SLASTCX	SLA CO2 Touchscreen	Touchscreen	NDIR CO2	None	Medium, White
SLASXC2	SLA CO2 Blank	None	NDIR CO2	2% RH Sensor	Medium, White
SLASXCV2	SLA CO2 Blank	None	NDIR CO2 / VOC	2% RH Sensor	Medium, White
SLASXCVX	SLA CO2 Blank	None	NDIR CO2 / VOC	None	Medium, White
SLASXCX	SLA CO2 Blank	None	NDIR CO2	None	Medium, White
SLAWLC2	SLA Prem HSG CO2 LCD/3 Button	LCD / 3 Buttons	NDIR CO2	2% RH Sensor	Optimum, White
SLAWLCV2	SLA Prem HSG CO2 LCD/3 Button	LCD / 3 Buttons	NDIR CO2 / VOC	2% RH Sensor	Optimum, White
SLAWLCVX	SLA Prem HSG CO2 LCD/3 Button	LCD / 3 Buttons	NDIR CO2 / VOC	None	Optimum, White
SLAWLCX	SLA Prem HSG CO2 LCD/3 Button	LCD / 3 Buttons	NDIR CO2	None	Optimum, White
SLAWTC2	SLA Prem HSG CO2 Touchscreen	Touchscreen	NDIR CO2	2% RH Sensor	Optimum, White
SLAWTCV2	SLA Prem HSG CO2 Touchscreen	Touchscreen	NDIR CO2 / VOC	2% RH Sensor	Optimum, White
SLAWTCVX	SLA Prem HSG CO2 Touchscreen	Touchscreen	NDIR CO2 / VOC	None	Optimum, White
SLAWTCX	SLA Prem HSG CO2 Touchscreen	Touchscreen	NDIR CO2	None	Optimum, White
SLAWXC2	SLA Prem HSG CO2 Blank	None	NDIR CO2	2% RH Sensor	Optimum, White
SLAWXCV2	SLA Prem HSG CO2 Blank	None	NDIR CO2 / VOC	2% RH Sensor	Optimum, White
SLAWXCVX	SLA Prem HSG CO2 Blank	None	NDIR CO2 / VOC	None	Optimum, White
SLAWXCX	SLA Prem HSG CO2 Blank	None	NDIR CO2	None	Optimum, White

#### Replaceable RH Elements

Model	RH Accuracy	Calibration Certificate	Description
SLXRHS1N	±1%	Χ	Replaceable RH Sensor, 1% w/NIST Cert
SLXRHS2N	±2%	Х	Replaceable RH Sensor, 2% w/NIST Cert
SLXRHS2X	±2%		Replaceable RH Sensor, 2%

AIR QUALITY TRANSMITTERS schneider-electric.com | 29

### SpaceLogic Sensors

#### Air Quality Sensors - BACnet and Modbus

#### Housing Finishes







Optimum White

Optimum Black

Medium White

#### **User Interface Types**







Touchscreen

LCD with Buttons

Blank

#### The SpaceLogic SLP Series of air quality sensors for living space is a flexible multisensor platform for use with BAS controllers designed to accept BACnet or Modbus outputs. Housings are available in Medium matte white and Optimum faces available in black and white. All housing types are available with three user interface options: touchscreen, LCD with three buttons and blank. CO2 and temperature sensors are included with all SLP Series air quality sensors. Models with VOC sensors and relative humidity sensors are also available.

#### **Features**

- · Medium matte white housing or optimum glass panel housing available in white or
- · Field calibratable non-dispersive infrared CO2 sensor
- Replaceable RH element available in 1% & 2% with NIST certificate
- VOC sensor available
- Temperature output on all models
- 61 mm (2.4") backlit color touchscreen and LCD, three button display options available
- Digital temperature indication (0.1° display resolution of °F or °C) Digital humidity indication (0.1% RH display resolution)
- Digital CO2 indication (0 to 2000 ppm display resolution)
- Selectable temp, RH and fan speed setpoint
- Configurable screen/button lock and display timeout
- Override
- Selectable BACnet and Modbus outputs via RS-485
- 18-24 AWG screw terminals

#### Specifications

Input power	Class 2; 20 to 30 Vdc, 24 Vac, 50 to 60 Hz
Protocol output	BACnet or Modbus via RS-485, selectable
HS sensor	Thin-film capacitive, replaceable
Accuracy	±30 ppm ±3% of measured value
Output range	0 to 2000 ppm

#### **Available Products**

Model Number	Description	User Interface	CO2 / VOC	Humidity	Housing Finish
SLPBLC2	SLP Prem HSG CO2 LCD/3 Button	LCD / 3 Buttons	NDIR CO2	2% RH Sensor	Optimum, Black
SLPBLCV2	SLP Prem HSG CO2 LCD/3 Button	LCD / 3 Buttons	NDIR CO2 / VOC	2% RH Sensor	Optimum, Black
SLPBLCVX	SLP Prem HSG CO2 LCD/3 Button	LCD / 3 Buttons	NDIR CO2 / VOC	None	Optimum, Black
SLPBLCX	SLP Prem HSG CO2 LCD/3 Button	LCD / 3 Buttons	NDIR CO2	None	Optimum, Black
SLPBTC2	SLP Prem HSG CO2 Touchscreen	Touchscreen	NDIR CO2	2% RH Sensor	Optimum, Black
SLPBTCV2	SLP Prem HSG CO2 Touchscreen	Touchscreen	NDIR CO2 / VOC	2% RH Sensor	Optimum, Black
SLPBTCVX	SLP Prem HSG CO2 Touchscreen	Touchscreen	NDIR CO2 / VOC	None	Optimum, Black
SLPBTCX	SLP Prem HSG CO2 Touchscreen	Touchscreen	NDIR CO2	None	Optimum, Black
SLPBXC2	SLP Prem HSG CO2 Blank	None	NDIR CO2	2% RH Sensor	Optimum, Black
SLPBXCV2	SLP Prem HSG CO2 Blank	None	NDIR CO2 / VOC	2% RH Sensor	Optimum, Black
SLPBXCVX	SLP Prem HSG CO2 Blank	None	NDIR CO2 / VOC	None	Optimum, Black
SLPBXCX	SLP Prem HSG CO2 Blank	None	NDIR CO2	None	Optimum, Black
SLPSLC2	SLP CO2 LCD/3 Button	LCD / 3 Buttons	NDIR CO2	2% RH Sensor	Medium, White
SLPSLCV2	SLP CO2 LCD/3 Button	LCD / 3 Buttons	NDIR CO2 / VOC	2% RH Sensor	Medium, White
SLPSLCVX	SLP CO2 LCD/3 Button	LCD / 3 Buttons	NDIR CO2 / VOC	None	Medium, White

AIR QUALITY TRANSMITTERS schneider-electric.com | 30

### SpaceLogic Sensors

#### Air Quality Sensors - BACnet and Modbus (cont.)

#### Available Products (cont.)

Model Number	Description	User Interface	CO2 / VOC	Humidity	Housing Finish
SLPSLCX	SLP CO2 LCD/3 Button	LCD / 3 Buttons	NDIR CO2	None	Medium, White
SLPSTC2	SLP CO2 Touchscreen	Touchscreen	NDIR CO2	2% RH Sensor	Medium, White
SLPSTCV2	SLP CO2 Touchscreen	Touchscreen	NDIR CO2 / VOC	2% RH Sensor	Medium, White
SLPSTCVX	SLP CO2 Touchscreen	Touchscreen	NDIR CO2 / VOC	None	Medium, White
SLPSTCX	SLP CO2 Touchscreen	Touchscreen	NDIR CO2	None	Medium, White
SLPSXC2	SLP CO2 Blank	None	NDIR CO2	2% RH Sensor	Medium, White
SLPSXCV2	SLP CO2 Blank	None	NDIR CO2 / VOC	2% RH Sensor	Medium, White
SLPSXCVX	SLP CO2 Blank	None	NDIR CO2 / VOC	None	Medium, White
SLPSXCX	SLP CO2 Blank	None	NDIR CO2	None	Medium, White
SLPWLC2	SLP Prem HSG CO2 LCD/3 Button	LCD / 3 Buttons	NDIR CO2	2% RH Sensor	Optimum, White
SLPWLCV2	SLP Prem HSG CO2 LCD/3 Button	LCD / 3 Buttons	NDIR CO2 / VOC	2% RH Sensor	Optimum, White
SLPWLCVX	SLP Prem HSG CO2 LCD/3 Button	LCD / 3 Buttons	NDIR CO2 / VOC	None	Optimum, White
SLPWLCX	SLP Prem HSG CO2 LCD/3 Button	LCD / 3 Buttons	NDIR CO2	None	Optimum, White
SLPWTC2	SLP Prem HSG CO2 Touchscreen	Touchscreen	NDIR CO2	2% RH Sensor	Optimum, White
SLPWTCV2	SLP Prem HSG CO2 Touchscreen	Touchscreen	NDIR CO2 / VOC	2% RH Sensor	Optimum, White
SLPWTCVX	SLP Prem HSG CO2 Touchscreen	Touchscreen	NDIR CO2 / VOC	None	Optimum, White
SLPWTCX	SLP Prem HSG CO2 Touchscreen	Touchscreen	NDIR CO2	None	Optimum, White
SLPWXC2	SLP Prem HSG CO2 Blank	None	NDIR CO2	2% RH Sensor	Optimum, White
SLPWXCV2	SLP Prem HSG CO2 Blank	None	NDIR CO2 / VOC	2% RH Sensor	Optimum, White
SLPWXCVX	SLP Prem HSG CO2 Blank	None	NDIR CO2 / VOC	None	Optimum, White
SLPWXCX	SLP Prem HSG CO2 Blank	None	NDIR CO2	None	Optimum, White

#### Replaceable RH Elements

Model	RH Accuracy	Calibration Certificate	Description
SLXRHS1N	±1%	Χ	Replaceable RH Sensor, 1% w/NIST Cert
SLXRHS2N	±2%	Χ	Replaceable RH Sensor, 2% w/NIST Cert
SLXRHS2X	±2%		Replaceable RH Sensor, 2%

AIR QUALITY TRANSMITTERS schneider-electric.com | 31

### **SCD** Series

#### Duct



#### **SCD Series**

The SCD range of  ${\rm CO}_2$  transmitters with temperature sensing combines the option of adding a humidity transmitter into a single unit. Temperature sensing for all current platforms is available dependent on the model selected thus offering lower cost installation.

Outputs are user selectable, 0 ... 10 Vdc, 0 ... 5 Vdc or 4 ... 20 mA. The sensor is auto-calibrating using the Auto Baseline Calibration (ABC) feature and will sense  $\mathrm{CO}_2$  concentrations in the range 0 ... 2000 ppm with an accuracy of  $\pm 2\%$  of measured value.

The transmitter also include a relay that will switch at 800/1000 or 1200 ppm dependent on internal switch settings.

Replacement humidity tips are available including a 2% NIST traceable tip. If calibration is required, order the standard product and the replacement 2% tip.

Thermistor table: See Appendix C, table B

#### Specifications

Input voltage	24 Vac/20 36 Vdc
Analog output	4 20 mA, 0 5 Vdc or 0 10 Vdc
Current draw	40 150 mA (dependent on input voltage)

Duct mounted	CO2	sensor	with:
--------------	-----	--------	-------

Part number	Model number		Duct mounte	d CO <sub>2</sub> sen	sor with:	
	Model Humber	Temp	2% RH	LCD	System	
5152300000	SCD110	Х			1.8 kΩ	
5152302000	SCD110-D	Х		Х	1.8 kΩ	
5152304000	SCD110-H	Х	Х		1.8 kΩ	
5152306000	SCD110-D-H	Х	Х	Х	1.8 kΩ	
5152308000	SCD210	Х			10 kΩ T2	
5152310000	SCD210-D	Х		Х	10 kΩ T2	
5152312000	SCD210-H	Х	Х		10 kΩ T2	
5152314000	SCD210-D-H	Х	Х	Х	TAC I/NET 10 kΩ T2	
5152316000	SCD510	Х			10 kΩ T3	
5152318000	SCD510-D	Х		Х	10 kΩ T3	
5152320000	SCD510-H	Х	Х		10 kΩ T3	
5152322000	SCD510-D-H	Х	Х	Х	10 kΩ T3	
5152324000	SCD610	Х			10 kΩ T3 Resistor/Shunt	
5152326000	SCD610-D	Х		Х	10 kΩ T3 Resistor/Shunt	
5152328000	SCD610-H	Х	Х		10 kΩ T3 Resistor/Shunt	
5152330000	SCD610-D-H	Х	Х	Х	10 kΩ T3 Resistor/Shunt	
5152332000	SCD810	Х			10 kΩ T3 with Shunt	
5152334000	SCD810-D	Х		Х	10 kΩ T3 with Shunt	
5152336000	SCD810-H	Х	Х		10 kΩ T3 with Shunt	
5152338000	SCD810-D-H	Х	Х	Х	10 kΩ T3 with Shunt	
5152339010	HS2NX	Replaceable R	Replaceable RH Element, 2%, NIST			
5152339000	HS2XX	Replaceable R	H Element, 2%			



### SpaceLogic Sensors

#### **Humidity Sensors - Analog**

#### Housing Finishes







Optimum White Optimum Black

The SpaceLogic SLA Series of humidity sensors for living space is a flexible multisensor platform for use with BAS controllers designed to accept 4 to 20mA, 0 to 5Vdc or 0 to 10Vdc outputs. Housings are available in Medium matte white and Optimum faces available in black and white. All housing types are available with three user interface options: touchscreen, LCD with three buttons and blank. Humidity and temperature sensors are included with all SLA Series air quality sensors.

The SpaceLogic SLA Series replaces the SHR Series which retires in December 2021. The SLA is compatible with key legacy SE controllers. Reference the Living Space Sensor Selection Guide (F-28170) for specific application notes.

#### **User Interface Types**







Touchscreen

LCD with Buttons

Blank

#### **Features**

- Medium matte white housing or optimum glass panel housing available in white or black
- Replaceable RH element available in 1% & 2% with NIST certificate
- Analog temperature transmitter output on all models
- 61 mm (2.4") backlit color touchscreen and LCD, three button display options available
- Digital temperature indication (0.1° display resolution of °F or °C)
- Digital humidity indication (0.1% RH display resolution)
- Selectable temp, RH and fan speed setpoint (0-10V)
- Configurable screen/button lock and display timeout
- Override
- Selectable 4 to 20mA, 0 to 5V and 0 to 10V analog outputs
- 18-24 AWG screw terminals

#### **Specifications**

Input power	Class 2; 20 to 30 Vdc, 24 Vac, 50 to 60 Hz
Analog output	Selectable 4 to 20 mA, 0 to 5 V, 0 to 10 V
HS sensor	Thin-film capacitive, replaceable
Accuracy	±2% from 10 to 80% RH @ 25°C (77 °F)
Output range	0 to 100% RH

#### **Available Products**

Model	RH	Temp	Housing	User Interface
SLAWTX2	Χ	Χ	Optimum White	Touchscreen
SLAWLX2	Χ	Χ	Optimum White	LCD / 3 Buttons
SLAWXX2	Х	Х	Optimum White	Blank
SLABTX2	Χ	Χ	Optimum Black	Touchscreen
SLABLX2	Х	Х	Optimum Black	LCD / 3 Buttons
SLABXX2	Х	Х	Optimum Black	Blank
SLASTX2	Х	Х	Medium White	Touchscreen
SLASLX2	Х	Х	Medium White	LCD / 3 Buttons
SLASXX2	X	Х	Medium White	Blank

#### Replaceable RH Elements

Model	RH Accuracy	Calibration Certificate	Description
SLXRHS1N	±1%	Χ	Replaceable RH Sensor, 1% w/NIST Cert
SLXRHS2N	±2%	Χ	Replaceable RH Sensor, 2% w/NIST Cert
SLXRHS2X	±2%		Replaceable RH Sensor, 2%

### SpaceLogic Sensors

#### **Humidity Sensors - BACnet and Modbus**

#### **Housing Finishes**







Optimum White

White Optimum Black

Medium White

#### **User Interface Types**







Touchscreen

LCD with Buttons

Blank

The SpaceLogic SLP Series of humidity sensors for living space is a flexible multisensor platform for use with BAS controllers designed to accept BACnet MSTP or Modbus outputs. Housings are available in Medium matte white and Optimum faces available in black and white. All housing types are available with three user interface options: touchscreen, LCD with three buttons and blank. Humidity and temperature sensors are included with all SLP Series air quality sensors.

#### Features

- Medium matte white housing or optimum glass panel housing available in white or black
- Replaceable RH element available in 1% & 2% with NIST certificate
- Temperature transmitter output on all models 61 mm (2.4") backlit color touch screen and LCD, three button display options available
- Digital temperature indication (0.1° display resolution of °F or °C)
- Digital humidity indication (0.1% RH display resolution)
- Selectable temp, RH and fan speed setpoint (0-10V)
- Configurable screen/button lock and display timeout
- Override
- Selectable BACnet and Modbus outputs via RS-485
- 18-24 AWG screw terminals

#### **Specifications**

Input power	Class 2; 20 to 30 Vdc, 24 Vac, 50 to 60 Hz
Protocol output	BACnet or Modbus via RS-485, selectable
HS sensor	Thin-film capacitive, replaceable
Accuracy	±2% from 10 to 80% RH @ 25°C (77 °F)
Output range	0 to 100% RH

#### **Available Products**

RH	Temp	Housing	User Interface
X	X	Optimum White	Touchscreen
Χ	X	Optimum White	LCD / 3 Buttons
Χ	Χ	Optimum White	Blank
Х	Х	Optimum Black	Touchscreen
Х	Х	Optimum Black	LCD / 3 Buttons
Х	Х	Optimum Black	Blank
Х	X	Medium White	Touchscreen
Х	Х	Medium White	LCD / 3 Buttons
Х	Х	Medium White	Blank
	X X X X X X	X X X X X X X X X X X X X X X X X X X	X X Optimum White X X Optimum White X X Optimum White X X Optimum Black X X Optimum Black X X Optimum Black X X Medium White X X Medium White

#### Replaceable RH Elements

	RH	Calibration	
Model	Accuracy	Certificate	Description
SLXRHS1N	±1%	Χ	Replaceable RH Sensor, 1% w/NIST Cert
SLXRHS2N	±2%	Χ	Replaceable RH Sensor, 2% w/NIST Cert
SLXRHS2X	±2%		Replaceable RH Sensor, 2%

### SpaceLogic Sensors

# Duct Temperature and Humidity Sensor SHD100



#### SHD100

The SHD100 is an active sensor, which measures relative humidity (% RH) and converts the measurement into an electric current  $4\dots20$  mA or a voltage level  $0\dots10$  Vdc. SHD100 is intended for duct installation and is used for relative humidity measurement within air ducts. The transmitter is delivered as a complete unit, comprising an aluminium mounting flange with the sensing element, and an amplifier mounted in a separate housing.

The sensor has negligible hysteresis and is insensitive to dust as well as a wide range of chemicals. The housing accommodates a 20 mm dual-dimension conduit. A conduit gland nut is supplied with the unit.

Models with -T also include temperature measurement through use of a passive thermistor output suitable for connection to the appropriate controller system type.

Calibration certificates: See Appendix B

#### Specifications

Output	Selectable, 0 10 Vdc or 4 20 mA	
Range	0 95% RH	
Accuracy	±2%	
Supply	24 Vac/15 36 Vdc	

Part number	Model number	Description	System
006902321	SHD100	Duct Humidity Sensor	All (% RH only)
006902381	SHD101-T5	Duct Humidity + Temperature	SpaceLogic, Andover Continuum, TAC Vista, TAC Xenta

### SHO100

#### Outdoor



#### SHO100

The SHO100 is an active sensor, which measures relative humidity (% RH) and converts the measurement into an electric current 4 ... 20 mA or a voltage level of 0 ... 10 Vdc. The SHO series is intended for outdoor humidity measurement

Models with -T also include temperature measurement through use of a passive thermistor output suitable for connection to the appropriate controller system type.

Calibration certificates: See Appendix B

#### Specifications

Output	Selectable, 4 20 mA, 0 10 Vdc
Range	0 95% RH
Accuracy	±2%
Supply	24 Vac/15 36 Vdc

Part number	Model number	Description	System
006902361	SHO100	Outdoor Humidity Sensor	All (% RH only)
006902401	SHO101-T5	Outdoor Humidity + Temperature	SpaceLogic, Andover Continuum, TAC Vista, TAC Xenta

HUMIDITY TRANSMITTERS schneider-electric.com | 37

# SCP110/SCC110

### Pipe, Contact





### SCP110/SCC110

These devices are suitable for fixing to chilled pipework to sense and therefore take control action against the formation of condensation.

The SCP110 is designed for direct mounting onto pipe systems. The sensor element is mounted in the contact material below the housing.

The SCC110 has a remote sensor with a 2 m (6.56 ft.) wire. The sensor element is fitted into a sensor head made of aluminium.

Output	Relay contact (change-over), 250 Vac / 5 A, potential-free, contact material Ag/Ni 90/10
Range	Switching threshold adjustable 90 96% RH Mid-position equals 93% RH
Supply	24 Vac (±10%)/15 36 Vdc

Part number	Model number	Description
006902500 SCP110		Pipe Condensation Switch
006902510	SCC110	Contact Condensation Switch



THERMOSTATS AND CONTROLLERS schneider-electric.com | 39

## SpaceLogic Thermostat TC900 Series

### For Fan Coil Applications







The TC900 Series fan coil thermostats are optimized for office building, hotel, hospital and residential applications.

The TC900 Series can be used for 2-pipe or 4-pipe applications.

Available in three housing finishes: optimum (black glass display with capacitive buttons on a black or white base) or medium (white glass display with mechanical buttons on a white base).

The TC900 Series is both easy to operate and install. The devices feature microprocessor-based control and large backlit LCD screens which display operation status (cooling, heating, and ventilation), fan speed, room temperature and set-point.

#### **Features**

- Three housing options:
  - Optimum black glass on white housing with capacitive buttons
- Optimum black glass on black housing with capacitive buttons
- Medium white glass housing with mechanical buttons
- Large back-lit LCD screen
- Eco button for energy saving
- Button lockout function controls unauthorized operation
- Non-volatile memory (EEPROM) retains user settings during power loss
- Low temperature protection
- Standard 86 x 86 mm box for installation
- Alert function facilitates temperature sensor maintenance
- Optional Modbus communication
- · Deluxe models include:
- Sleep mode for energy savings
- Occupancy/card key input
- Real-time display
- Optional remote temperature sensor

Built-in sensing element	100 kΩ NTC, type 3
Accuracy	±1 °C
Set-point range	5 to 35 °C
Display range	0 to 50 °C (shown in 0.5 °C increments)
Operating temp.	0 to 50 °C
Operating humidity	5 to 95 %RH (non-condensing)
Power consumption	< 1.7 W
Power supply	90 to 240 Vac, 50/60Hz 24 Vac (models with suffix '-24')
Relay & load	Relay rating 5A Load rating 2A resistive, 1A inductive
Protection class	IP20
Housing	Flame-retardant PC
Dimensions	86 x 86 x 14.5 mm (3.40" x 3.40" x 0.57")
Wall box	BS wall box, min. 35 mm depth
Hole pitch	60 mm (standard)
Control Pollution Degree	Pollution Degree 2
Type of Operation	Type 1.B
Terminal Sizing	Max: 2 x 1.5 mm <sup>2</sup> or 1 x 2.5 mm <sup>2</sup> conductors

THERMOSTATS AND CONTROLLERS schneider-electric.com | 40

## SpaceLogic Thermostat TC900 Series

### For Fan Coil Applications (cont.)

### TC907 Series

Part Number	Application	Actuator Control	Deluxe Model	Fan Control	Input Voltage	Comm.	Housing
TC907-3A2LB	2-pipe	2-Position, on/off	No	3-Speed, Auto	90-240Vac	None	Optimum, Black
TC907-3A2P-24B	2-pipe	Proportional	No	3-Speed, Auto	24Vac	None	Optimum, Black
TC907-3A4LAB	4-pipe*	2-Position, on/off	No	3-Speed, Auto	90-240Vac	None	Optimum, Black
TC907-3A4LMAB	4-pipe*	2-Position, on/off	No	3-Speed, Auto	90-240Vac	Modbus	Optimum, Black
TC907-3A4DLSAB	4-pipe*	2-Position, on/off	Deluxe	3-Speed, Auto	90-240Vac	None	Optimum, Black
TC907-3A4DLMSAB	4-pipe*	2-Position, on/off	Deluxe	3-Speed, Auto	90-240Vac	Modbus	Optimum, Black
TC907-4FMSAB	4-pipe*	2-Position, on/off	Deluxe	ECM Fan 0-10V	90-240Vac	Modbus	Optimum, Black
TC907-3A4DPSAB	4-pipe*	Proportional	Deluxe	3-Speed, Auto	90-240Vac	None	Optimum, Black
TC907-3A4DPMSAB	4-pipe*	Proportional	Deluxe	3-Speed, Auto	90-240Vac	Modbus	Optimum, Black
TC907-3A4DPMSA-24B	4-pipe*	Proportional	Deluxe	3-Speed, Auto	24Vac	Modbus	Optimum, Black
TC907-3A2P-24	2-pipe	Proportional	No	3-Speed, Auto	24 Vac	None	Optimum, Black on White
TC907-3A2L	2-pipe	2-Position, on/off	No	3-Speed, Auto	90-240 Vac	None	Optimum, Black on White
TC907-4FMSA	4-pipe*	2-Position, on/off	Deluxe	ECM Fan 0-10V	90-240 Vac	Modbus	Optimum, Black on White
TC907-3A4LMA	4-pipe*	2-Position, on/off	No	3-Speed, Auto	90-240 Vac	Modbus	Optimum, Black on White
TC907-3A4LA	4-pipe*	2-Position, on/off	No	3-Speed, Auto	90-240 Vac	None	Optimum, Black on White
TC907-3A4DPSA	4-pipe*	Proportional	Deluxe	3-Speed, Auto	90-240 Vac	None	Optimum, Black on White
TC907-3A4DPMSA-24	4-pipe*	Proportional	Deluxe	3-Speed, Auto	24 Vac	Modbus	Optimum, Black on White
TC907-3A4DPMSA	4-pipe*	Proportional	Deluxe	3-Speed, Auto	90-240 Vac	Modbus	Optimum, Black on White
TC907-3A4DLSA	4-pipe*	2-Position, on/off	Deluxe	3-Speed, Auto	90-240 Vac	None	Optimum, Black on White
TC907-3A4DLMSA	4-pipe*	2-Position, on/off	Deluxe	3-Speed, Auto	90-240 Vac	Modbus	Optimum, Black on White
RS-03	10K Ohm NTC	Type 3 Remote Ser	nsor - 3m (	10 Pcs)**			

<sup>\*</sup> Can be changed from 4-pipe system with 2-wire motorized valve, to 2-pipe system with 3-wire motorized valve.

#### TC903 Series

Part Number	Application	Actuator Control	Deluxe Model	Fan Control	Input Voltage	Comm.	Housing
TC903-3A2P-24	2-pipe	Proportional	No	3-Speed, Auto	24 Vac	None	Medium, White
TC903-3A2L	2-pipe	2-Position, on/off	No	3-Speed, Auto	90-240 Vac	None	Medium, White
TC903-4FMSA	4-pipe*	2-Position, on/off	No	ECM Fan 0-10V	90-240 Vac	Modbus	Medium, White
TC903-3A4LMA	4-pipe*	2-Position, on/off	No	3-Speed, Auto	90-240 Vac	Modbus	Medium, White
TC903-3A4LA	4-pipe*	2-Position, on/off	No	3-Speed, Auto	90-240 Vac	None	Medium, White
TC903-3A4DPSA	4-pipe*	Proportional	Deluxe	3-Speed, Auto	90-240 Vac	None	Medium, White
TC903-3A4DPMSA-24	4-pipe*	Proportional	Deluxe	3-Speed, Auto	24 Vac	Modbus	Medium, White
TC903-3A4DPMSA	4-pipe*	Proportional	Deluxe	3-Speed, Auto	90-240 Vac	Modbus	Medium, White
TC903-3A4DLSA	4-pipe*	2-Position, on/off	Deluxe	3-Speed, Auto	90-240 Vac	None	Medium, White
TC903-3A4DLMSA	4-pipe*	2-Position, on/off	Deluxe	3-Speed, Auto	90-240 Vac	Modbus	Medium, White
RS-03	10K Ohm NT	C, Type 3 Remote Se	ensor - 3m	(10 Pcs)**			

<sup>\*</sup> Can be changed from 4-pipe system with 2-wire motorized valve, to 2-pipe system with 3-wire motorized valve.

<sup>\*\*</sup> RS-03 works with all models with an 'S' included in the model number ('DLSA', 'DLMSA', 'FMSA', etc.).

<sup>\*\*</sup> RS-03 works with all models with an 'S' included in the model number ('DLSA', 'DLMSA', 'FMSA', etc.).

THERMOSTATS AND CONTROLLERS schneider-electric.com | 41

# **Notes Page**





## **QSE Series**

### **Electromagnetic Flow Meters**



### **QSE Series**

The FLOMEC® QSE Series is a dependable, highly accurate electromagnetic flow meter designed for flow and usage monitoring in commercial applications.

The Noryl® housing and flow tube offer a lightweight, easyto-install mag meter that is resistant to heat (210 °F / 99 °C) and is compatible with many water-based liquid solutions (for installation on plastic pipes only).

The QSE Mag Meter monitors flow rate and total flow in a wide variety of applications including HVAC and water reclamation.

Meters without display are configured wirelessly using the FLOMEC® app. The app is available through the Google Play $^{\text{TM}}$  store, for Android systems only.

### **Specifications**

Fitting Size/Fitting Type	NPT, BSP, ½" 2" - NPT (male), BSP (male) (Rc thread) 3" and 4" 150# ANSI flanged, polymer
Recommeded Plastic Flange Bolt Torque	25 ftlbs. (33.89 N·m)
Pipe Sizes	1/2", 3/4", 1", 1-1/2", 2", 3", 4"
Pressure Rating	150 PSI @ 73 °F (10 BAR @ 23 °C)
Accuracy	±0.5% of reading between 0.25 fps 15 fps (see owner's manual for complete accuracy specs)
Operating Temp. Range	½" 2": 32 210 °F (0 98 °C) 3" 4": 32 180 °F (0 82 °C)
Ambient Temp. Range	0 140 °F (-18 60 °C)
Power Supply	Externally powered Voltage supply (min.): 12 Vdc or Vac Voltage supply (max.): 30 Vdc or Vac
Consumption	Max. current consumption: 150mA
Wetted Materials	Body: Noryl Electrodes: 316L SS Seals: NBR O-rings
Frequency Range (all sizes)	10Hz min., 3,000 Hz max. (with blind pulse out)
Calibration Report	Standard, NIST available
Approvals	NEMA 6P (pending), IP67, CE, NIST, NSF, Canadian Standards Association

Note: FLOMEC is a registered trademark of Great Plains Industries, Inc., the manufacturer of the devices shown.

# **QSE** Series

### Electromagnetic Flow Meter (cont.)

FLO-QSE05NPT42XXXA QSE05NPT42XXXA NoryI,MagFlowmeter,Display,pulse+4-20mA-out,1/2inch,NPT_outer-thd FLO-QSE05BSP42XXXA QSE05NPT42XXXA NoryI,MagFlowmeter,Display,pulse+4-20mA-out,3/4inch,NPT_outer-thd FLO-QSE07NPT42XXXA QSE07NPT42XXXA NoryI,MagFlowmeter,Display,pulse+4-20mA-out,3/4inch,NPT_outer-thd FLO-QSE07NPT42XXXA QSE07NPT42XXXA NoryI,MagFlowmeter,Display,pulse+4-20mA-out,3/4inch,NPT_outer-thd FLO-QSE10NPT42XXXA QSE0NPT42XXXA NoryI,MagFlowmeter,Display,pulse+4-20mA-out,3/4inch, NPT_outer-thd FLO-QSE10NPT42XXXA QSE10NPT42XXXA NoryI,MagFlowmeter,Display,pulse+4-20mA-out,1inch, NPT_outer-thd FLO-QSE15NPT42XXXD QSE15NPT42XXXD NoryI,MagFlowmeter,Display,pulse+4-20mA-out,1-1/2inch,NPT_outer-thd FLO-QSE15BSP42XXXD QSE20NPT42XXXD NoryI,MagFlowmeter,Display,pulse+4-20mA-out,1-1/2inch,BSP_outer-thd FLO-QSE20NPT42XXXD QSE20NPT42XXXD NoryI,MagFlowmeter,Display,pulse+4-20mA-out,2inch,NPT_outer-thd FLO-QSE20BSP42XXXD QSE20BSP42XXXD NoryI,MagFlowmeter,Display,pulse+4-20mA-out,2inch,BSP_outer-thd FLO-QSE30FAP42XXXB QSE30FAP42XXXB NoryI,MagFlowmeter,Display,pulse+4-20mA-out,3inch,flange FLO-QSE40FAP42XXXC QSE40FAP42XXXC NoryI,MagFlowmeter,Display,pulse+4-20mA-out,4inch,flange FLO-QSE05NPTQBQ11A QSE05NPTQBQ11A NoryI,MagBTUFlowmeter,Modbus+pulse-out,1/2inch,BSP_outer-thd FLO-QSE05BSPQBQ11A QSE05BSPQBQ11A NoryI,MagBTUFlowmeter,Modbus+pulse-out,1/2inch,BSP_outer-thd FLO-QSE07BSPQBQ11A QSE07BSPQBQ11A NoryI,MagBTUFlowmeter,Modbus+pulse-out,1/2inch,BSP_outer-thd FLO-QSE07BSPQBQ11A QSE07BSPQBQ11A NoryI,MagBTUFlowmeter,Modbus+pulse-out,1/2inch,BSP_outer-thd FLO-QSE07BSPQBQ11A QSE07BSPQBQ11A NoryI,MagBTUFlowmeter,Modbus+pulse-out,J/2inch,BSP_outer-thd FLO-QSE07BSPQBQ11A QSE07BSPQBQ11A NoryI,MagBTUFlowmeter,Modbus+pulse-out,J/2inch,BSP_outer-thd FLO-QSE07BSPQBQ11A QSE07BSPQBQ11A NoryI,MagBTUFlowmeter,Modbus+pulse-out,J/2inch,BSP_outer-thd
FLO-QSE05BSP42XXXA QSE05BSP42XXXA Noryl,MagFlowmeter,Display,pulse+4-20mA-out,1/2inch,BSP_outer-thd FLO-QSE07NPT42XXXA QSE07NPT42XXXA Noryl,MagFlowmeter,Display,pulse+4-20mA-out,3/4inch,NPT_outer-thd FLO-QSE07BSP42XXXA QSE07BSP42XXXA Noryl,MagFlowmeter,Display,pulse+4-20mA-out,3/4inch,BSP_outer-thd FLO-QSE10NPT42XXXA QSE10NPT42XXXA Noryl,MagFlowmeter,Display,pulse+4-20mA-out,1inch, NPT_outer-thd FLO-QSE10BSP42XXXA QSE10BSP42XXXA Noryl,MagFlowmeter,Display,pulse+4-20mA-out,1-inch, BSP_outer-thd FLO-QSE15NPT42XXXD QSE15NPT42XXXD Noryl,MagFlowmeter,Display,pulse+4-20mA-out,1-1/2inch,NPT_outer-thd FLO-QSE20NPT42XXXD QSE20NPT42XXXD Noryl,MagFlowmeter,Display,pulse+4-20mA-out,2inch,NPT_outer-thd FLO-QSE20BSP42XXXD QSE20NPT42XXXD Noryl,MagFlowmeter,Display,pulse+4-20mA-out,2inch,BSP_outer-thd FLO-QSE30FAP42XXXD QSE20BSP42XXXD Noryl,MagFlowmeter,Display,pulse+4-20mA-out,3inch,flange FLO-QSE40FAP42XXXB QSE30FAP42XXXB Noryl,MagFlowmeter,Display,pulse+4-20mA-out,3inch,flange FLO-QSE40FAP42XXXC QSE40FAP42XXXC Noryl,MagFlowmeter,Display,pulse+4-20mA-out,4inch,flange BTU without Display FLO-QSE05NPTQBQ11A QSE05NPTQBQ11A Noryl,MagBTUFlowmeter,Modbus+pulse-out,1/2inch,NPT_outer-thd FLO-QSE07NPTQBQ11A QSE05NPTQBQ11A Noryl,MagBTUFlowmeter,Modbus+pulse-out,1/2inch,BSP_outer-thd FLO-QSE07NPTQBQ11A QSE07NPTQBQ11A Noryl,MagBTUFlowmeter,Modbus+pulse-out,1/2inch,RSP_outer-thd
FLO-QSE07NPT42XXXA QSE07NPT42XXXA Noryl,MagFlowmeter,Display,pulse+4-20mA-out,3/4inch,NPT_outer-thd FLO-QSE10NPT42XXXA QSE07BSP42XXXA Noryl,MagFlowmeter,Display,pulse+4-20mA-out,3/4inch,BSP_outer-thd FLO-QSE10NPT42XXXA QSE10NPT42XXXA Noryl,MagFlowmeter,Display,pulse+4-20mA-out,1inch, NPT_outer-thd FLO-QSE10BSP42XXXA QSE10BSP42XXXA Noryl,MagFlowmeter,Display,pulse+4-20mA-out,1inch, BSP_outer-thd FLO-QSE15NPT42XXXD QSE15NPT42XXXD Noryl,MagFlowmeter,Display,pulse+4-20mA-out,1-1/2inch,NPT_outer-thd FLO-QSE15BSP42XXXD QSE15BSP42XXXD Noryl,MagFlowmeter,Display,pulse+4-20mA-out,1-1/2inch,BSP_outer-thd FLO-QSE20NPT42XXXD QSE20NPT42XXXD Noryl,MagFlowmeter,Display,pulse+4-20mA-out,2inch,NPT_outer-thd FLO-QSE20BSP42XXXD QSE20BSP42XXXD Noryl,MagFlowmeter,Display,pulse+4-20mA-out,3inch,flange FLO-QSE30FAP42XXXB QSE30FAP42XXXB Noryl,MagFlowmeter,Display,pulse+4-20mA-out,3inch,flange FLO-QSE40FAP42XXXC QSE40FAP42XXXC Noryl,MagFlowmeter,Display,pulse+4-20mA-out,4inch,flange BTU without Display FLO-QSE05NPTQBQ11A QSE05NPTQBQ11A Noryl,MagBTUFlowmeter,Modbus+pulse-out,1/2inch,BSP_outer-thd FLO-QSE07NPTQBQ11A QSE05NPTQBQ11A Noryl,MagBTUFlowmeter,Modbus+pulse-out,3/4inch,NPT_outer-thd FLO-QSE07NPTQBQ11A QSE07NPTQBQ11A Noryl,MagBTUFlowmeter,Modbus+pulse-out,3/4inch,NPT_outer-thd
FLO-QSE07BSP42XXXA QSE07BSP42XXXA Noryl,MagFlowmeter,Display,pulse+4-20mA-out,3/4inch,BSP_outer-thd FLO-QSE10NPT42XXXA QSE10NPT42XXXA Noryl,MagFlowmeter,Display,pulse+4-20mA-out,1inch, NPT_outer-thd FLO-QSE10BSP42XXXA QSE10BSP42XXXA Noryl,MagFlowmeter,Display,pulse+4-20mA-out,1inch, BSP_outer-thd FLO-QSE15NPT42XXXD QSE15NPT42XXXD Noryl,MagFlowmeter,Display,pulse+4-20mA-out,1-1/2inch,NPT_outer-thd FLO-QSE15BSP42XXXD QSE15BSP42XXXD Noryl,MagFlowmeter,Display,pulse+4-20mA-out,1-1/2inch,BSP_outer-thd FLO-QSE20NPT42XXXD QSE20NPT42XXXD Noryl,MagFlowmeter,Display,pulse+4-20mA-out,2inch,NPT_outer-thd FLO-QSE20BSP42XXXD QSE20BSP42XXXD Noryl,MagFlowmeter,Display,pulse+4-20mA-out,2inch,BSP_outer-thd FLO-QSE30FAP42XXXB QSE30FAP42XXXB Noryl,MagFlowmeter,Display,pulse+4-20mA-out,3inch,flange FLO-QSE40FAP42XXXC QSE40FAP42XXXC Noryl,MagFlowmeter,Display,pulse+4-20mA-out,4inch,flange BTU without Display FLO-QSE05NPTQBQ11A QSE05NPTQBQ11A Noryl,MagBTUFlowmeter,Modbus+pulse-out,1/2inch,NPT_outer-thd FLO-QSE05BSPQBQ11A QSE07NPTQBQ11A Noryl,MagBTUFlowmeter,Modbus+pulse-out,3/4inch,NPT_outer-thd FLO-QSE07NPTQBQ11A QSE07NPTQBQ11A Noryl,MagBTUFlowmeter,Modbus+pulse-out,3/4inch,NPT_outer-thd
FLO-QSE10NPT42XXXA QSE10NPT42XXXA NoryI,MagFlowmeter,Display,pulse+4-20mA-out,1inch, NPT_outer-thd FLO-QSE10BSP42XXXA QSE10BSP42XXXA NoryI,MagFlowmeter,Display,pulse+4-20mA-out,1inch, BSP_outer-thd FLO-QSE15NPT42XXXD QSE15NPT42XXXD NoryI,MagFlowmeter,Display,pulse+4-20mA-out,1-1/2inch,NPT_outer-thd FLO-QSE15BSP42XXXD QSE15BSP42XXXD NoryI,MagFlowmeter,Display,pulse+4-20mA-out,1-1/2inch,BSP_outer-thd FLO-QSE20NPT42XXXD QSE20NPT42XXXD NoryI,MagFlowmeter,Display,pulse+4-20mA-out,2inch,NPT_outer-thd FLO-QSE20BSP42XXXD QSE20BSP42XXXD NoryI,MagFlowmeter,Display,pulse+4-20mA-out,2inch,BSP_outer-thd FLO-QSE30FAP42XXXB QSE30FAP42XXXB NoryI,MagFlowmeter,Display,pulse+4-20mA-out,3inch,flange FLO-QSE40FAP42XXXC QSE40FAP42XXXC NoryI,MagFlowmeter,Display,pulse+4-20mA-out,4inch,flange BTU without Display FLO-QSE05NPTQBQ11A QSE05NPTQBQ11A NoryI,MagBTUFlowmeter,Modbus+pulse-out,1/2inch,NPT_outer-thd FLO-QSE05BSPQBQ11A QSE05BSPQBQ11A NoryI,MagBTUFlowmeter,Modbus+pulse-out,3/4inch,NPT_outer-thd FLO-QSE07NPTQBQ11A QSE07NPTQBQ11A NoryI,MagBTUFlowmeter,Modbus+pulse-out,3/4inch,NPT_outer-thd
FLO-QSE10BSP42XXXA QSE10BSP42XXXA NoryI,MagFlowmeter,Display,pulse+4-20mA-out,1inch, BSP_outer-thd FLO-QSE15NPT42XXXD QSE15NPT42XXXD NoryI,MagFlowmeter,Display,pulse+4-20mA-out,1-1/2inch,NPT_outer-thd FLO-QSE15BSP42XXXD QSE15BSP42XXXD NoryI,MagFlowmeter,Display,pulse+4-20mA-out,2inch,NPT_outer-thd FLO-QSE20NPT42XXXD QSE20NPT42XXXD NoryI,MagFlowmeter,Display,pulse+4-20mA-out,2inch,NPT_outer-thd FLO-QSE20BSP42XXXD QSE20BSP42XXXD NoryI,MagFlowmeter,Display,pulse+4-20mA-out,2inch,BSP_outer-thd FLO-QSE30FAP42XXXB QSE30FAP42XXXB NoryI,MagFlowmeter,Display,pulse+4-20mA-out,3inch,flange FLO-QSE40FAP42XXXC QSE40FAP42XXXC NoryI,MagFlowmeter,Display,pulse+4-20mA-out,4inch,flange BTU without Display FLO-QSE05NPTQBQ11A QSE05NPTQBQ11A NoryI,MagBTUFlowmeter,Modbus+pulse-out,1/2inch,NPT_outer-thd FLO-QSE05BSPQBQ11A QSE05BSPQBQ11A NoryI,MagBTUFlowmeter,Modbus+pulse-out,3/4inch,NPT_outer-thd FLO-QSE07NPTQBQ11A QSE07NPTQBQ11A NoryI,MagBTUFlowmeter,Modbus+pulse-out,3/4inch,NPT_outer-thd
FLO-QSE15NPT42XXXD QSE15NPT42XXXD Noryl,MagFlowmeter,Display,pulse+4-20mA-out,1-1/2inch,NPT_outer-thd FLO-QSE15BSP42XXXD QSE15BSP42XXXD Noryl,MagFlowmeter,Display,pulse+4-20mA-out,1-1/2inch,BSP_outer-thd FLO-QSE20NPT42XXXD QSE20NPT42XXXD Noryl,MagFlowmeter,Display,pulse+4-20mA-out,2inch,NPT_outer-thd FLO-QSE20BSP42XXXD QSE20BSP42XXXD Noryl,MagFlowmeter,Display,pulse+4-20mA-out,2inch,BSP_outer-thd FLO-QSE30FAP42XXXB QSE30FAP42XXXB Noryl,MagFlowmeter,Display,pulse+4-20mA-out,3inch,flange FLO-QSE40FAP42XXXC QSE40FAP42XXXC Noryl,MagFlowmeter,Display,pulse+4-20mA-out,4inch,flange BTU without Display FLO-QSE05NPTQBQ11A QSE05NPTQBQ11A Noryl,MagBTUFlowmeter,Modbus+pulse-out,1/2inch,NPT_outer-thd FLO-QSE05BSPQBQ11A QSE05NPTQBQ11A Noryl,MagBTUFlowmeter,Modbus+pulse-out,1/2inch,BSP_outer-thd FLO-QSE07NPTQBQ11A QSE07NPTQBQ11A Noryl,MagBTUFlowmeter,Modbus+pulse-out,3/4inch,NPT_outer-thd
FLO-QSE15BSP42XXXD QSE15BSP42XXXD NoryI,MagFlowmeter,Display,pulse+4-20mA-out,1-1/2inch,BSP_outer-thd FLO-QSE20NPT42XXXD QSE20NPT42XXXD NoryI,MagFlowmeter,Display,pulse+4-20mA-out,2inch,NPT_outer-thd FLO-QSE20BSP42XXXD QSE20BSP42XXXD NoryI,MagFlowmeter,Display,pulse+4-20mA-out,2inch,BSP_outer-thd FLO-QSE30FAP42XXXB QSE30FAP42XXXB NoryI,MagFlowmeter,Display,pulse+4-20mA-out,3inch,flange FLO-QSE40FAP42XXXC QSE40FAP42XXXC NoryI,MagFlowmeter,Display,pulse+4-20mA-out,4inch,flange  BTU without Display FLO-QSE05NPTQBQ11A QSE05NPTQBQ11A NoryI,MagBTUFlowmeter,Modbus+pulse-out,1/2inch,NPT_outer-thd FLO-QSE05BSPQBQ11A QSE05NPTQBQ11A NoryI,MagBTUFlowmeter,Modbus+pulse-out,1/2inch,BSP_outer-thd FLO-QSE07NPTQBQ11A QSE07NPTQBQ11A NoryI,MagBTUFlowmeter,Modbus+pulse-out,3/4inch,NPT_outer-thd
FLO-QSE20NPT42XXXD QSE20NPT42XXXD Noryl,MagFlowmeter,Display,pulse+4-20mA-out,2inch,NPT_outer-thd FLO-QSE20BSP42XXXD QSE20BSP42XXXD Noryl,MagFlowmeter,Display,pulse+4-20mA-out,2inch,BSP_outer-thd FLO-QSE30FAP42XXXB QSE30FAP42XXXB Noryl,MagFlowmeter,Display,pulse+4-20mA-out,3inch,flange FLO-QSE40FAP42XXXC QSE40FAP42XXXC Noryl,MagFlowmeter,Display,pulse+4-20mA-out,4inch,flange BTU without Display FLO-QSE05NPTQBQ11A QSE05NPTQBQ11A Noryl,MagBTUFlowmeter,Modbus+pulse-out,1/2inch,NPT_outer-thd FLO-QSE05BSPQBQ11A QSE05BSPQBQ11A Noryl,MagBTUFlowmeter,Modbus+pulse-out,1/2inch,BSP_outer-thd FLO-QSE07NPTQBQ11A QSE07NPTQBQ11A Noryl,MagBTUFlowmeter,Modbus+pulse-out,3/4inch,NPT_outer-thd
FLO-QSE20BSP42XXXD QSE20BSP42XXXD NoryI,MagFlowmeter,Display,pulse+4-20mA-out,2inch,BSP_outer-thd FLO-QSE30FAP42XXXB QSE30FAP42XXXB NoryI,MagFlowmeter,Display,pulse+4-20mA-out,3inch,flange FLO-QSE40FAP42XXXC QSE40FAP42XXXC NoryI,MagFlowmeter,Display,pulse+4-20mA-out,4inch,flange BTU without Display FLO-QSE05NPTQBQ11A QSE05NPTQBQ11A NoryI,MagBTUFlowmeter,Modbus+pulse-out,1/2inch,NPT_outer-thd FLO-QSE05BSPQBQ11A QSE05NPTQBQ11A NoryI,MagBTUFlowmeter,Modbus+pulse-out,1/2inch,BSP_outer-thd FLO-QSE07NPTQBQ11A QSE07NPTQBQ11A NoryI,MagBTUFlowmeter,Modbus+pulse-out,3/4inch,NPT_outer-thd
FLO-QSE30FAP42XXXB QSE30FAP42XXXB NoryI,MagFlowmeter,Display,pulse+4-20mA-out,3inch,flange FLO-QSE40FAP42XXXC QSE40FAP42XXXC NoryI,MagFlowmeter,Display,pulse+4-20mA-out,4inch,flange  BTU without Display FLO-QSE05NPTQBQ11A QSE05NPTQBQ11A NoryI,MagBTUFlowmeter,Modbus+pulse-out,1/2inch,NPT_outer-thd FLO-QSE05BSPQBQ11A QSE05BSPQBQ11A NoryI,MagBTUFlowmeter,Modbus+pulse-out,1/2inch,BSP_outer-thd FLO-QSE07NPTQBQ11A QSE07NPTQBQ11A NoryI,MagBTUFlowmeter,Modbus+pulse-out,3/4inch,NPT_outer-thd
FLO-QSE40FAP42XXXC QSE40FAP42XXXC NoryI,MagFlowmeter,Display,pulse+4-20mA-out,4inch,flange  BTU without Display  FLO-QSE05NPTQBQ11A QSE05NPTQBQ11A NoryI,MagBTUFlowmeter,Modbus+pulse-out,1/2inch,NPT_outer-thd  FLO-QSE05BSPQBQ11A QSE05BSPQBQ11A NoryI,MagBTUFlowmeter,Modbus+pulse-out,1/2inch,BSP_outer-thd  FLO-QSE07NPTQBQ11A QSE07NPTQBQ11A NoryI,MagBTUFlowmeter,Modbus+pulse-out,3/4inch,NPT_outer-thd
BTU without Display  FLO-QSE05NPTQBQ11A QSE05NPTQBQ11A NoryI,MagBTUFlowmeter,Modbus+pulse-out,1/2inch,NPT_outer-thd  FLO-QSE05BSPQBQ11A QSE05BSPQBQ11A NoryI,MagBTUFlowmeter,Modbus+pulse-out,1/2inch,BSP_outer-thd  FLO-QSE07NPTQBQ11A QSE07NPTQBQ11A NoryI,MagBTUFlowmeter,Modbus+pulse-out,3/4inch,NPT_outer-thd
FLO-QSE05NPTQBQ11A QSE05NPTQBQ11A Noryl,MagBTUFlowmeter,Modbus+pulse-out,1/2inch,NPT_outer-thd FLO-QSE05BSPQBQ11A QSE05BSPQBQ11A Noryl,MagBTUFlowmeter,Modbus+pulse-out,1/2inch,BSP_outer-thd FLO-QSE07NPTQBQ11A QSE07NPTQBQ11A Noryl,MagBTUFlowmeter,Modbus+pulse-out,3/4inch,NPT_outer-thd
FLO-QSE05BSPQBQ11A QSE05BSPQBQ11A Noryl,MagBTUFlowmeter,Modbus+pulse-out,1/2inch,BSP_outer-thd FLO-QSE07NPTQBQ11A QSE07NPTQBQ11A Noryl,MagBTUFlowmeter,Modbus+pulse-out,3/4inch,NPT_outer-thd
FLO-QSE07NPTQBQ11A QSE07NPTQBQ11A Noryl,MagBTUFlowmeter,Modbus+pulse-out,3/4inch,NPT_outer-thd
FLO-QSE07BSPQBQ11A QSE07BSPQBQ11A Noryl,MagBTUFlowmeter,Modbus+pulse-out,3/4inch,BSP_outer-thd
FLO-QSE10NPTQBQ11A QSE10NPTQBQ11A Noryl, MagBTUFlowmeter, Modbus+pulse-out, 1inch, NPT_outer-thd
FLO-QSE10BSPQBQ11A QSE10BSPQBQ11A Noryl,MagBTUFlowmeter,Modbus+pulse-out,1inch,BSP_outer-thd
FLO-QSE15NPTQBQ11A QSE15NPTQBQ11A Noryl,MagBTUFlowmeter,Modbus+pulse-out,1-1/2inch,NPT_outer-thd
FLO-QSE15BSPQBQ11A QSE15BSPQBQ11A Noryl,MagBTUFlowmeter,Modbus+pulse-out,1-1/2inch,BSP_outer-thd
FLO-QSE20NPTQBQ11A QSE20NPTQBQ11A Noryl,MagBTUFlowmeter,Modbus+pulse-out,2inch,NPT_outer-thd
FLO-QSE20BSPQBQ11A QSE20BSPQBQ11A Noryl,MagBTUFlowmeter,Modbus+pulse-out,2inch,BSP_outer-thd
FLO-QSE30FAPQBQ12B QSE30FAPQBQ12B Noryl,MagBTUFlowmeter,Modbus+pulse-out,3inch,Flange
FLO-QSE40FAPQBQ12C QSE40FAPQBQ12C Noryl,MagBTUFlowmeter,Modbus+pulse-out,4inch,Flange

## 02 Series

### **Electronic Flow Meters with Scaled Pulse Output**



### 02 Series

The FLOMEC® 02 Series is a lightweight, accurate and reliable turbine meter. Choose the 02 Series for thin viscosity fluid applications (for installation on plastic pipes only).

- Aluminum or nylon housing
- Virtually maintenance free
- Display powered by two AAA batteries
- Offers one pulse per unit (gallons or liters)

### Specifications

Flow Rate	1 inch / BSPT (female) 1 inch / NPT (female)
	3 30 GPM 11 113 LPM
Accuracy (% of Reading)	± 5.0%
Pressure Rating	150 PSIG / 10.3 BAR
Operating Temperature Range	14 130 °F (-10 55 °C)
	Open Collector (also known as NPN or Current Sinking)
Pulse Duration	250 msec
Pulse Amplitude	5 30 Vdc
Scaling	One pulse per gallon or liter
Cable Length	5 ft. (1.5 m)
	Housing: Aluminum Bearings: Ceramic Shaft: Tungsten carbide Rotor: Nylon Rings: 316 stainless steel Signal generator: Ferrite
	Housing: Nylon Bearings: Ceramic Shaft: Tungsten carbide Rotor: Nylon Rings: 316 stainless steel Signal generator: Ferrite
Limited Warranty	2 years
Approvals	CE

Part number	Manufacturer's part number	Description
FLO-02N31GM	02N31GM	Nylon flow meter, digital pulse, 1-inch NPT inner, gallons, display
FLO-02N12LM	02N12LM	Nylon flow meter,digital pulse, 1 inch BSPT inner, liters, display
FLO-02A31GM	02A31GM	Aluminum flow meter, digital pulse, 1-inch NPT inner, gallons, display
FLO-02A12LM	02A12LM	Aluminum flow meter, digital pulse, 1-inch BSPT inner, liters, display

Note: FLOMEC is a registered trademark of Great Plains Industries, Inc., the manufacturer of the devices shown.



### K Series Ultrasonic

### **Heat-Cool Meters**



**KD** Series



KE Series

The K Series Ultrasonic Heat-Cool Metering Series is designed to operate effectively with many Schneider Eletric Buildings BMS systems using communication with LON, M-Bus, Modbus, BACnet or as pulse output.

The K Series meters are designated as KD (deluxe) and KE (economy) models. KD meters offer a feature-rich solution for heat, cool and flow metering. KE models offer fewer features at a lower price point.

Heat metering is an essential way to monitor and save energy and offers a reliable way to determine heat energy consumed in offices and buildings. Versions for hot and chilled water are available.

In many cases, it is not adequate to simply monitor energy supplied by utility companies using primary meters. Secondary metering offers valuable information that can be used to manage consumption, target potential energy savings and assign accurate costs to individual energy users.

These flow meters use the ultrasonic method to provide accuracy. Patented technology and no moving parts means that these devices have low maintenance requirements.

#### Specifications

•	
Operating Environment	
Ambient temperature range	5 to 55 °C (41 to 131 °F)
Fluid temperature	2 to 130 °C (37 to 266 °F)
Accuracy	KD: Flow 1%, Temperature 4% KE: Flow 2%, Temperature 4%
Power supply	24 Vac (or 230 Vac option)
Flow range	KD: 1.5 to 250 m <sup>3</sup> /h KE: 1.5 to 15 m <sup>3</sup> /h
Temperature sensor	2-wire
Measuring units	KD: mWh, kWh, GJ or Gcal KE: mWh, kWh or GJ
Module slots (select communication option)	KD: 2 slots, KE: 1 slot
Flow sensor cable length	KD: 2.5m*, KE: 1.5m
Battery**	D-cell***
Battery lifetime	Up to 16 years
Regulatory Information	
Protection class	KD: Calculator IP65, Flow sensor IP65 KE: Calculator IP54, Flow sensor IP68
Heat meter approval	MID, EN1434
Cool meter approval	BEK-1178, EN1434
Warranty	
Limited warranty	2 years

<sup>\*</sup> Cable extension accessory available to extend up to 10 m.

#### **Available Products**

Category

Meter Type

Pipe Reference

Flow Direction

D = Deluxe
E = Economy

H = Heat

C = Cool

K = Heat & Cool

F = Flow

See Pipe Reference Table for details.

F = Inflow

R = Return Flow

A0\*, 45\*, 50\*, 55\*, 60\*, 65\*

F = Flow

Example:
K D H 05 F

Note: Meters sold without communication modules. See the Options and Accessories table for options.

Shipped with a 24VAC power supply, temperature sensor set (1.5 meter cable) and temperature sensor pocket well set. See Options and Accessories table if a 230VAC power supply is needed.

<sup>\*\*</sup> Accessory, sold separately.

<sup>\*\*\*</sup> Communication limitations apply. See Options and Accessories table.

<sup>\*</sup> Deluxe products only.

## K Series Ultrasonic

### Heat-Cool Meters (cont.)

Pipe Reference Table

Pipe	KD Compatible	KE Compatible	qp nom. (m³/h)	qi min. (m³/h)	qs max. (m³/h)	Connection Size	Connection Type	Length (mm)	Meter Factor (pulses/liter)	Material (pipe connection)
00	Υ	Υ	1.5	0.015	3.0	G¾B (R½)	Threaded	110	100	Brass
05	Υ	Υ	2.5	0.025	5.0	G1B (R¾)	Threaded	190	60	Brass
10	Υ	Υ	3.5	0.035	7.0	G5/4B (R1)	Threaded	260	50	Brass
15	Υ	Υ	6	0.06	12	G5/4B (R1)	Threaded	260	25	Brass
20	Υ	Υ	6	0.06	12	DN25	Flange	260	25	Stainless steel
25	Υ	Υ	10	0.1	20	G2B (R1½)	Threaded	300	15	Brass
30	Υ	Υ	10	0.1	20	DN40	Flange	300	15	Stainless steel
35	Υ	Υ	15	0.15	30	DN50	Flange	270	10	Stainless steel
40	Υ	N	25	0.25	50	DN65	Flange	300	6	Stainless steel
45	Υ	N	40	0.4	80	DN80	Flange	300	5	Stainless steel
50	Υ	N	60	0.6	120	DN100	Flange	360	2.5	Stainless steel
55	Υ	N	100	1.0	200	DN100	Flange	360	1.5	Stainless steel
60	Υ	N	150	1.5	300	DN150	Flange	500	1.0	Stainless steel
65	Υ	Ν	250	2.5	500	DN150	Flange	500	0.6	Stainless steel

### Options and Accessories

Model	Option	Description	KD Compatible	KE Compatible
KA420A	X	Analog Output Module, Dual 4-20 mA	Υ	Υ
KABACN	X	BACnet MS/TP (RS-485) Output Module	Υ	Υ
KADLON	X	LON Output Module for Deluxe (D) Display	Υ	N
KAMBUS	X	Wired M-Bus Output Module	Υ	Υ
KAMODT	X	Modbus TCP (IP) Output Module	Υ	N
KAMODR	X	Modbus RTU (RS-485) Output Module	Υ	Υ
KAD230V		230 VAC Input Power Supply for Deluxe (D) Display	Υ	N
KAD24V		24 VAC Input Power Supply for Deluxe (D) Display	Υ	N
KAE230V		230 VAC Input Power Supply for Economy (E) Display	Y*	Υ
KAE24V		24 VAC Input Power Supply for Economy (E) Display	Y*	Υ
KABATD		D-Cell Battery With Cable and Connector	Y**	Y**
KASENA-H		Temperature Sensor Set, 1.5 m Cable for heat	Υ	Υ
KASENA-C		Temperature Sensor Set, 1.5 m Cable for cooling	Υ	Υ
KASENA-K		Temperature Sensor Set, 1.5 m Cable for heat-cooling	Υ	Υ
KASENB-H		Temperature Sensor Set, 3.0 m Cable for heat	Υ	Υ
KASENB-C		Temperature Sensor Set, 3.0 m Cable for cooling	Υ	Υ
KASENB-K		Temperature Sensor Set, 3.0 m Cable for heat-cooling	Υ	Υ
KASENC-H		Temperature Sensor Set, 5.0 m Cable for heat	Υ	N
KASENC-C		Temperature Sensor Set, 5.0 m Cable for cooling	Υ	N
KASENC-K		Temperature Sensor Set, 5.0 m Cable for heat-cooling	Υ	N
KASEND-H		Temperature Sensor Set, 10.0 m Cable for heat	Υ	N
KASEND-C		Temperature Sensor Set, 10.0 m Cable for cooling	Υ	N
KASEND-K		Temperature Sensor Set, 10.0 m Cable for heat-cooling	Υ	N
KAPO65		Temperature Sensor Pocket Well, R1/2 x 65 mm Long x 5.8 mm Diameter, S-Steel, Pair	Y	Υ
KAPO90		Temperature Sensor Pocket Well, R1/2 x 90 mm Long x 5.8 mm Diameter, S-Steel, Pair	Υ	Υ

## K Series Ultrasonic

### Heat-Cool Meters (cont.)

### Options and Accessories (cont.)

Model	Option	Description	KD Compatible	KE Compatible
KADBRK		Mounting Bracket for Deluxe (D) Display	Υ	Ν
KAEBRK		Wall Mounting Bracket for Economy (E) Display	N	Υ
KADCB05		Signal cable, extension, 5 meters, for Deluxe (D) Display	Υ	N
KADCB10		Signal cable, extension, 10 meters, for Deluxe (D) Display	Υ	N
KADBOX		Signal cable extender (joiner) box, for Deluxe (D) Display	Υ	N
KAOPTC		IR Optical to USB Data Cable	Υ	Υ
KA602KIT		Kit to connect legacy Cooling (MC) and Heat/Cool (MK) meters to a new generation calculator	Y	N
KADKCAL		Replacement calculator for Deluxe (KDKxxx) and legacy (MK with KA602KIT) Heat/Cool meters	Y	N
KADFCAL		Replacement calculator for Deluxe (KDFxxx) Flow meters	Υ	N
KADCCAL		Replacement calculator for Deluxe (KDCxxx) and legacy (MC with KA602KIT) Cooling meters	Y	N
KADHCAL		Replacement calculator for Deluxe (KDHxxx) and legacy (MH) Heating meters	Υ	N

<sup>\*</sup> Can be used with one communication module only.

\*\* Can be used with one Mbus communication module or without communication module only.

# **Notes Page**





### SpaceLogic Sensors

## Pressure - Dry Differential Analog EP Series Bluetooth® Enabled



#### **EP Series**

The EP transducer can measure either air pressure or velocity with the flip of a switch. The EP is available in three installation configurations: duct, panel or universal. Duct and panel models offer two pressure and velocity options: 0 ... 250 Pa/ 0 ... 15 m/s or 250 ... 2,500 Pa / 15 ... 30 m/s with four field-selectable sub-ranges. The universal model comes in one pressure/velocity range: 0 ... 2,500 Pa / 0 ... 35 m/s with up to seven field-selectable sub-ranges for pressure and eight for velocity. All variants are available with and without display. The EP Series has an IP65/NEMA 4 environmental rating and a 5-year warranty.

The Veris Sensors App provides the ability to connect to a device and configure a variety of field-selectable parameters remotely from a smartphone via Bluetooth wireless technology. The app allows users to create and store commonly used parameters that will reduce commissioning time and provide assurance that all parameters are properly configured with no call backs. The app can also create a trend log while connected, providing critical data for troubleshooting purposes. iOS® users can download the app through the iOS App Store on their smart device. Android users can download the app through the Google Play™ store.

#### **Specifications**

Media Compatibility	Dry or inert gas
Input Power	Three-wire Volt mode: 24 Vac or 12 30 Vdc*, Two-wire mA mode: 12-30 Vdc*
Output Power	Field-selectable: 2-wire, loop-powered 4-20 mA Minimum input voltage for 4-20 mA operation: 250 $\Omega$ loop = 12 Vdc; 500 $\Omega$ loop = 19 Vdc (DC only, clipped and capped), 24 Vac/dc or 3-wire 0-5V/0-10V Minimum load resistance for Volt operation: 5 k $\Omega$
301 Pressure Range	Pressure mode: Unidirectional: 25/50/100/250 Pa, switch selectable Bidirectional: ±25/±50/±100/±250 Pa, switch selectable Velocity mode: 2.5/5/10/15 m/s
301 Pressure Range	Pressure mode: Unidirectional: 250/500/1,000/2,500 Pa, switch selectable Bidirectional: ±250/±500/±1,000/±2,500 Pa, switch selectable Velocity mode: 15/20/25/30 m/s
305 Pressure Range	Pressure mode: Unidirectional: 25/50/100/250/500/1,000/2,500 Pa, switch selectable Bidirectional: ±25/±50/±100/±250/±500/±1,000/±2,500 Pa, switch selectable Velocity mode: 2.5/5/10/15/20/25/30/35 m/s
Response Time	Standard: T95 in 20 sec, Fast: T95 in 2 sec, DIP switch selectable
Mode	Unidirectional or bidirectional, DIP switch selectable
Display (Option)	Pressure mode: Signed 3-1/2 digit LCD, indicates pressure, overrange indicator Velocity mode: Signed 4-1/2 digit LCD, indicates velocity, overrange indicator
Proof Pressure	20,600 Pa
Burst Pressure	34,500 Pa

The Bluetooth word mark and logos are registered trademarks owned by Bluetooth SIG, Inc. and any use of such marks is under license by Schneider Electric.

## SpaceLogic Sensors

Pressure - Dry Differential Analog EP Series Bluetooth® Enabled (cont.)

### Specifications (cont.)

Pressure Mode Accuracy	±1% FS (combined linearity and hysteresis)
Velocity Mode Accuracy	±0.45 m/s plus 5% of measured value**
Temperature Effect	250 Pa models: 0.05%/°C; 2,500 Pa models: 0.01%/°C (Relative to 25 °C) 0 50 °C (32 122 °F)
Zero Drift (1 year)	250 Pa models: 2.5% FS typ.; 2,500 Pa models: 0.25% FS typ.
Zero Adjust	Pushbutton auto-zero and digital input (2-position terminal block)
Operating Environment	-20 to 60 °C (-4 to 140 °F)***
Altitude of Operation	0 3,000 m
Pollution Degree	2
Humidity Range	100% RH, non-condensing
Mounting Location	For indoor or outdoor use (display will not function below 0 °C (32 °F))
Fittings	Brass barb; 0.24" (6.1 mm) o.d.
Suggested Cable	Shielded: Belden #9939 (22 AWG) 3-wire multi-conductor (or similar) Belden #9940 (22 AWG) 4-wire multi-conductor (or similar) Belden #9939 (22 AWG) 5-wire multi-conductor (or similar) Unshielded: Belden #8443 (22 AWG) 3-wire multi-conductor (or similar) Belden #8444 (22 AWG) 4-wire multi-conductor (or similar) Belden #8445 (22 AWG) 5-wire multi-conductor (or similar)
Bluetooth Frequency Range	2.402 to 2.480 GHz (Bluetooth version 4.2)
Max. Output Power	0dBm
Environmental Rating	IP65, NEMA 4
Flammability Rating	UL 94 5VA fire retardant ABS, plenum rated
Limited Warranty	5 years

EMC Conformance: EN 61000-6-3 and A1, Class B, EN 61000-6-1, EN 61326-1 and EN 61326-2-3.

<sup>\*</sup> Class 2/II power source.

<sup>\*\*</sup> For measured values between 1 and 35 m/s.

<sup>\*\*\*</sup> Display will not function below 0 °C (32 °F).

## SpaceLogic Sensors

Pressure - Dry Differential Analog EP Series Bluetooth® Enabled (cont.)

Part number	Description
EPP301	Panel Mount, No Display, Pressure: 0 250 Pa, Velocity: 0 15m/s
EPP302	Panel Mount, No Display, 250 2,500 Pa, Velocity: 0 30m/s
EPP301LCD	Panel Mount, LCD Display, Pressure: 0 250 Pa, Velocity: 0 15m/s
EPP302LCD	Panel Mount, LCD Display, Pressure: 250 2,500 Pa, Velocity: 0 30m/s
EPD301	Duct Mount, No Display, Pressure: 0 250 Pa, Velocity: 0 15m/s
EPD302	Duct Mount, No Display , Pressure: 250 2,500 Pa, Velocity: 0 30m/s
EPD301LCD	Duct Mount, LCD Display, Pressure: 0 250 Pa, Velocity: 0 15m/s
EPD302LCD	Duct Mount, LCD Display, Pressure: 250 2,500 Pa, Velocity: 0 30m/s
EPU305	Universal Mount, No Display, Pressure: 0 2,500 Pa, Velocity: 0 35m/s
EPU305LCD	Universal Mount, LCD Display, Pressure: 0 2,500 Pa, Velocity: 0 0 35m/s

### Accessories

For velocity applications, use the VFXP Series air velocity/measurement probe or AA18, AA19 or AA20 velocity pitot tubes. For use with the EPP (panel) and EPU (universal) models in Velocity mode only. Sold separately.

Part number	Description
VFXP06	Air velocity measurement probe, 6 in. (15.24 cm) probe length
VFXP08	Air velocity measurement probe, 8 in. (20.32 cm) probe length
VFXP10	Air velocity measurement probe, 10 in. (25.40 cm) probe length
VFXP12	Air velocity measurement probe, 12 in. (30.48 cm) probe length
VFXP14	Air velocity measurement probe, 14 in. (35.56 cm) probe length

Part number	Description
AA18 Air velocitypitot tube, 8-5/8 in. (20.32 cm) probe length, 5/16 in. (0.79 cm) diameter	
AA19	Air velocity pitot tube, 12-5/8 in. (30.48 cm) probe length, 5/16 in. (0.79 cm) diameter
AA20	Air velocity pitot tube, 18-5/8 in. (45.72 cm) probe length, 5/16 in. (0.79 cm) diameter





## **SPP110**

### **Pressure Transmitter**



### SPP110

SPP110 pressure transmitters are intended for use in HVAC pipe systems to monitor pressure. The SPP110 is an electronic pressure transmitter that converts the measured pressure into an electric 0 ... 10 Vdc signal. The SPP110 is delivered with 2 m (6.56 ft) cable and a G1/2 in. adapter nut.

Medium: any medium suitable for stainless steel.

Output	3-wire, 0 10 Vdc
Ranges (kPa)	0 100, 0 250, 0 600, 0 1000, 0 1600, 0 2500, 0 4000
Accuracy	
Total of linearity, hysteresis and repeatability	±0.5% FS
Zero point residual voltage	< 50 mV
Supply	24 Vac/15 36 Vdc

Part number	Model number	Description
004702020	SPP110-100kPa	Wet Media Pressure Transmitter 0 100 kPa
004702040	SPP110-250kPa	Wet Media Pressure Transmitter 0 250 kPa
004702060	SPP110-600kPa	Wet Media Pressure Transmitter 0 600 kPa
004702080	SPP110-1000kPa	Wet Media Pressure Transmitter 0 1100 kPa
004702100	SPP110-1600kPa	Wet Media Pressure Transmitter 0 1600 kPa
004702120	SPP110-2500kPa	Wet Media Pressure Transmitter 0 2500 kPa
004702140	SPP110-4000kPa	Wet Media Pressure Transmitter 0 4000 kPa

### **SPW100**

### Differential Wet Pressure Transmitter



### SPW100

SPW differential wet pressure sensors utilise well proven ceramic technology. They have a low sensitivity to change in temperature and a high resistance to extreme temperatures.

Supplied with female plug type connector and rubber seal to provide IP65 protection when fitted and screwed.

Available both without display (models SPW1xx) and with display (models SPW1xx-D).

Output	3-wire, 0 10 Vdc	
Ranges (bar)	0 0.5, 0 1.0, 0 1.6, 0 2.5, 0 4.0, 0 6.0, 0 10 or 0 16.0.	
Total of linearity, hysteresis and repeatability	Max. ±1.25% FS	
Medium	Liquids and neutral gases	
Supply	24 Vac (±15%)/18 33 Vdc	
Mounting	Metal bracket and screws provided.	



Part number	Model number	Description
6552047000	SPW100	Differential Pressure Transmitter 0 0.5 bar
6552059000	SPW100-D	Differential Pressure Transmitter 0 0.5 bar with Display
6552048000	SPW102	Differential Pressure Transmitter 0 1 bar
6552060000	SPW102-D	Differential Pressure Transmitter 0 1 bar with Display
6552049000	SPW104	Differential Pressure Transmitter 0 1.6 bar
6552061000	SPW104-D	Differential Pressure Transmitter 0 1.6 bar with Display
6552050000	SPW106	Differential Pressure Transmitter 0 2.5 bar
6552062000	SPW106-D	Differential Pressure Transmitter 0 2.5 bar with Display
6552051000	SPW108	Differential Pressure Transmitter 0 4 bar
6552063000	SPW108-D	Differential Pressure Transmitter 0 4 bar with Display
6552052000	SPW110	Differential Pressure Transmitter 0 6 bar
6552064000	SPW110-D	Differential Pressure Transmitter 0 6 bar with Display
6552053000	SPW112	Differential Pressure Transmitter 0 10 bar
6552065000	SPW112-D	Differential Pressure Transmitter 0 10 bar with Display
6552054000	SPW114	Differential Pressure Transmitter 0 16 bar

## **SPP920**

### **Differential Pressure Switches**



### **SPP920**

SPP920 differential pressure switches are suitable for use with neutral and slightly aggressive liquids and gases.

Rugged construction with a high overpressure safety margin at both pressure connections of 10 bar (mbar models) and 20 bar (bar models).

They provide switching over a pressure range of 6 mbar through to 5.5 bar and are suitable for flow monitoring in heating or cooling applications and level monitoring.

### Specifications

Ranges	6 20, 15 60 or 40 200 mbar, 0.15 1, 1 3 or 2 5.5 bar	
Nominal voltage	250 Vac	
Nominal current	1 A (resistive), 0.5 A (inductive)	
Contact material	AgCdO	
Contact type	SPDT (changeover)	
Service life	Mechanically 10 <sup>6</sup> switching cycles	
Protection class	IP65	
Electrical connection	Screw terminals	
Cable gland	PG9	
Repeatability	±0.8 mbar (min.)	
Membrane	EPDM	

Part number	Model number	Description
004701100	SPP920-020	Differential Pressure Switch 6 20 mbar
004701110	SPP920-060	Differential Pressure Switch 15 60 mbar
004701120	SPP920-200	Differential Pressure Switch 40 200 mbar
004701130	SPP920-1000	Differential Pressure Switch 0.15 1 bar
004701140	SPP920-3000	Differential Pressure Switch 1 3 bar
004701150	SPP920-5500	Differential Pressure Switch 2 5.5 bar

Note that this is a Huba differential pressure switch Type 630. Class III product and technical support will be provided by Huba. Click link www.hubacontrol.com

## **SPP930**

### Relative Pressure Switches



#### **SPP930**

SPP930 relative pressure switches are suitable for the monitoring of both liquid and neutral gases in a variety of applications, including HVAC, manufacturing and process control.

Available in 2 models to cover a range from 120 ... 6000 mbar with high precision. The pressure diaphragm is made from EPDM material, with adjustable upper and lower switching points.

The pressure chamber itself is made of brass material with a single  $G^{1/4}$  thread pressure connection, making it suitable for installation in any orientation.

### Specifications

Ranges (mbar)	120 2200 or 1000 6000
Nominal voltage	250 Vac
Nominal current	6 A (resistive), 3 A (inductive)
Contact material	AgCdO
Contact type	SPDT (changeover)
Service life	Mechanically 10 <sup>6</sup> switching cycles
Protection class	IP54
Electrical connection	Screw terminals
Cable gland	PG11

Part number	Model number	Description
004701160	SPP930-2200	Relative Pressure Switch 120 2200 mbar
004701170	SPP930-6000	Relative Pressure Switch 1000 6000 mbar

Note that this is a Huba relative pressure switch Type 625. Class III product and technical support will be provided by Huba. Click link www.hubacontrol.com

### **SPD910**

### **Pressure Switches**



### SPD910

SPD910 is a relative and differential pressure switch suitable for use with air and neutral gases, for the monitoring of air ducts, filters and fans within ventilation systems.

Available in 4 models to cover a range from 20 ... 2000 Pa with high adjustment accuracy. Each model has an adjustable dial with clearly marked individual scale for easy adjustment of the swtiching set-point.

Supplied complete with 2 m (6.56 ft.) clear tubing plus 2 plastic pipe duct connectors and screws.

Ranges (Pa)	20 300, 50 500, 100 1000 or 500 2000
Nominal voltage	250 Vac
Nominal current	5 A (resistive), 1.2 A (inductive)
Contact material	Multi-layer gold plated
Contact type	SPDT (changeover)
Service life	Mechanically > 10 <sup>6</sup> switching cycles>
Protection class	IP54
Electrical connection	Screw terminals
Cable gland	PG11

Part number	Model number	Description
004701060	SPD910-300Pa	Differential Air Pressure Switch 20 300 Pa
004701070	SPD910-500Pa	Differential Air Pressure Switch 50 500 Pa
004701080	SPD910-1000Pa	Differential Air Pressure Switch 100 1000 Pa
004701090	SPD910-2000Pa	Differential Air Pressure Switch 500 2000 Pa

# **Notes Page**



CURRENT MONITORING schneider-electric.com | 65

### **Current Switches**







The Schneider Electric range of current switches delivers high performance, reliable current monitoring for applications including fan status, belt loss, and most Variable Speed Drive (VSD) applications. Current switches detect changes in a conductor's current/amperage and provide a digital output to Building Management System (BMS) controllers. The current switches are available in solid-core versions for new projects and split-core versions to accommodate retrofits.

### Specifications

Sensor power	Induced from monitored conductor
Frequency	50/60 Hz
Hysteresis	10% of set-point (typical)
Off state resistance	Open switch represents 1+ MΩ
On state resistance	Closed switch represents <200 mΩ
Agency approvals	CE: EN61010-1
Installation category	Cat. III, pollution degree 2

#### Solid-Core

Part number	Model number	Current/ Amperage range	Output ratings	Set-point
3240100000	H708-S6	1 135 A continuous	N.O. 1.0 A @ 30 Vac/dc, not polarity sensitive	Adjustable
3240101000	H709HV-S6	1 135 A continuous	N.O. 1.0 A @ 250 Vac, not polarity sensitive	Adjustable
3240106000	H800-S6	0.25 200 A continuous	N.O. 1.0 A @ 30 Vac/dc, not polarity sensitive	Fixed (0.25 A or less)

### Split-Core

Part number	Model number	Current/ Amperage range	Output ratings	Set-point
3240102000	H308-S6	0.75 50 A continuous	N.O. 1.0 A @ 30 Vac/dc, not polarity sensitive	Adjustable
3240103000	H608-S6	0.5 175 A continuous	N.O. 1.0 A @ 30 Vac/dc, not polarity sensitive	Adjustable
3240104000	H908-S6	2.5 135 A continuous	N.O. 1.0 A @ 30 Vac/dc, not polarity sensitive	Adjustable
3240105000	H909HV-S6	2.5 135 A continuous	N.O. 1.0 A @ 250 Vac, not polarity sensitive	Adjustable
3240108000	H300-S6	0.15 60 A continuous	N.O. 1.0 A @ 30 Vac/dc, not polarity sensitive	Fixed (0.15 A or less)
3240109000	H600-S6	0.15 200 A continuous	N.O. 1.0 A @ 30 Vac/dc, not polarity sensitive	Fixed (0.15 A or less)
3240110000	H900-S6	1.5 200 A continuous	N.O. 1.0 A @ 30 Vac/dc, not polarity sensitive	Fixed (1.5 A or less)

#### Accessories

Part number	Model number	Description
3240301000	AH01-S6	DIN rail adapter for H6/7/8/9xx-S6
3240302000	AH27-S6	DIN rail adapter for H3xx-S6

## H11D-S6

### **Current Switch**



### H11D-S6

The Schneider Electric H11D-S6 is an over-current and under-current switch intended for use with HVAC systems (i.e., fans or blowers). When the H11D-S6 is unpowered, the status output contacts are open. When the device is powered, the contacts close and remain closed during normal operation. The H11D-S6 learns the nominal amperage in the conductor, then monitors for amperage changes outside the range chosen using the slide switch. If the amperage goes out of the established range, the contacts open, raising an alarm in the system controller.

This alarm state persists until the amperage comes back to within range (5% of learned nominal rate below the upper trip limit or 5% of learned nominal rate above the lower trip limit of the learned nominal conditions) and remains within range for 30 seconds to ensure that the system has truly returned to normal operation. If load conditions change, use the reset button to send the H11D-S6 back into learning mode.

Sensor power	Induced by monitored conductor
Amperage range	60 Hz: 2.5 200 A Max. 50 Hz: 3.0 200 A Max.
Sensor output rating	N.O. 1.0 A@30 Vac/dc; not polarity sensitive
LCD backlight	Off at low currents; illuminates when monitored current exceeds 4.5 A; flashes during an alarm state while current remains above 4.5 A
Response Time	1 sec.
Insulation class	300 Vac RMS, insulated conductors only
Frequency	50/60 Hz
On-state resistance	≤1.0 Ω
Off-state resistance	≥1.0 MΩ
Accuracy	±2% FS
Set-point target range, Switch Setting A	±40% of learned nominal current; Max. learned current of 142 A to enable an upper trip limit at or below 200 A
Set-point Target Range, Switch Setting B	±60% of learned nominal current; Max. learned current of 125 A to enable an upper trip limit at or below 200 A
Switch Setting C	On/Off Status; contacts are closed while amperage is above 2.5 A
Alarm Reset Range	±5% of learned nominal current
Set-point Calibration Learn Period	30 sec.; self-learning, pushbutton reset
Normal-to-Alarm Output Delay	1 sec. maximum
Alarm-to-Normal Output Delay	30 sec. nominal
Agency approvals	CE: EN61010-1
Installation category	Cat. III, pollution degree 2

Part number	Model number
3240111000	H11D-S6

CURRENT MONITORING schneider-electric.com | 67

## H614-S6

### **Current Switch**



#### H614-S6

The Schneider Electric H614-S6 is a current-sensitive switching device designed for use with variable speed drive (VSD) systems. It is equipped with an auto-calibration feature that allows the device to distinguish between a reduced current/amp draw due to normal changes in frequency and an abnormal drop due to belt loss or other mechanical failures.

The H614-S6 is designed for HVAC fan and blower systems, as well as some pumping systems involving consistent viscosity liquids. If an H614-S6 is installed on one phase of the VSD, it detects changes in that phase that result from the VSD compensating for changes elsewhere in the system. Alternatively, for increased sensitivity, an H614-S6 can be used on all three phases for immediate detection of amperage changes anywhere in the system.

A change from the normal amperage and frequency profile in the monitored conductor will cause the resistance of the FET status output to change state, similar to the action of a mechanical switch. The status output is suitable for connection to building controllers or other appropriate data acquisition equipment operating at up to 30 volts. The H614-S6 requires no external power supply to generate its output.

Performance of the H614-S6 can be optimized through an optional step. When the H614-S6 is first powered and is in Learn Mode, manually cycle through each 5 Hz frequency band, allowing the VSD to remain at each band for 15 seconds.

Sensor power	Induced from monitored conductor
Amperage range	1.5 150 A Continuous
Sensor output rating	N.O. 1.0 A@30 Vac/dc
Response time	1 sec.
Insulation class	300 Vac RMS, insulated conductors only
Frequency	12 115 Hz
Alarm limits	±20% of learned current in every 5 Hz freq. band
Normal-to-Alarm status output delay	5 sec. max.
Alarm-to-Normal status output delay	1 sec. nominal
Off Delay	<30 sec (nominal)
Agency approvals	CE: EN61010-1
Installation category	Cat. III, pollution degree 2

Part number	Model number
3240112000	H614-S6

CURRENT MONITORING schneider-electric.com | 68

### **Current Transducers**





The Schneider Electric range of current transducers delivers high performance, reliable current monitoring for applications including fan status, belt loss, and most Variable Speed Drive (VSD) applications. Current transducers detect changes in a conductor's current/amperage and provide an analog output to Building Management System (BMS) controllers. The current transducers are available in solid-core versions for new projects and split-core versions to accommodate retrofits.

### Specifications

Response Time	2 sec.
Frequency	50/60 Hz
Accuracy	±2% FS from 10 100% of selected range
Agency approvals	CE: EN61010-1
Installation category	Cat. III, pollution degree 2

#### Solid-Core

Part number	Model number	Power	Amperage range	Output
3240201000	H721LC-S6	30 mA (Max.) @12 30 Vdc	0 10/20/40 A (selectable)	4 20 mA
3240202000	H721HC-S6	30 mA (Max.) @12 30 Vdc	0 50/100/200 A (selectable)	4 20 mA
3240204000	H722LC-S6	Induced from monitored conductor	0 10/20/40 A (selectable)	0 5 Vdc
3240205000	H722HC-S6	Induced from monitored conductor	0 50/100/200 A (selectable)	0 5 Vdc
3240212000	H822-S6	Induced from monitored conductor	0 10 A	0 5 Vdc
3240213000	H822-20-S6	Induced from monitored conductor	0 20 A	0 5 Vdc
3240206000	H723LC-S6	Induced from monitored conductor	0 10/20/40 A (selectable)	0 10 Vdc
3240207000	H723HC-S6	Induced from monitored conductor	0 50/100/200 A (selectable)	0 10 Vdc

#### Split-Core

Part number	Model number	Current/ amperage range	Output ratings	Set-point
3240203000	H921-S6	30 mA (Max.) @12 30 Vdc	0 30/60/120 A (selectable)	4 20 mA
3240210000	H221-S6	30 mA (Max.) @12 30 Vdc	0 100 A to 0 300 A (adjustable)	4 20 mA
3240211000	H321-S6	30 mA (Max.) @12 30 Vdc	0 300 A to 0 800 A (adjustable)	4 20 mA
3240208000	H922-S6	Powered from conductor	0 30/60/120 A (selectable)	0 5 Vdc
3240209000	H923-S6	Powered from conductor	0 20/100/150 A (selectable)	0 10 Vdc

# **Notes Page**



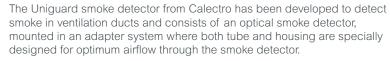
SMOKE DETECTORS schneider-electric.com | 71

### **UG-3** Series

### **Duct**







Fan assisted variant also available, along with a range of options such as covers, various lengths of venturi pipes and control units.

Part number	Model number	Description
6553034000	UG-3-A4O	Duct Smoke Detector Optical - 24 Vac/dc
6553036000	UG-3-A50	Duct Smoke Detector Optical - 230 Vac
6553028000	UG-3-0	Duct Smoke Detector Optical
6553038000	UG-3-O-F	Duct Smoke Detector Optical with Fan Pipe



### Accessories for Duct Smoke Detectors

Part number	Model number	Description
6553039000	UG-COVER	Protective Cover
6553049000	UG-MB	Mounting Bracket
9814000388	VR-0.6M	Venturi Pipe - 0.6 m
6553065000	VR-1.5M	Venturi Pipe - 1.5 m
6553066000	VR-2.8M	Venturi Pipe - 2.8 m
9814000311	VRF-2.8M	Venturi Pipe - 2.8 m Integrated Fan

 $\label{thm:commutation} \mbox{Technical documentation from $www.Calectro.com}$ 

SMOKE DETECTORS schneider-electric.com | 72

## **EVC/NS/ABAV** Series

### **Living Space**



The Calectro optical smoke detector can be used for both ventilation ducts and ceiling mount installations. The design of the detector makes it almost completely immune to high air speeds, dirt and radio frequency interference.

The detector is equipped with a bayonet mount, which makes it easy to fit and remove, either from the UB-6 ceiling terminal base or the Uniguard duct mounted housing of the UG-3 detector.

Part number	Model number	Description
6553014000	EVC-PY-DA	Optical Smoke Detector (including base UB-6)
6553041000	EVC-PY-DA/I	Optical Smoke Detector (detector head only)
6553048000	UB-6	Smoke Detector Terminal Base

Technical documentation from www.Calectro.com



#### Control Units for Smoke Detectors

These controllers are designed for DIN rail mounting. Relays operate on an active smoke alarm that can be used to stop ventilation fans and close fire dampers. Front LEDs provide local status including a service indication showing a need for sensor replacement.

Part number	Model number	Description
6553006000	ABAV-S3 24V	Control Unit 24 Vac/dc For use with EVC-PY-DA
6553007000	ABAV-S3 230V	Control Unit 230 Vac For use with EVC-PY-DA

Technical documentation from www.Calectro.com

SMOKE DETECTORS schneider-electric.com | 73

## PIR and CLA Series

### **Living Space**





### Occupancy Sensors

These motion sensors are primarily intended for use within ventilation and lighting control. By detecting activity in rooms, it is possible to control ventilation and lighting only when actually required, thus saving energy.

The PIR-TF-25-360 motion sensor has a lens which provides 360° coverage to ensure reliable motion detection.

The PIR-TFT-550-B provides a detection angle of 110° and can be installed on either ceiling or wall.

Part number	Model number	Description
6553055000	PIR-TF-25-360	Occupancy Sensor Ceiling 360°
6553070000	PIR-TFT-550-B	Occupancy Sensor Ceiling/Wall 110°

Technical documentation from www.Calectro.com





### Leakage Detection

For the monitoring of electrically conductive fluid leakage, such as water. Typical application within computer centres, archives, lofts or floor/ceiling structures.

The control unit measures the resistance in the sensor tape (CLA-ST) which consists of two conductors woven into a textile strip. The resistance changes when water comes into contact with the textile strip and the CLA activates an alarm

Part number	Model number	Description
6554001000	CLA-24/230V	Leakage Alarm Control Unit
6559501000	CLA-ST	Leakage Alarm Tape

Technical documentation from www.Calectro.com



LIGHT TRANSMITTERS schneider-electric.com | 75

## **SLR320**

### **Living Space**



### **SLR320**

The SLR320 electronic light transmitter converts a lux measurement into a 0  $\dots$  10 Vdc output signal or an electric current signal 4  $\dots$  20 mA. It has two sensitivity ranges to suit different light levels:

- 0 ... 400 lux (for controlling outdoor lighting)
- 0 ... 20k lux (for controlling sunshade systems)

The transmitter is delivered as a complete unit, comprising the sensing element, and an amplifier mounted in a housing. The transmitter is intended for wall mounting indoors. The sensitivity peak is for light at an angle of incidence of 0° to the perpendicular. The sensor has the same spectrum sensitivity peak as the human eye.

The SLR320 converts a lux measurement into a current signal  $4\dots20$  mA or an electric signal  $0\dots10$  Vdc; selectable by a link located on the PCB.

SLR320 – current mode	
Output	2-wire, 4 20 mA
Range	Selectable, 0 400 lux, 0 20,000 lux
Accuracy	±5%
Supply	15 36 Vdc
SLR320 – voltage mode	
Output	3-wire, 0 10 Vdc
Range	Selectable, 0 400 lux, 0 20,000 lux
Accuracy	±5%
Supply	24 Vac/15 36 Vdc

Part number	Model number	Description
006920630	SLR320	Living Space Light Sensor

LIGHT TRANSMITTERS schneider-electric.com | 76

### **SLO320**

### Outdoor



### **SLO320**

The SLO320 electronic light transmitter converts a lux measurement into an electric current (4 ... 20 mA) or voltage (0 ... 10 Vdc) signal. They have two sensitivity ranges to suit different light levels:

- 0 ... 400 lux (for controlling outdoor lighting)
- 0 ... 20k lux (for controlling sunshade systems)

The transmitter is delivered as a complete unit, comprising the sensing element and an amplifier mounted in a housing. The transmitter is intended for wall mounting. The sensitivity peak is for light at an angle of incidence of 0° to the perpendicular.

The sensor has the same spectrum sensitivity peak as the human eye. The SLO320 is an electronic light transmitter that converts a lux measurement into a current signal 4 ... 20 mA or an electric signal 0 ... 10 Vdc selectable by a link located on the PCB.

SLO320 – current mode	
Output	2-wire, 4 20 mA
Range	Selectable, 0 400 lux, 0 20,000 lux
Accuracy	±5%
Supply	15 36 Vdc
SLO320 – voltage mode	
Output	3-wire, 0 10 Vdc
Range	Selectable, 0 400 lux, 0 20,000 lux
Accuracy	±5%
Supply	15 36 Vdc

006920640 SLO320 Outdoor Light Sensor	Part number	Model number	Description
	006920640	SLO320	Outdoor Light Sensor

LIGHT TRANSMITTERS schneider-electric.com | 77

# **Notes Page**



## SpaceLogic Sensors

### **Duct Temperature Sensors**

STD100, 200, 660

Note: These products are subject to a withdrawal plan. Some are part of a maintenance and service plan. For details, please contact your local sales team.



#### STD100 & 200

STD 100 and 200 temperature sensors are intended for air duct mounting. The STD housing is equipped with a  $\varnothing$  20 mm (0.79 in.) cut-out for the cable, a 20 mm (0.79 in.) conduit gland nut and a mounting flange.

Accuracy: See Appendix A, tables A & B Calibration certificates: See Appendix B Thermistor table: See Appendix C, table A

Part number	Model number	Description	Probe length	System
5123002010	STD100-50	Duct Temperature Sensor	50 mm (1.97 in.)	TAC Vista, TAC Xenta
5123004010	STD100-100	Duct Temperature Sensor	100 mm (3.94 in.)	TAC Vista, TAC Xenta
5123006010	STD100-150	Duct Temperature Sensor	150 mm (5.91 in.)	TAC Vista, TAC Xenta
5123008010	STD100-200	Duct Temperature Sensor	200 mm (7.87 in.)	TAC Vista, TAC Xenta
5123010010	STD100-250	Duct Temperature Sensor	250 mm (9.84 in.)	TAC Vista, TAC Xenta
5123012010	STD100-300	Duct Temperature Sensor	300 mm (11.81 in.)	TAC Vista, TAC Xenta
5123014010	STD100-400	Duct Temperature Sensor	400 mm (15.75 in.)	TAC Vista, TAC Xenta
5123030010	STD200-50	Duct Temperature Sensor	50 mm (1.97 in.)	TAC I/NET
5123032010	STD200-100	Duct Temperature Sensor	100 mm (3.94 in.)	TAC I/NET
5123034010	STD200-150	Duct Temperature Sensor	150 mm (5.91 in.)	TAC I/NET
5123036010	STD200-200	Duct Temperature Sensor	200 mm (7.87 in.)	TAC I/NET
5123038010	STD200-250	Duct Temperature Sensor	250 mm (9.84 in.)	TAC I/NET
5123040010	STD200-300	Duct Temperature Sensor	300 mm (11.81 in.)	TAC I/NET
5123042010	STD200-400	Duct Temperature Sensor	400 mm (15.75 in.)	TAC I/NET



#### STD660

The STD660 temperature sensor is intended for air duct mounting, and has a telescopic probe extendable from 100 ... 300 mm (3.94 ... 11.81 in.). The STD660 housing is equipped with a  $\varnothing$  20 mm (0.79 in.) cut-out for the cable. A 20 mm (0.79 in.) conduit gland nut and a mounting flange are supplied with the product.

Accuracy: See Appendix A, table F Calibration certificates: See Appendix B Thermistor table: See Appendix C, table A

Part number	Model number	Description	Probe length	System
5126030000	STD660	Telescopic Duct Temp. Sensor	100 300 mm (3.94 11.81 in.)	Satchwell

## SpaceLogic Sensors

### **Duct Temperature Sensors**

### STD150, 670

Note: These products are subject to a withdrawal plan. Some are part of a maintenance and service plan. For details, please contact your local sales team.



#### STD150

The STD150 is intended for measuring air temperature in fan coil applications or exhaust ducts.

The sensors, which are made of stainless steel, are delivered with a 2 m (6.5 ft.) cable, PVC sheathed overall. Mounting details such as screw and clamp are included with the product.

Accuracy: See Appendix A, table A Calibration certificates: See Appendix B Thermistor table: See Appendix C, table A

Part number	Model number	Description	System
5123058000	STD150	Duct Temperature Sensor	TAC Vista TAC Xenta



#### STD670

The STD670 temperature sensor is intended for air duct mounting. The STD670 has  $1.5\ \mathrm{m}$  flying leads.

Accuracy: See Appendix A, table F Calibration certificates: See Appendix B Thermistor table: See Appendix C, table A

Part number	Model number	Description	System
5126040000	STD670	Duct Temperature Sensor	Satchwell

## SpaceLogic Sensors

### **Duct Averaging Temperature Transmitters**

### STD190, 290

Note: These products are subject to a withdrawal plan. Some are part of a maintenance and service plan. For details, please contact your local sales team.



#### STD190, 290

The STD190 and STD290 sensors are delivered as complete units that consist of a housing and a cable with four sensors located at  $0.5 \, \text{m}$  (1.6 ft.) intervals. The distance from the first sensor to the housing is  $2.5 \, \text{m}$  (8.2 ft.).

This mean-value temperature sensor contains four thermistors. It is is used for temperature measurement in air ducts and is mounted onto a grid or on wires suspended across a duct.

Accuracy: See Appendix A, table D Calibration certificates: See Appendix B Thermistor table: See Appendix C, table A

-	Part number	Model number	Description	System
	5123060010	STD190	Average Duct Temperature Sensor	TAC Vista TAC Xenta
	5123060020	STD290	Average Duct Temperature Sensor	TAC I/NET

## SpaceLogic Sensors

### **Immersion Temperature Sensors**

### STX120, 140

Note: These products are subject to a withdrawal plan. Some are part of a maintenance and service plan. For details, please contact your local sales team.



#### STX120

The sensor, which is made of stainless steel, is delivered with a 2 m (6.56 ft.) or 4 m (13.12 ft.) cable PVC sheathed overall. STX120 is intended for measuring water temperature in heating applications, mounted in a well/pocket.

Accuracy: See Appendix A, tables A, D Calibration certificates: See Appendix B Thermistor table: See Appendix C, table A

Part number	Model number	Description	System
5123302000	STX120-200	Immersion Temperature Sensor	TAC Vista TAC Xenta
5123304000	STX120-400	Immersion Temperature Sensor	TAC Vista TAC Xenta



#### STX140

The sensor, which is made of polythene tube  $\varnothing$  10 mm (0.39 in.), is delivered with a 2 m (6.56 ft.) cable. The STX140 is primarily intended for laying underfloor. Four thermistors are evenly spaced along the length of the tube.

When laying underground, the thermistor cable should be placed in pipes with a minimum inside diameter of 12 mm (0.47 in.).

Accuracy: See Appendix A, table D Calibration certificates: See Appendix B Thermistor table: See Appendix C, table A

Part number	Model number	Description	System
5123310000	STX140	Ground Temperature	TAC Vista
5125510000	31/140	Sensor	TAC Xenta

## SpaceLogic Sensors

## **Immersion Temperature Sensors**

### STP100, 200, 600

Note: These products are subject to a withdrawal plan. Some are part of a maintenance and service plan. For details, please contact your local sales team.



#### STP100, 200, 600

These sensors are designed for immersion mounting in pipe systems with a separate pocket/well. The pocket/well is sealed, making it easy to replace the sensor if necessary. The STP housing is equipped with a  $\emptyset$  20 mm (0.79 in.) cable fitting. A 20 mm (0.79 in.) cable gland is supplied. The pocket/well must be ordered separately (see pages 21 and 85 for ordering information).

Accuracy: See Appendix A, tables A, B, C Calibration certificates: See Appendix B Thermistor table: See Appendix C, table A

Part number	Model number	Description	Probe length	System
5123102010	STP100-50	Pipe Temperature Sensor	50 mm (1.97 in.)	TAC Vista, TAC Xenta
5123104010	STP100-100	Pipe Temperature Sensor	100 mm (3.94 in.)	TAC Vista, TAC Xenta
5123106010	STP100-150	Pipe Temperature Sensor	150 mm (5.91 in.)	TAC Vista, TAC Xenta
5123108010	STP100-200	Pipe Temperature Sensor	200 mm (7.87 in.)	TAC Vista, TAC Xenta
5123110010	STP100-250	Pipe Temperature Sensor	250 mm (9.84 in.)	TAC Vista, TAC Xenta
5123112010	STP100-300	Pipe Temperature Sensor	300 mm (11.81 in.)	TAC Vista, TAC Xenta
5123114010	STP100-400	Pipe Temperature Sensor	400 mm (15.75 in.)	TAC Vista, TAC Xenta
5123130010	STP200-50	Pipe Temperature Sensor	50 mm (1.97 in.)	TAC I/NET
5123132010	STP200-100	Pipe Temperature Sensor	100 mm (3.94 in.)	TAC I/NET
5123134010	STP200-150	Pipe Temperature Sensor	150 mm (5.91 in.)	TAC I/NET
5123136010	STP200-200	Pipe Temperature Sensor	200 mm (7.87 in.)	TAC I/NET
5123138010	STP200-250	Pipe Temperature Sensor	250 mm (9.84 in.)	TAC I/NET
5123140010	STP200-300	Pipe Temperature Sensor	300 mm (11.81 in.)	TAC I/NET
5123142010	STP200-400	Pipe Temperature Sensor	400 mm (15.75 in.)	TAC I/NET
5126010000	STP600D	Pipe Temperature Sensor	100 mm (3.94 in.)	Drayton

## SpaceLogic Sensors

### **Immersion Temperature Sensors**

STP120, 220, 620, 660

Note: These products are subject to a withdrawal plan. Some are part of a maintenance and service plan. For details, please contact your local sales team.



#### STP120, 220, 620

The STP120, 220, 620 temperature sensors are intended for immersion mounting in pipe systems without requiring a pocket/well. This product is for use in fast time constant systems such as district heating applications. The STP housing is equipped with a  $\emptyset$  20 mm (0.79 in.) cable fitting. A 20 mm (0.79 in.) cable gland is supplied.

Accuracy: See Appendix A, tables A, B, F Calibration certificates: See Appendix B Thermistor table: See Appendix C, table A

Part number	Model number	Description	Probe length	System
5123158010	STP120-70	Pipe Temperature Sensor	70 mm (2.76 in.)	TAC Vista TAC Xenta
5123160010	STP120-120	Pipe Temperature Sensor	120 mm (4.72 in.)	TAC Vista TAC Xenta
5123162010	STP120-220	Pipe Temperature Sensor	220 mm (8.66 in.)	TAC Vista TAC Xenta
5123230000	STP220-70	Pipe Temperature Sensor	70 mm (2.76 in.)	TAC I/NET
5123232000	STP220-120	Pipe Temperature Sensor	120 mm (4.72 in.)	TAC I/NET
5123234000	STP220-220	Pipe Temperature Sensor	220 mm (8.66 in.)	TAC I/NET
5126090000	STP620	Pipe Temperature Sensor	100 mm (3.94 in.)	Satchwell



#### STP660

The STP660 temperature sensor is intended for immersion mounting in pipe systems with a separate pocket/well, and has a telescopic probe extendable from 100 ... 300 mm (3.94 ... 11.81 in.). This technology makes the product ideal for the HVAC service industry as the probe is adjustable for various sizes of pocket/well (see pages 21 and 85 for ordering information). The tip is primed with heat conductive paste, ensuring that the time constant is optimized. The pocket/well is sealed, making it easy to replace the sensor if necessary.

The STP housing is equipped with a  $\varnothing$  20 mm (0.79 in.) cable fitting. A 20 mm (0.79 in.) cable gland is supplied. As there is a choice of both pocket/well material (brass or stainless steel) and size (120 or 200 mm) (3.94 or 7.87 in.) for this sensor, the pocket/well must be ordered separately. See the DWA range in the pockets/wells section of this catalog.

Accuracy: See Appendix A, table F Calibration certificates: See Appendix B Thermistor table: See Appendix C, table A

Part number	Model number	Description	Probe length	System
5126080000	STP660	Telescopic Pipe Temp. Sensor	100 300 mm (3.94 11.81 in.)	Satchwell

## Pockets/Wells

Note: These products are subject to a withdrawal plan. Some are part of a maintenance and service plan. For details, please contact your local sales team.



#### Pockets/Wells

The table below provides a list of pockets/wells suitable for use with most pipe sensors and transmitters. For Satchwell pipe sensors use DWA pockets/wells. Note: pockets/wells must be ordered separately..

Part number	Description	Probe length
9121058000	Pocket Adaptor (Satchwell DWA0001)	N/A
9121060000	Pocket STP 120 mm Stainless steel (Satchwell DWA0002)	120 mm (4.72 in.)
9121062000	Pocket STP 200 mm Brass (Satchwell DWA0003)	200 mm (7.87 in.)
9121064000	Pocket STP 200 mm Stainless steel (Satchwell DWA0004)	200 mm (7.87 in.)
9121066000	Pocket STP 120 mm Brass (Satchwell DWA0005)	120 mm (4.72 in.)

## STC100, 110, 120, 200, 210, 600

### Strap-on/Contact Temperature Sensors

Note: These products are subject to a withdrawal plan. Some are part of a maintenance and service plan. For details, please contact your local sales team.



#### STC100, 200, 600

STC strap-on temperature sensors are designed for surface pipe mounting. The STC housing is equipped with a  $\emptyset$  20 mm (0.79 in.) cable fitting.

Accuracy: See Appendix A, tables A, B, F Calibration certificates: See Appendix B Thermistor table: See Appendix C, table A

Part number	Model number	Description	System
5123202010	STC100	Contact Temperature Sensor	TAC Vista TAC Xenta
5123206010	STC200	Contact Temperature Sensor	TAC I/NET
5126070000	STC600	Contact Temperature Sensor	Satchwell
5126020000	STC600D	Contact Temperature Sensor	Drayton



#### STC110, 210

The STC110 and STC210 temperature sensors are designed for mounting on pipe systems of max.  $\emptyset$  90 mm (3.54 in.). The temperature sensor is supplied with a connection cable of 2 m (6.56 ft.) or 4 m (13.12 ft.).

Accuracy: See Appendix A, table C Calibration certificates: See Appendix B Thermistor table: See Appendix C, table A

Part number	Model number	Description	System
5123210000	STC110-200	Contact Temperature Sensor (2 m cable)	TAC Vista TAC Xenta
5123212000	STC110-400	Contact Temperature Sensor (4 m cable)	TAC Vista TAC Xenta
5123236000	STC210-200	Contact Temperature Sensor (2 m cable)	TAC I/NET
5123238000	STC210-400	Contact Temperature Sensor (4 m cable)	TAC I/NET



#### STC120

STC120 is a temperature sensor designed for mounting on a pipe system of heating coils  $\varnothing$  10 ... 15 mm (0.39 ... 0.59 in.). The sensor is supplied with a connection cable of 250 mm (9.84 in.).

Accuracy: See Appendix A, table A Calibration certificates: See Appendix B Thermistor table: See Appendix C, table A

Part number	Model number	Description	System
5123214000	STC120	Contact Temperature Sensor	TAC Vista TAC Xenta

## SpaceLogic Sensors

### **Outdoor Temperature Sensors**

STO100, 200, 600

Note: These products are subject to a withdrawal plan. Some are part of a maintenance and service plan. For details, please contact your local sales team.



#### STO100, 200, 600

These outdoor sensors are intended for outdoor wall mounting. The body has a  $\varnothing$  20 mm (0.79 in.) conduit entry and the product is supplied with a conduit gland.

Accuracy: See Appendix A, tables A, B, F Calibration certificates: See Appendix B Thermistor table: See Appendix C, table A

Part number	Model number	Description	System
5141100010	STO100	Outdoor Temperature Sensor	TAC Vista TAC Xenta
5123246000	STO200	Outdoor Temperature Sensor	TAC I/NET
5126060000	STO600	Outdoor Temperature Sensor	Satchwell
5126050000	SSO600	Outdoor Temperature Sensor	Satchwell
5126000000	STO600D	Outdoor Temperature Sensor	Drayton

## aSENSE Series

### **Duct Air Quality Transmitters**

Note: These products are subject to a withdrawal plan. Some are part of a maintenance and service plan. For details, please contact your local sales team.



### aSENSE m III CO & CO2 Combi

This device measures both carbon monoxide and carbon dioxide and therefore is ideal for measuring air quality for health purposes in indoor carparks and traffic tunnels. Energy efficiency can be achieved by using the measurement(s) to vary the fan speed of the fresh air supply equipment.

Part number	Model number	Description	Manufacturer
6553064000	040-8-0066	aSENSE m III CO & CO <sub>2</sub> Combi for Duct Mounting	SenseAir

Technical documentation from www.SenseAir.se



#### aSENSE m III CO & CO<sub>2</sub> Combi

A combined carbon monoxide and carbon dioxide sensor ideal for measuring air quality for health purposes in indoor carparks and traffic tunnels. Energy efficiency can be achieved by using the measurement(s) to vary the fan speed of the fresh air supply equipment.

Part number	Model number	Description	Manufacturer
6553063000	040-8-0064	aSENSE m III CO & CO <sub>2</sub> Combi for Large Spaces	SenseAir

Technical documentation from www.SenseAir.se

## SpaceLogic Sensors

# Duct Temperature and Humidity Sensors SHD100

Note: These products are subject to a withdrawal plan. Some are part of a maintenance and service plan. For details, please contact your local sales team.



#### SHD100

The SHD100 is an active sensor, which measures relative humidity (% RH) and converts the measurement into an electric current 4 ... 20 mA or a voltage level 0 ... 10 Vdc. SHD100 is intended for duct installation and is used for relative humidity measurement within air ducts. The transmitter is delivered as a complete unit, comprising an aluminium mounting flange with the sensing element, and an amplifier mounted in a separate housing.

The sensor has negligible hysteresis and is insensitive to dust as well as a wide range of chemicals. The housing accommodates a 20 mm dual-dimension conduit. A conduit gland nut is supplied with the unit.

Models with -T also include temperature measurement through use of a passive thermistor output suitable for connection to the appropriate controller system type.

Calibration certificates: See Appendix B

Output	Selectable, 0 10 Vdc or 4 20 mA
Range	0 95% RH
Accuracy	±2%
Supply	24 Vac/15 36 Vdc

Part number	Model number	Description	System
006902331	SHD100-T	Duct Humidity + Temperature	TAC I/NET TAC Vista TAC Xenta
006902411	SHD101-T6	Duct Humidity + Temperature	Satchwell

## **SHO100**

### **Outdoor Humidity Sensors**

Note: These products are subject to a withdrawal plan. Some are part of a maintenance and service plan. For details, please contact your local sales team.



#### SHO100

The SHO100 is an active sensor, which measures relative humidity (% RH) and converts the measurement into an electric current 4 ... 20 mA or a voltage level of 0 ... 10 Vdc. The SHO series is intended for outdoor humidity measurement.

Models with -T also include temperature measurement through use of a passive thermistor output suitable for connection to the appropriate controller system type.

Calibration certificates: See Appendix B

Output	Selectable, 4 20 mA, 0 10 Vdc
Range	0 95% RH
Accuracy	±2%
Supply	24 Vac/15 36 Vdc

Part number	Model number	Description	System
006902371	SHO100-T	Outdoor Humidity + Temperature	TAC I/NET TAC Vista TAC Xenta

## KLR-E/RTR-E/FR-E Series

### Room Controllers

Note: These products are subject to a withdrawal plan. Some are part of a maintenance and service plan. For details, please contact your local sales team.



#### KLR-E

This selection of air conditioning controllers offer a variety of features most commonly required for the control of heating and cooling in residential and office applications.

Part number	Description
KLR-E 517 7801	0 10 Vdc Outputs + On/Off Heat with LCD
KLR-E 517 7805	0 10 Vdc Outputs + On/Off Heat & Fan with LCD
KLR-E 517 7810	0 10 Vdc Outputs + On/Off Heat + Fan Speed with LCD
KLR-E 525 52 HP	On/Off Outputs with Power Indicator + Fan Speed
KLR-E 525 52 4P	On/Off Outputs with Mode Indicators + Fan Speed
KLR-E 525 55	0 10 Vdc Outputs
KLR-E 525 56	0 10 Vdc Outputs + Fan Speed
KLR-E 527 23	On/Off Outputs + Fan Speed with LCD
KLR-E 527 24	On/Off Outputs + Fan Speed + Mode Select with LCD
KLR-E 7009	On/Off Outputs + Fan Speed
KLR-E 7010	On/Off Outputs + Fan Speed + Mode Select
KLR-E 7011	On/Off Outputs + Fan Speed
KLR-E 7012	On/Off Outputs + Fan Speed + Mode Select
KLR-E 7026	On/Off Output + Fan Speed
KLR-E 7038	On/Off Outputs + Fan Speed + Mode Select
KLR-E 7202	On/Off Outputs without Indicators
KLR-E 7203	On/Off Outputs + Fan Speed without Indicators
KLR-E 7204	On/Off Outputs + Fan Speed with Indicators
KLR-E 7611	On/Off Output + On/Off



#### RTR-E

These electronic room controllers offer a basic form of on/off heat or heat/cool control within a  $75\times75$  mm enclosure.

Part number	Description
RTR-E 3502	On/Off output with set-point, indicator and On/Off switch
RTR-E 3520	On/Off output with set-point only
RTR-E 6124	On/Off output with set-point and On/Off switch
RTR-E 6721	Change-over output without indicator



#### FR-F

An electronic temperature controller with remote temperature sensor suitable for electric floor heating systems.

Part number	Description
FR-E 525 31	Floor Heating Controller with Remote Sensor

#### Accessories

For mounting controllers to nearly all conduit boxes used internationally.

Part number	Description
ARA 1.7 E	KLR-E Series Plastic Adaptor Frame
ARA 1 E	RTR-E Series Plastic Adaptor Frame

## STR100 & 150 Series

### **Living Space**

Note: These products are subject to a withdrawal plan. Some are part of a maintenance and service plan. For details, please contact your local sales team.



#### STR Family

The STR range of wall modules are designed to provide temperature sensing in a wide variety of Living Space applications. Contemporary design ensures they are suitable for installation in both new and existing buildings. The STR wall modules are designed to be mounted directly onto the wall or a back-box/J-box. The base plate is designed to be compatible with a wide range of global fixing methods.

#### STR100 Series

TAC Xenta Controllers (except Xenta 102-AX)

Part number	Model number	Temp sensor	Mode indicator	Xenta OP jack	Set-point offset	Bypass button	Fan speed control
004600100	STR100	1.8 kΩ					
004600110	STR100-W	1.8 kΩ					
004600300	STR102	1.8 kΩ	X	Х	X		
004600400	STR104	1.8 kΩ	X	Χ	Χ	Χ	
004600500	STR106	1.8 kΩ	X	Х	X	Х	A-0-I-II-III
004600800	STR106-B*	1.8 kΩ	Х	Х	Х	Х	A-0-I-II-III

<sup>\*</sup>STR106-B bypass button has no icon (blank)



#### STR150

TAC Xenta 102 / 103 / 104 and 121 Controllers (except Xenta 102-AX)

The STR150 is a wall module optimized for public facilities such as office buildings, hotels, hospitals, schools and shopping malls. Its attractive appearance and well designed interface makes it suitable for any contemporary building. It is easy to operate and install. STR wall modules are mounted directly on the wall or onto a back-box/J-box and the base plate is designed to be compatible with common global fixing methods. The STR150 is equipped with an LCD for displaying information.

Range	5 45 °C (41 113 °F)
Accuracy	±0.5 °C at 15 30 °C (±0.9 °F at 59 86 °F)
Resolution	0.1 0.5 °C (0.2 0.9 °F)
Supply	From controller

Part number	Model number	Com	Display	Backlight
004602800	STR150	Special Comms on digital input	X	

## STR200 & 250 Series

### **Living Space**

Note: These products are subject to a withdrawal plan. Some are part of a maintenance and service plan. For details, please contact your local sales team.

#### STR200 Series

#### TAC Xenta 102-AX and I/NET Controllers

Part number	Model number	Temp sensor	Mode indicator	Xenta OP jack	Set-point offset	Bypass button	Fan speed control
004603000	STR200	10 kΩ					
004603010	STR200-W	10 kΩ					
004603200	STR202	10 kΩ		Χ	Χ	X	



#### STR250

#### TAC Xenta 102-AX Controller

STR wall modules are optimized for public facilities such as office buildings, hotels, hospitals, schools and shopping malls. Their attractive appearance and well designed interface makes them suitable for any contemporary building. They are easy to operate and install. STR wall modules are designed to be mounted directly on the wall or onto a variety of back-boxes/ J-boxes. The plug-in concept makes wiring quick and easy.

The STR250 replaces the I/STAT LCD with regard to major functionality such as indoor and outdoor temperature indication, set-point adjustment, bypass mode and fan speed commands. The STR250 can be used with the I/NET 7728 and MR, and Xenta 102-AX controllers. All local configuration is carried out using an M/STAT module.

Range	5 45 °C (41 113 °F)
Accuracy	±0.5 °C at 15 30 °C (±0.9 °F at 59 86 °F)
Resolution	Selectable, 0.1 0.5 °C (0.2 0.9 °F)
Supply	From controller

Part number	Model number	Com	Display	Backlight
004603300	STR250	Special Comms	Х	
004603310	STR250 No Logo	Special Comms	Х	

## STR300 & 350/351 Series

### **Living Space**

Note: These products are subject to a withdrawal plan. Some are part of a maintenance and service plan. For details, please contact your local sales team.



#### STR300

The STR300 is an electronic living space transmitter that converts a measured temperature into an electric current signal. The transmitter is delivered as a complete unit, comprising a Pt100 class B sensing element and an amplifier mounted in a housing. STR300 is intended either for surface mounting on a wall or installation in a standard back-box/J-box in conditioned spaces.

Calibration certificates: See Appendix B

#### Specifications

Output	4 20 mA
Range	0 40 °C (32 104 °F)
Accuracy	±0.5 °C at 25 °C (±0.9 °F at 77 °F)
Supply	15 30 Vdc

Part number	Model number	Description	System
006922000	STR300	Living Space Temperature Transmitter	All



#### STR350/351

#### TAC Xenta Controllers (except Xenta 102-AX)

The STR350 and STR351 use LON communication to display and control the room temperature and fan speed. Optionally, one lighting group and/or one sunblind group can be controlled. The STR350/351 can also be used in TAC Vista Classic configurations, that is, without the need for separate binding tool.

Both models, STR350 and STR351, have an extra analog (0  $\dots$  10 Vdc) input that can be connected to a CO $_2$ , relative humidity or occupancy sensor. The STR350 and STR351 are equipped with an LCD display (STR351 with backlight) that displays the different functions of the module. STR wall modules are mounted directly on the wall or onto a back-box/J-box.

Range	5 45 °C (41 113 °F)
Accuracy	±0.6 °C (±1.0 °F)
Resolution	0.1 or 1 °C (0.2° or 2 °F)
Supply	24 Vac

Part number	Model number	Com	Display	Backlight
004605000	STR350	LonWorks	X	
004605200	STR350-B	LonWorks	X	
004605100	STR351	LonWorks	X	X
004605110	STR351 No Logo	LonWorks	X	X

## STR500, 600 & 800 Series

### **Living Space**

Note: These products are subject to a withdrawal plan. Some are part of a maintenance and service plan. For details, please contact your local sales team.

#### STR500 Series

#### Andover Continuum Controllers

Part number	Model number	Temp sensor	Mode indicator	RJ-10 jack	Set-point offset	Bypass button	Fan speed control
004606000	STR500	10 kΩ					
004606100	STR502	10 kΩ	Χ	Χ	X		
004606200	STR504	10 kΩ	X	Χ	X	Χ	

#### STR600 Series

#### Satchwell Controllers

Part number	Model number	Temp sensor	Mode indicator	Xenta OP jack	Set-point offset	Bypass button	Fan speed control
004604100	STR600	5.02 kΩ					
004604300	STR602	5.02 kΩ			X		
004604500	STR610	5.02 kΩ	X		X		A-0-I-II-III
004604800	STR613	5.02 kΩ	X		Χ		



### STR800 Series

#### I/A Controllers

The STR800 series of living space temperature sensors are designed to be used with the I/A series of controllers and to replace the existing TSMN range.

The introduction of these sensors completes the STR range so a single design style can be offered across the Schneider Electric range.

The products are simple to install and can be directly wall mounted or mounted on to a back-box/J-box. They are designed for use in any public building, such as offices, hotels, schools or shopping malls. A model selection guide is shown below.

#### Specifications

Output	NTC Thermistor, Balco, or Platinum Resistance
Range	0 50 °C (32 122 °F) Max. 90% RH non-condensing

Accuracy: See Appendix A, table G

Part number	Model number	Description	Compare to
004607000	STR800	Living Space temp sensor	TSMN-57011-850
004607100	STR801	Living Space temp sensor w/ASD jack	TSMN-90220-850
004607210	STR802C	Living Space temp w/ °C set-point Adj. & ASD jack	_
004607220	STR802WC	Living Space temp w/warmer/cooler set-point Adj. & ASD jack	_
004607300	STR803	Living Space temp w/bypass & ASD jack	TSMN-90230-850
004607400	STR804F	Living Space temp w/bypass °F set-point Adj. & ASD jack	TSMN-90250-850
004607420	STR804WC	Living Space temp w/bypass/warmer/cooler set-point Adj. & ASD jack	_
004607500	STRBKO	Living Space temp sensor	TSMN-81011
004607510	STRPKO	Living Space temp sensor	TSMN-58011

## **SHR Series**

### **Living Space**

Note: These products are subject to a withdrawal plan. Some are part of a maintenance and service plan. For details, please contact your local sales team.



#### **SHR Series**

The SHR Series is an active sensor, which measures relative humidity (% RH) and converts the measurement into two selectable output signals: voltage 0  $\dots$  5 Vdc or 0  $\dots$  10 Vdc, or an electric current 4  $\dots$  20 mA. The SHR models measure relative humidity using a digitally profiled thin-film capacitive element that provides  $\pm 2\%$  accuracy over the range. Replaceable humidity elements are available in NIST and non-NIST versions. Each SHR model comes with an embedded temperature sensing element. Please refer to the table below to determine system compatibility.

Output	Selectable, 0 5 Vdc, 0 10 Vdc or 4 20 mA
Range	0 95% RH
Accuracy	±2%
Supply	24 Vac/20 36 Vdc

Part number	Model number	Humidity	Temperature	System Compatibility
006903115	SHR110-T	Χ	Χ	TAC Vista
006903215	SHR210-T	X	Χ	TAC I/NET
006903515	SHR510-T	Х	Χ	Andover Continuum
006903615	SHR610-T	Х	Χ	Satchwell
006903815	SHR810-T	Χ	Χ	TAC I/A Series
5152339010	HS2xx	Х		2% RH
5152339000	hs2Nx	Х		2% RH NIST

## **SCR Series**

### **Living Space**

Note: These products are subject to a withdrawal plan. Some are part of a maintenance and service plan. For details, please contact your local sales team.



#### **SCR Series**

The SCR range of  $\mathrm{CO}_2$  transmitters combine the option of adding a humidity transmitter into a single unit. Temperature sensing for all current platforms is available dependent on the model selected thus offering lower cost installation. Outputs are user selectable,  $0 \dots 10 \, \mathrm{Vdc}, 0 \dots 5 \, \mathrm{Vdc}$  or  $4 \dots 20 \, \mathrm{mA}$ .

The sensor is auto-calibrating using the Auto Baseline Calibration (ABC) feature and will sense  $\rm CO_2$  concentrations in the range 0 ... 2000 ppm with an accuracy of  $\pm 2\%$  of measured value (at 20 °C and 101.3 kPa).

The transmitter also includes a relay that will switch at 800/1000 or 1200 ppm dependent on internal switch settings.

Replacement humidity tips are available including a 2% NIST traceable tip. If calibration is required, order the standard product and the replacement 2% tip.

Input voltage	24 Vac/20 36 Vdc
Analog output	4 20 mA, 0 5 Vdc or 0 10 Vdc
Current draw	50 170 mA (dependent on input voltage)

Part	Model	Wall mounted CO <sub>2</sub> sensor with:			
number	number	LED	TEMP	2% RH	System
5152400000	SCR110	Х	Х		TAC Vista 1.8 kΩ
5152402000	SCR110-H	Х	х	х	TAC Vista 1.8 kΩ
5152420000	SCR110B		х		TAC Vista 1.8 kΩ
5152422000	SCR110B-H		Х	х	TAC Vista 1.8 kΩ
5152404000	SCR210	х	х		TAC I/NET 10 kΩ T2
5152406000	SCR210-H	Х	Х	х	TAC I/NET 10 kΩ T2
5152424000	SCR210B		х		TAC I/NET 10 kΩ T2
5152426000	SCR210B-H		Х	х	TAC I/NET 10 kΩ T2
5152408000	SCR510	Х	х		Andover Continuum 10 kΩ T3
5152410000	SCR510-H	Х	х	х	Andover Continuum 10 kΩ T3
5152428000	SCR510B		Х		Andover Continuum 10 kΩ T3
5152430000	SCR510B-H		Х	х	Andover Continuum 10 kΩ T3
5152412000	SCR610	Х	Х		Satchwell 10 kΩ T3 Resistor/Shunt
5152414000	SCR610-H	Х	Х	х	Satchwell 10 kΩ T3 Resistor/Shunt
5152432000	SCR610B		Х		Satchwell 10 kΩ T3 Resistor/Shunt
5152434000	SCR610B-H		х	х	Satchwell 10 kΩ T3 Resistor/Shunt
5152416000	SCR810	Х	Х		I/A 10 kΩ T3 with Shunt
5152418000	SCR810-H	Х	Х	х	I/A 10 kΩ T3 with Shunt
5152436000	SCR810B		х		I/A 10 kΩ T3 with Shunt
5152438000	SCR810B-H		Х	х	I/A 10 kΩ T3 with Shunt
5152339010	HS2NX	Replaceab	le RH Eleme	nt, 2% NIST	
5152339000	HS2XX	Replaceab	le RH Eleme	nt, 2%	

## TC100 Series

#### **Electro-Mechanical Thermostats**

Note: These products are subject to a withdrawal plan. Some are part of a maintenance and service plan. For details, please contact your local sales team.



The TC100 Series of fan coil thermostats are optimized for office building, hotel and residential applications. The TC100 Series can be used for 2-pipe or 4-pipe applications. Their simple design makes them suitable for any contemporary building. They are both easy to operate and install.

#### **Features**

- Set-point, fan speed and mode control
- Easy to install and maintain
- Green set-point marking indicates ideal range for energy efficiency

#### **Functions**

Set-point Adjustment - The set-point adjustment dial allows users to select a desired set-point for the space. The green set-point marking provides the user with the ideal range to optimize energy efficiency. The set-point range can also be limited by locking the set-point range.

Fan Speed - Users can select between High, Medium and Low fan speeds by adjusting the fan speed switch.

Mode Control - Users can switch modes from heating to cooling, or turn the thermostat off by adjusting the mode switch.

Sensing element	10 kΩ NTC (3950)
Accuracy	±1.5 °C at 20 °C
Set-point range	5 30 °C
Operating temperature	0 45 °C
Operating humidity	5 90% RH
Power supply	230 Vac ±10%, 50/60 Hz
Switch current rating	5 A resistive, 2 A inductive
Protection class	IP20
Housing	Flame-retardant PC
Dimensions.	86 x 86 x 27 mm (3.38 x 3.38 x 1.06 in.)
Hole pitch	60 mm (2.36 in.) (Standard)

Description	Application
FCU Thermostat for 2-position on/off actuator (2-wire)	2-pipe
FCU Thermostat for 2-position on/off actuator with fan stop (2-wire)	2-pipe
FCU Thermostat for 2-position on/off actuator (3-wire)	2-pipe
FCU Thermostat for 2-position on/off actuator with fan stop (3-wire)*	2-pipe
FCU Thermostat for 2-position on/off actuator (2-wire) 4-pipe	4-pipe
	FCU Thermostat for 2-position on/off actuator (2-wire)  FCU Thermostat for 2-position on/off actuator with fan stop (2-wire)  FCU Thermostat for 2-position on/off actuator (3-wire)  FCU Thermostat for 2-position on/off actuator with fan stop (3-wire)*  FCU Thermostat for 2-position on/off

<sup>\*3-</sup>wire actuator requires Form C/time-out functionality.

# **Notes Page**



APPENDIX A schneider-electric.com | 89

# Sensor Accuracy Tables

#### Table A

For all TAC Vista (100 Series Sensors), e.g. STD100

At temperature	Accuracy
-25 °C/-13 °F	±0.7 °C/±1.3 °F
±0 °C/32 °F	±0.5 °C/±0.9 °F
25 °C/77 °F	±0.3 °C/±0.5 °F
50 °C/122 °F	±0.6 °C/±1.1 °F
75 °C/167 °F	±0.9 °C/±1.6 °F
100 °C/212 °F	±1.3 °C/±2.3 °F

#### Table B

For all TAC I/NET (200 Series Sensors), e.g. STD200

At temperature	Accuracy	
25 °C/-13 °F	±0.5 °C/±0.9 °F	
±0 °C/32 °F	±0.2 °C/±0.4 °F	
25 °C/77 °F	±0.2 °C/±0.4 °F	
50 °C/122 °F	±0.2 °C/±0.4 °F	_
70 °C/158 °F	±0.2 °C/±0.4 °F	_
100 °C/212 °F	±0.5 °C/±0.9 °F	

#### Table C

For all Andover Continuum (500 Series Sensors), e.g. STD500

Accuracy	
±0.5 °C/±0.9 °F	
±0.2 °C/±0.4 °F	_
±0.2 °C/±0.4 °F	
±0.2 °C/±0.4 °F	
±0.2 °C/±0.4 °F	
±0.5 °C/±0.9 °F	
	±0.5 °C/±0.9 °F ±0.2 °C/±0.4 °F ±0.2 °C/±0.4 °F ±0.2 °C/±0.4 °F ±0.2 °C/±0.4 °F

#### Table D

For all TAC Vista Averaging Sensors (100 Series), e.g.STD 190

At temperature	Accuracy
-25 °C/-13 °F	±0.7 °C/±1.3 °F
±0 °C/32 °F	±0.5 °C/±0.9 °F
25 °C/77 °F	±0.3 °C/±0.5 °F
50 °C/122 °F	±0.6 °C/±1.1 °F
75 °C/167 °F	±0.9 °C/±1.6 °F
100 °C/212 °F	±1.3 °C/±2.3 °F

#### Table E

For all Andover Continuum Averaging Sensors (500 Series), e.g. STD500-150

At temperature	Accuracy
-25 °C/-13 °F	±0.5 °C/±0.9 °F
±0 °C/32 °F	±0.2 °C/±0.4 °F
25 °C/77 °F	±0.2 °C/±0.4 °F
50 °C/122 °F	±0.2 °C/±0.4 °F
70 °C/158 °F	±0.2 °C/±0.4 °F
100 °C/212 °F	±0.5 °C/±0.9 °F

#### Table F

For all Satchwell Sensors (600 Series), e.g. STR600

At temperature	Accuracy
-25 °C/-13 °F	±0.6 °C/±1.0 °F
±0 °C/32 °F	±0.3 °C/±0.5 °F
25 °C/77 °F	±0.2 °C/±0.4 °F
50 °C/122 °F	±0.2 °C/±0.4 °F
75 °C/167 °F	±0.3 °C/±0.5 °F
100 °C/212 °F	±0.3 °C/±0.5 °F

#### Table G

For all TAC I/A Series Sensors

At temperature	Accuracy
0 °C/32 °F	±0.3 °C/±0.5 °F
10 °C/50 °F	±0.3 °C/±0.5 °F
25 °C/75 °F	±0.3 °C/±0.5 °F
35 °C/95 °F	±0.3 °C/±0.5 °F
50 °C/122 °F	±0.3 °C/±0.5 °F

APPENDIX B schneider-electric.com | 90

## **Calibration Certificates**

#### Temperature, Humidity and Pressure Sensor Calibration Certificates

See the table below for the available sensor calibration certificates. Certificates are only available if they are ordered at the same time as the sensors. The sensors is ordered as normal, and the calibration will appear as a separate item/

To order calibration certificates, complete the Sensor Calibration Certificate Form available on the Exchange and submit it with your product

Part number	Product range	Calibration description		Calibration point	s
9814000292	STC, STD, STP, STO, STX	Passive Temperature	25°C (77°F)		
9014000292	STD300, STD4x0, STP300, STO300, STR300	3 PT Temp. Transmitter	25% of Range	50% of Range	75% of Range
	SHD, SHO	Humidity 3 PT	30% RH	50% RH	70% RH
9814000293	SPD	Differential Pressure	25% of Range	50% of Range	100% of Range
	SPP	Static Pressure	25% of Range		100% of Range

APPENDIX C schneider-electric.com | 91

## **Thermistor Tables**

Table A. Thermistor Table for STD, STX, STP, STC and STO Temperature Sensors

°C	°F	TAC Vista 1.8K	TAC I/NET 10K T2	Continuum 10K T3	With Resistor & Shunt
-40	-40	39,073	336,109	239,828	9,711
-30	-22	22,301	176,807	135,233	9,465
-20	-4	13,196	97,008	78,930	9,066
-10	14	8,069	55,304	47,549	8,471
0	32	5,085	32,651	29,490	7,661
10	50	3,294	19,903	18,787	6,667
20	68	2,189	12,493	12,268	5,573
25	77	1,800	10,000	10,000	5,025
30	86	1,489	8,056	8,196	4,493
40	104	1,034	5,325	5,594	3,515
50	122	733	3,601	3,893	2,701

Table B. Thermistor Table for SCD CO<sub>2</sub> Sensors

°C	°F	TAC Vista 1.8K	TAC I/NET 10K T2	Continuum 10K T3	Satchwell 10K T3 with Resistor & Shunt	TAC I/A Series 10K T3 with Shunt
-40	-40	42,848	344,702	242,599	9,604	10,523
-30	-22	23,563	180,148	136,484	9,318	10,180
-20	-4	13,586	98,324	79,472	8,884	9,663
-10	14	8,167	55,786	47,772	8,272	8,941
0	32	5,096	32,773	29,575	7,480	8,018
10	50	3,287	19,931	18,809	6,541	6,941
20	68	2,185	12,497	12,271	5,530	5,800
25	77	1,800	10,000	10,000	5,025	5,238
30	86	1,492	8,055	8,195	4,534	4,696
40	104	1,044	5,323	5,592	3,627	3,707
50	122	747	3,599	3,893	2,854	2,875

#### Schneider Electric

Europe, Middle East & Africa

+46 10 478 2000 www.schneider-electric.com/buildings

Asia Pacific