

# Archer® Freestanding Bath K-2594-W1

#### **Features**

- Bask® heated surface creates spa-like relaxation with soothing warmth on your back, shoulders, and neck.
- Three heat settings allow you to customize the surface temperature.
- Freestanding design creates a striking focal point in your bathing area
- Molded lumbar support offers extra comfort while bathing.
- Slotted overflow allows for deep soaking.
- End drain.
- Coordinates with other products in the Archer collection.

#### Material

Acrylic.

#### Installation

- Freestanding.
- End ledge allows for deck-mounting capabilities for faucets.

#### **Required Products/Accessories**

K-7271 Brass Slotted Overflow Bath Drain

or

K-7272 PVC Slotted Overflow Bath Drain

#### **Recommended Products/Accessories**

K-24916 Wireless Music Kit K-23726 Drain treatment K-23732 Tub & shower cleaner



#### Codes/Standards

CSA B45.5/IAPMO Z124 UL 1795 CSA C22.2 No. 218.2

KOHLER® Plastic Baths and Receptors Lifetime Limited Warranty KOHLER® Hydrotherapy Components Five-Year Limited Warranty

See website for detailed warranty information.

#### **Available Colors/Finishes**

Color tiles intended for reference only.

Color	Code	Description
	0	White
	96	Biscuit
	47	Almond
	NY	Dune
1000	G9	Sandbar



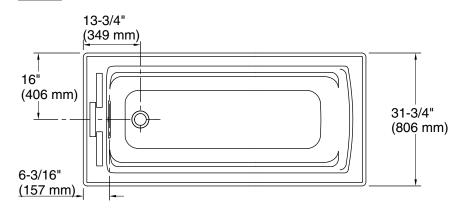


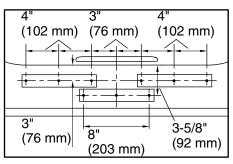
### **Archer®**

## Freestanding Bath K-2594-W1

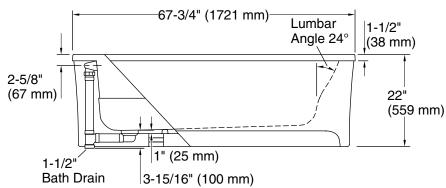
No change in measurements if connected with drain illustrated. (K-7272)

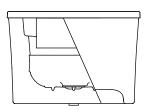
Recommended Faucet Location





Recommended Faucet Hole Location





#### **Required Electrical Service**

One dedicated circuit required, protected with Class A Ground-Fault Circuit-Interrupter (GFCI). Outside North America, this device may be known as a Residual Current Device (RCD).

Heated Surface: 120 V, 15 A, 50/60 Hz

#### **Technical Information**

All product dimensions are nominal. Installation: Freestanding

Drain location: End

Basin area, bottom: 51-1/16" x 19-11/16" (1297 mm x 500 mm)

Basin area, top: 58-9/16" x 25-5/16" (1487 mm x 643 mm)

Weight: 95 lbs (43.1 kg)

Minimum floor load: 43.8 lbs/ft² (213.9 kg/m²)

Water depth: 15-1/16" (383 mm)

Water capacity: 65 gal (246.1 L)

Template: Footprint, 1265461, not required, not

included

Electrical component Heated Surface: 120 V, 1.1 A, 60 Hz, 65

rating: W

#### **Notes**

Measure your actual product for rough-in details. Install this product according to the installation instructions.

The hot water supply should be 70% of the capacity of the bath or greater. Installations will vary.

This bath is designed for freestanding installation only.

If installing a rim-mount faucet, make sure there is no interference above or below the deck before drilling any holes.

