
CUFF - Single-lever wall bath/shower mixer

E45532





Collection: CUFF

Finish*:



CP - Chrome

Main features:

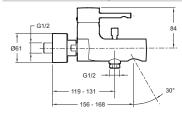


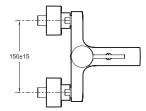
Features

- WEIGHT: 2.6 kg
- INSTALLATION TYPE: Wall-mount
- TYPE: Single-lever
- SPOUT PROJECTION: 156 168
- MECHANISM: Ceramic disc cartridge
- NON-RETURN VALVE: Yes
- MECHANISM GUARANTEE: 5 years
- Connectors with wall escutcheons
- Automatic diverter

- MATERIAL: 54
- NORMS AND REGULATION: ACS (Certificate of Sanitary Compliance):10 ACC LY 004
- FLOW RATE: 22 I/min under 3 bar
- CONNECTION: With connectors and wall escutcheons
- HOLE CONFIGURATION: 150 ± 15
- DIVERTER: Automatic diverter with locking feature
- Non-return valve on shower outlet
- · Ceramix disc cartridge

Technical drawing





This document is not contractual

Product Specification: Single-lever wall bath/shower mixer. E45532. Collection: CUFF. WEIGHT: 2.6 kg. MATERIAL: 54. INSTALLATION TYPE: Wall-mount. NORMS AND REGULATION: ACS (Certificate of Sanitary Compliance): 10 ACC LY 004. TYPE: Single-lever. FLOW RATE: 22 l/min under 3 bar. SPOUT PROJECTION: 156 - 168. CONNECTION: With connectors and wall escutcheons. MECHANISM: Ceramic disc cartridge. HOLE CONFIGURATION: 150 ± 15. NON-RETURN VALVE: Yes. DIVERTER: Automatic diverter with locking feature. MECHANISM GUARANTEE: 5 years. Non-return valve on shower outlet. Connectors with wall escutcheons. Ceramix disc cartridge. Automatic diverter.