COUNTERTOP WASHBASINS

# PROGRAM



A CONTRACTOR













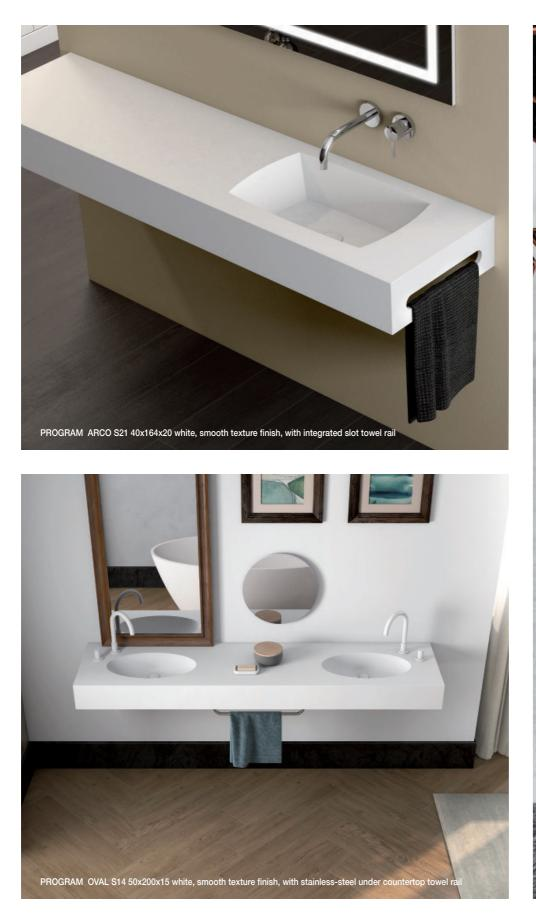





















complements COUNTERTOP WASHBASINS




#### **RECTANGULAR S1**








#### RECTANGULAR S2






#### **RECTANGULAR S3**



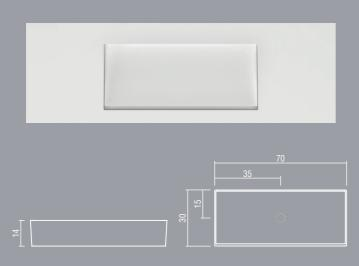


complements COUNTERTOP WASHBASINS

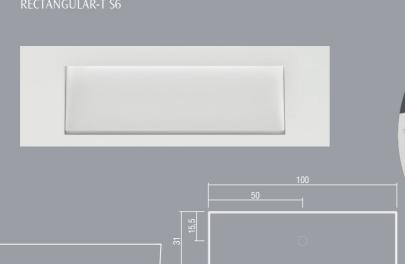
#### **RECTANGULAR-T S4**



#### **RECTANGULAR-T S5**







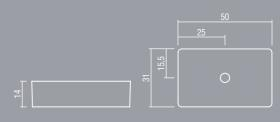


complements COUNTERTOP WASHBASINS




CITY S7








CITY S8



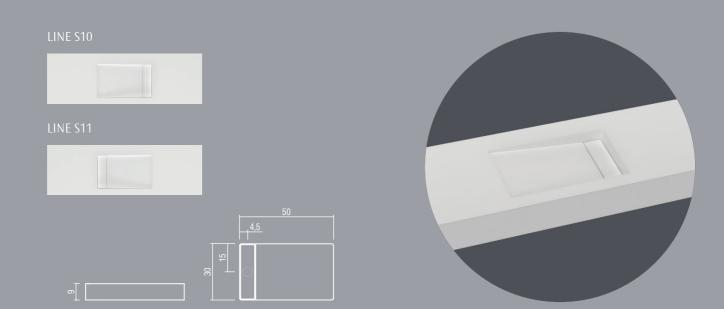


CITY S9

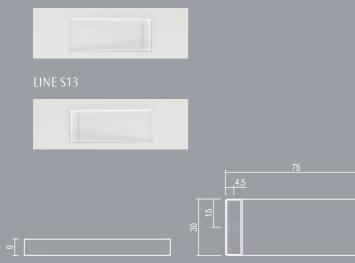




complements COUNTERTOP WASHBASINS




#### LINE S12






OVAL S14






complements COUNTERTOP WASHBASINS

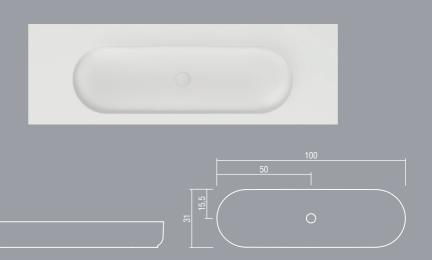


COLISO S15





COLISO S16






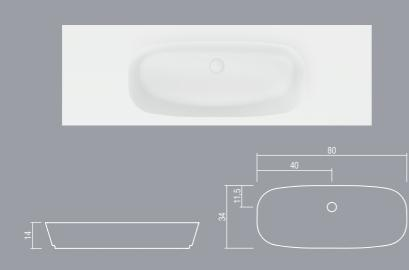
#### CIRCULAR S17





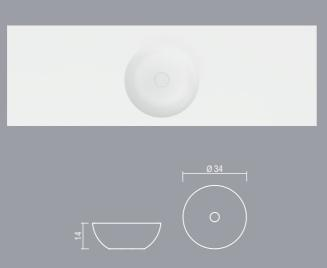
complements COUNTERTOP WASHBASINS







ESFERA S20






complements COUNTERTOP WASHBASINS




ARCO S21





ARCO S22



### PROGRAM

### WASHBASIN CONFIGURATION

## PROGRAM offers freedom in the design of the washbasin by being able to choose the basin between 22 available shapes, and also the position, as well as a great variety in the configuration possibilities

