

## Underscore® Oval 5' Bath K-5713-W1

## Features

- Bask<sup>®</sup> heated surface creates spa-like relaxation with soothing warmth on your back, shoulders, and neck.
- Three heat settings allow you to customize the surface temperature.
- Molded lumbar support offers extra comfort while bathing.
- Oval-shaped basin offers a graceful and spacious bathing experience.
- Slotted overflow allows for deep soaking.
- Center drain.

### Material

Acrylic.

### Installation

- Requires K-7271 or K-7272 Clearflo slotted overflow bath drain (sold separately).
- Drop-in or undermount.

### **Required Products/Accessories**

K-7271 Brass Slotted Overflow Bath Drain or

K-7272 PVC Slotted Overflow Bath Drain

### **Recommended Products/Accessories**

K-24916 Wireless Music Kit K-814 Under-Mount Installation Kit K-23726 Drain treatment K-23732 Tub & shower cleaner



## **Codes/Standards**

CSA B45.5/IAPMO Z124 ASTM E162 ASTM E662 UL 1795 CSA C22.2 No. 218.2

## KOHLER<sup>®</sup> Plastic Baths and Receptors Lifetime Limited Warranty KOHLER<sup>®</sup> Hydrotherapy Components Five-Year Limited Warranty

See website for detailed warranty information.

### **Available Colors/Finishes**

Color tiles intended for reference only.

### Color Code Description

0	White
~~~	<b>D</b> ' '

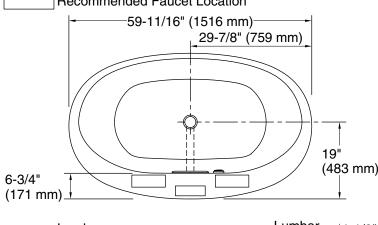
- 96 Biscuit
- 47 Almond
- NY Dune
- 95 Ice™ Grey
- G9 Sandbar
- 33 Mexican Sand™
- K4 Cashmere
- 58 Thunder™ Grey
  - 7 Black Black™

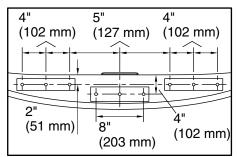




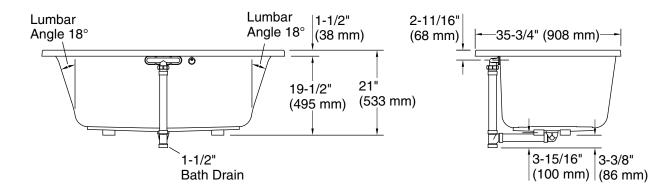
# Underscore<sup>®</sup> Oval 5' Bath **K-5713-W1**

No change in measurements if connected with drain illustrated. (K-7272) Recommended Faucet Location





**Recommended Faucet Hole Location** 



## **Required Electrical Service**

One circuit required, protected with Class A Ground-Fault Circuit-Interrupter (GFCI). Outside North America, this device may be known as a Residual Current Device (RCD).

Heated Surface: 120 V, 15 A, 60 Hz

## **Technical Information**

All product dimensions are nominal.

Drop-in, Under-mount	
Center	
43" x 25-5/8" (1093 mm x 651 mm)	
55-9/16" x 28-3/8" (1411 mm x 720 mm)	
91 lbs (41.3 kg)	
49.3 lbs/ft² (240.7 kg/m²)	
16-5/16" (415 mm)	
72.017 gal (272.6 L)	
Drop-in, 1268438-7, required, included	
Heated Surface: 120 V, 1.1 A, 60 Hz, 65 W	

## Notes

Measure your actual product for rough-in details. Install this product according to the installation instructions.

The hot water supply should be 70% of the capacity of the bath or greater. Installations will vary.

Kit is required for under-mount installations (sold separately).

If installing a rim-mount faucet, make sure there is no interference above or below the deck before drilling any holes.

