# COMPOSED - Single-lever washbasin mixer - "Pure" lever

# E73050





Collection: COMPOSED

#### Finish\*:





CP - Chrome TT - Tit

### **Main features:**







### **Features**

• WEIGHT: 2.5 kg

• INSTALLATION TYPE: 1 hole

• TYPE: Single-lever

• HEIGHT UNDER SPOUT: 121

• CONNECTION: With supply hoses

• WATER/ENERGY-SAVING: WATER-SAVING

• INSTALLATION TYPE: 1 hole

Anti-scale aerator

• MATERIAL: Metal

• NORMS AND REGULATION: ACS: 14CCLY511

• FLOW RATE: Maximum flow 5 I/min

• SPOUT PROJECTION: 151

• MECHANISM: Ceramic disc cartridge

. WASTE: With waste

• MECHANISM GUARANTEE: 5 years

### **Consumer benefits**

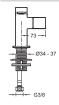
· Metal waste with overlap cover

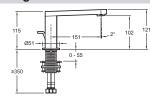
• Titanium PVD finish guaranteed 25 years

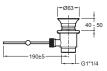
### Installation benefits

• Threaded tube for easier installation

# **Technical drawing**







Product Specification: Single-lever washbasin mixer - "Pure" lever. E73050. Collection: COMPOSED. WEIGHT: 2.5 kg. MATERIAL: Metal. INSTALLATION TYPE: 1 hole. NORMS AND REGULATION: ACS: 14CCLY511. TYPE: Single-lever. FLOW RATE: Maximum flow 5 I/min. HEIGHT UNDER SPOUT: 121. SPOUT PROJECTION: 151. CONNECTION: With supply hoses. MECHANISM: Ceramic disc cartridge. WATER/ENERGY-SAVING: WATER-SAVING. WASTE: With waste. INSTALLATION TYPE: 1 hole. MECHANISM GUARANTEE: 5 years. Anti-scale aerator.