

# Devonshire® 5' Bath K-1184-RAW

#### **Features**

- Bask® heated surface creates spa-like relaxation with soothing warmth on your back, shoulders, and neck.
- Three heat settings allow you to customize the surface temperature.
- Molded lumbar support and armrests offer extra comfort while bathing.
- Integral apron.
- Integral flange helps prevent water from seeping behind wall and simplifies alcove installation.
- Textured bottom surface.
- Coordinates with other products in the Devonshire collection.

#### Material

Acrylic.

#### Installation

- Right drain.
- Alcove.

#### **Recommended Products/Accessories**

K-1491 Bath/Whirlpool Pillow

K-1601 Bath/Whirlpool Footstop

K-7161-AF 1-1/2" adjustable pop-up drain above- or through-floor

K-7213 27" Cable Bath Drain

K-7214 27" Cable Bath Drain

K-7259 Clearflo Bath Drain

K-24916 Wireless Music Kit

K-37380 30" Rough-in Cable Bath Drain

K-37383 Rough-in cable bath drain, PVC, 30" cable with tubing

K-706000-D3 Frameless Sliding Bath Door

K-706000-L Frameless Sliding Bath Door

K-706003-L Frameless Sliding Bath Door

K-706004-D3 Frameless Sliding Bath Door

K-706004-L Frameless Sliding Bath Door

K-706007-L Frameless Sliding Bath Door

K-23726 Drain treatment

K-23732 Tub & shower cleaner



### Codes/Standards

CSA B45.5/IAPMO Z124 ASTM E162 ASTM E662 UL 1795 CSA C22.2 No. 218.2

KOHLER® Plastic Baths and Receptors Lifetime Limited Warranty KOHLER® Hydrotherapy Components Five-Year Limited Warranty

See website for detailed warranty information.

#### **Available Colors/Finishes**

Color tiles intended for reference only.

Color	Code	Description
	0	White
	96	Biscuit
	47	Almond
	NY	Dune
	G9	Sandbar

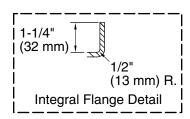


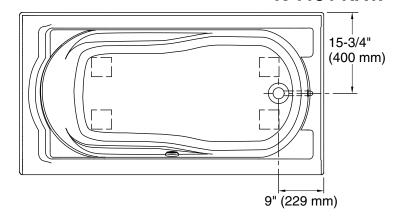


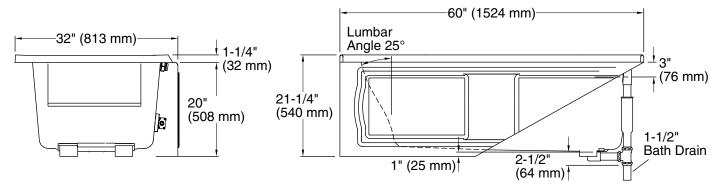
## **Devonshire®**

5' Bath K-1184-RAW

No changes in measurements if connected with drain illustrated. (K-7161)







## **Required Electrical Service**

One circuit required, protected with Class A Ground-Fault Circuit-Interrupter (GFCI). Outside North America, this device may be known as a Residual Current Device (RCD).

**Heated Surface:** 120 V, 15 A

#### **Technical Information**

All product dimensions are nominal.

Installation: Three-wall alcove

Drain location: Right

42" x 20" (1067 mm x 508 mm) Basin area, bottom: 51" x 24" (1295 mm x 610 mm) Basin area, top:

Weight: 80 lbs (36.3 kg)

Minimum floor load: 41 lbs/ft2 (200.2 kg/m2)

Water depth: 14" (356 mm) Water capacity: 60 gal (227.1 L)

Electrical component Heated Surface: 120 V, 0.5 A, 60 Hz, 65

rating:

Minimum flat for door: 2-1/2" (64 mm)

#### **Notes**

Measure your actual product for rough-in details. Install this product according to the installation instructions.

The hot water supply should be 70% of the capacity of the bath or greater. Installations will vary.

