

Mariposa® 66" drop-in bath K-1229

Features

- 66"L x 35-7/8"W x 20"H.
- Extra length and width enhance bathing comfort.
- Models available with nailing flange.
- Designed for one-person bathing.
- Textured bottom surface.

Material

Acrylic.

Installation

Drop-in.

Recommended Products/Accessories

K-1234 Removable Apron

K-1491 Bath/Whirlpool Pillow

K-7161-AF 1-1/2" adjustable pop-up drain above- or through-floor

K-24916 Wireless Music Kit

K-1601 Bath/Whirlpool Footstop

K-7213 27" Cable Bath Drain

K-7214 27" Cable Bath Drain

K-7259 Clearflo Bath Drain

K-23726 Drain treatment

K-23732 Tub & shower cleaner

K-37380 30" Rough-in Cable Bath Drain

K-37383 Rough-in cable bath drain, PVC, 30" cable with tubing

K-7265 Clearflo Bath Drain

K-37386 rough-in cable drain, PVC, 30" cable

K-7166-AF Bath Drain



Codes/Standards

CSA B45.5/IAPMO Z124 ASTM E162 ASTM E662

KOHLER® Plastic Baths and Receptors Lifetime Limited Warranty

See website for detailed warranty information.

Available Colors/Finishes

Color tiles intended for reference only.

Color	Code	Description
	0	White
	96	Biscuit
	47	Almond
	NY	Dune
	G9	Sandbar
	71	Seafoam Green



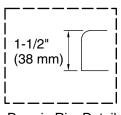


Mariposa®

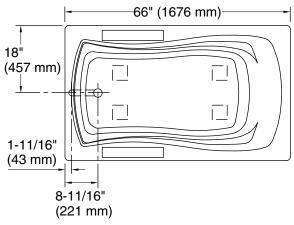
66" drop-in bath **K-1229**

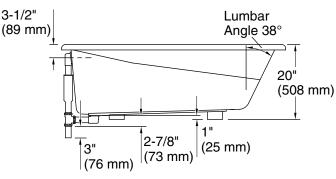
No change in measurements if connected with drain illustrated. (K-7161-AF)

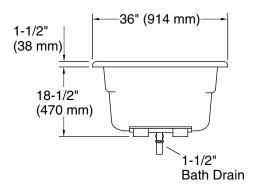
Recommended Faucet Location











Technical Information

All product dimensions are nominal.

Installation: Drop-in Drain location: End

Basin area, bottom: 48" x 24" (1219 mm x 610 mm) Basin area, top: 59" x 30" (1499 mm x 762 mm)

Weight: 65 lbs (29.5 kg)

Minimum floor load: 39 lbs/ft² (190.4 kg/m²)

Water depth: 14" (356 mm)
Water capacity: 67 gal (253.6 L)

Cutout: Drop-in, 64" x 34" (1626 mm x 864 mm)

Minimum flat for door: 1-15/16" (49 mm)

Notes

Measure your actual product for rough-in details. Install this product according to the installation instructions.

The hot water supply should be 70% of the capacity of the bath or greater. Installations will vary.

If installing a rim-mount faucet, make sure there is no interference above or below the deck before drilling any holes.

