BRIVE - Wall-hung WC pan

E4345





Collection: BRIVE

Finish*:



Main features:









Features

• DIMENSIONS: 52 x 36 cm

• MATERIAL: Ceramic

• VOLUME OF WATER: 2.6/4 L and 3/6 L

• RIM TYPE: Open (traditional)

Semi-skirted bowl

• WEIGHT: 14.5 kg

• INSTALLATION TYPE: Wall-hung

HEIGHT: Standard

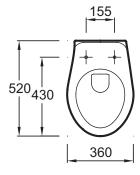
• RIM: With rim

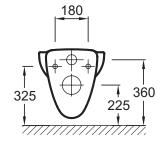
Consumer benefits

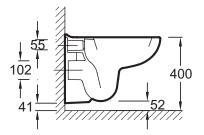
• ECONOMICAL: Especially designed to be water efficient (2.6/4 L)

EASY CARE: Smooth trapway for added hygiene

Technical drawing







Product Specification: Wall-hung WC pan. E4345. Collection: BRIVE. DIMENSIONS: 52 x 36 cm. WEIGHT: 14.5 kg. MATERIAL: Ceramic. INSTALLATION TYPE: Wall-hung. VOLUME OF WATER: 2.6/4 L and 3/6 L. HEIGHT: Standard. RIM TYPE: Open (traditional). RIM: With rim. Semi-skirted bowl.