

# Iron Plains® Capsule

Vessel bathroom sink K-20213-LG

### **Features**

- Elongated oval basin.
- Overflow drain.

#### Material

- KOHLER® enameled cast iron.
- Lavender Grey interior and painted underside.

## Installation

- No faucet holes; requires wall-or counter-mount faucet.
- Vessel, drop-in, or under-mount.

## **Recommended Products/Accessories**

K-23726 Drain treatment K-23725 Cast iron cleaner



ADA CSA B651

Codes/Standards ASME A112.19.1/CSA B45.2 ADA ICC/ANSI A117.1 CSA B651

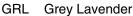
Lifetime Limited Warranty for KOHLER® Cast Iron Components

See website for detailed warranty information.

### Available Colors/Finishes

Color tiles intended for reference only.

Color Code Description

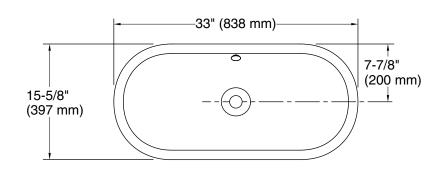


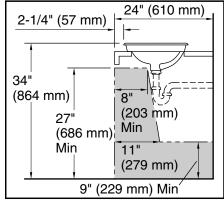




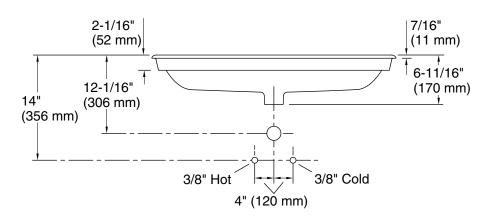
# Iron Plains® Capsule

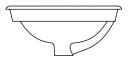
Vessel bathroom sink K-20213-LG





Recommended ADA Installation





### **Technical Information**

All product dimensions are nominal.

Installation: Drop-in, Under-mount, Vessel

Drain hole: 1-3/4" (44 mm)

Template: 1319049-7, required, included

#### **Notes**

Install this product according to the installation instructions.

NOTICE: Countertop manufacturer or cutter must use the cut-out template provided with the product, or a current one provided by Kohler Co. (call 1-800-4-KOHLER). Kohler Co. is not responsible for cutout errors when the incorrect cut-out template is used.

ADA, CSA B651 compliant when installed to the specific requirements of these regulations.

